Executive Committee Meeting



Monterey Marriott San Carlos II-III 350 Calle Principal Monterey, CA 93940

> Monday May 8, 2023 9:45 a.m.

President: Melody A. McDonald, San Bernardino Valley Water Conservation District Vice-President: David A. Drake, Rincon del Diablo Municipal Water District Fred R. Bockmiller, Jr., Mesa Water District Cathy Green, Orange County Water District, ACWA VP Chris Kapheim, Kings River Conservation District Randall J. Reed, Cucamonga Valley Water District J. Bruce Rupp, Humboldt Bay Municipal Water District

> Executive Committee Core Values Trust | Integrity | Listen | Good of the Whole

ACWA JPIA - 2100 Professional Drive, Roseville, CA 95661 - (800) 231-5742 - www.acwajpia.com



EXECUTIVE COMMITTEE MEETING

AGENDA

Monterey Marriott 350 Calle Principal Monterey, CA 93940 (831) 373-5700

<u> Monday – May 8, 2023 – 9:45 Ам</u>

WELCOME

CALL TO ORDER AND ANNOUNCEMENT OF QUORUM

PLEDGE OF ALLEGIANCE

EVACUATION PROCEDURES

<u>ANNOUNCEMENT RECORDING OF MEETING</u> This meeting may be recorded to assist in preparation of minutes. Recordings will only be kept 30 days following the meeting, as mandated by the California Brown Act.

PUBLIC COMMENT Members of the public will be allowed to address the Executive Committee on any agenda item prior to the Committee's decision on the item. They will also be allowed to comment on any issues that they wish which may or may not be on the agenda. If anyone present wishes to be heard, please let the Chairman know.

INTRODUCTIONS

ADDITIONS TO OR DELETIONS FROM THE AGENDA

<u>Presenter</u>			Page#
	I.	CONSENT AGENDA	
McDonald	*	A. Approve the minutes of March 23, 2023 meeting.	50
McDonald		B. Ratify the JPIA disbursements of:	
		 <u>Vendor Payments, Employee Benefits Claim Payments,</u> <u>Payroll, and summary of confidential claims payments for the</u> <u>Liability, Property, & Workers Compensation Programs</u>: March 16-31, 2023; April 1-15, 2023; and April 16-30, 2023. 	

<u>Presenter</u>			Page#	
McDonald		C. Approve an excused absence for any Executive Committee member.		
	II.	ADMINISTRATION		
McDonald		A. Report on meetings attended on behalf of the JPIA.		
Sells	*	B. Introduction of JPIA Director of Member Outreach.	57	
Sells	*	C. Review of upcoming Executive Committee Onboarding meeting on June 14-15, 2023.	60	
deBernardi	*	 Review and take action on AGRiP Recognition Application approval. 	61	
	III.	PROGRAMS		
Beatty	*	A. Cyber Program update and review of Cyber Risk Management options.		
	IV.	CALIFORNIA WATER INSURANCE FUND		
Sells	*	 A. Review of the California Water Insurance Fund (CWIF) meeting 10 to be held in Salt Lake City, Utah on May 25, 2023. 		
	V.	EMPLOYEE BENEFITS PROGRAM COMMITTEE		
Rupp	*	 A. Review and take action on recommendations of the Employee Benefits Program Committee meeting held on April 26, 2023. Actions items from this meeting include: Carrum Incentive Dental Plan Option Vision Plan Option Reserve Fund 		
	VI.	MEMBERSHIP		
		A. Review and take action on membership applications.		
Cruz	*	AgencyPayroll/ TIVsProgramOlivenhain Municipal\$8,289,798/Liability andWater District\$92,802,301Property	104	

<u>Presenter</u> Cruz	*	Rio Linda/Elverta Community Water District	\$747,839	Workers' Comp	<u>Page#</u> 106
	VII.	MISCELLANEOUS			
McDonald		A. Discuss future agenda iter	ns.		
Sells	*	B. CEO update.			108
McDonald	*	C. Review the availability of the Committee members for upcoming Executive Committee Onboarding meeting on June 14-15, 2023.			

ADJOURN

*Related items enclosed.

Americans with Disabilities Act – The JPIA conforms to the protections and prohibitions contained in Section 202 of the Americans with Disabilities Act of 1990 and the Federal Rules and Regulations adopted in implementation thereof. A request for disability-related modification or accommodation, in order to participate in a public meeting of the JPIA, shall be made to: Chimene Camacho, Executive Assistant to the CEO, ACWA JPIA, PO Box 619082, Roseville, CA 95661-9082; telephone (916) 786-5742. The JPIA's normal business hours are Monday – Friday, 7:30 a.m. to 4:30 p.m. (Government Code Section 54954.2, subdivision. (a)(1).)

Written materials relating to an item on this Agenda that are distributed to the JPIA's Executive Committee within 72 hours before it is to consider the item at its regularly scheduled meeting will be made available for public inspection at ACWA JPIA, 2100 Professional Drive, Roseville, CA 95661-3700; telephone (916) 786-5742. The JPIA's normal business hours are Monday – Friday, 7:30 a.m. to 4:30 p.m.

Unapproved Minutes



ACWA JPIA 2100 Professional Drive Roseville, CA 95661 (800) 231-5742

March 23, 2023



MEMBERS PRESENT

<u>Chair</u>: Melody A. McDonald, San Bernardino Valley Water Conservation District <u>Vice-Chair</u>: David Drake, Rincon del Diablo Municipal Water District Fred R. Bockmiller, Mesa Water District Cathy Green, ACWA VP, Orange County Water District Chris Kapheim, Kings River Conservation District Randall Reed, Cucamonga Valley Water District *(via Zoom)* J. Bruce Rupp, Humboldt Bay Municipal Water District

MEMBERS ABSENT

None.

STAFF PRESENT

Chief Executive Officer/Secretary: Walter "Andy" Sells Adrienne Beatty, Assistant Executive Officer Laura Baryak, Administrative Assistant II Chimene Camacho, Executive Assistant to the CEO (Recording Secretary) Sarah Crawford, Training Manager Debbie Cruz, Lead Member Services Representative David deBernardi. Director of Finance Robin Flint, Risk Control Manager Robert Greenfield, General Counsel Erik Kowalewski, System/Network Administrator Jennifer Nogosek, Liability/Property Claims Manager Olivia Sayad, Administrative Assistant II Sandra Smith, Employee Benefits Manager Dan Steele, Finance Manager Shelley Tippit, Claims Assistant Melody Tucker, Workers' Compensation Manager Tony Waterford, HR Manager Nidia Watkins, Member Services Representative Cece Wuchter, Sr. Lead Claims Adjuster

OTHERS IN ATTENDANCE

Tiffany Giammona, ACWA Senior Director of Operations and Member Engagement Scott Ratterman, Calaveras County Water District John Pang, Tahoe City Public Utilities District (via Zoom)

WELCOME

Chair McDonald welcomed everyone in attendance.

CALL TO ORDER AND ANNOUNCEMENT OF QUORUM

Chair McDonald called the meeting to order at 8:00 a.m. She announced there was a quorum.

PLEDGE OF ALLEGIANCE

Chair McDonald led the Pledge of Allegiance.

ANNOUNCEMENT RECORDING OF MEETING

Chair McDonald announced that the meeting would be recorded to assist in preparation of minutes. Recordings are kept 30 days following the meeting, as mandated by the California Brown Act.

PUBLIC COMMENT

Chair McDonald noted that, as the agenda stated, members of the public would be allowed to address the Executive Committee on any agenda item prior to the Committee's decision on that item. Comments on any issues on the agenda, or not on the agenda, were also welcomed. No comments were brought forward.

INTRODUCTIONS

Chair McDonald asked all in attendance to introduce themselves.

ADDITIONS TO OR DELETIONS FROM THE AGENDA

Chair McDonald asked for any additions to, or deletions from, the agenda. Mr. Sells requested that Agenda Item VI. Membership, Friant Water Authority be deleted from the agenda.

CONSENT AGENDA

Chair McDonald called for approval of the Consent Agenda:

<u>M/S/C (Bockmiller/Drake) (Bockmiller-Yes; Drake-Yes; Green-Yes;</u> <u>Kapheim-Yes; Reed-Yes; Rupp-Yes; McDonald-Yes)</u>: That the Executive Committee approve the minutes of the January 31, 2023 meeting; and ratify the JPIA disbursements of: Vendor Payments, Employee Benefits Claim Payments, Payroll, and summary of confidential claims payments for the Liability, Property, & Workers' Compensation Programs: January 16-31, 2023; February 1-15, 2023; February 16-28, 2023; and March 1-15, 2023.

ADMINISTRATION

<u>Report on Meetings Attended on Behalf of the JPIA</u> Committee members shared conferences they attended since their last meeting.

<u>Review and take action on New Position and Updated Salary Schedule</u> Mr. Waterford reported that due to an internal promotion the salary schedule has been updated to add a new Senior Benefits Administrator position, Grade 28.

<u>M/S/C (Green/Bockmiller) (Bockmiller-Yes; Drake-Yes; Green-Yes;</u> <u>Kapheim-Yes; Reed-Yes; Rupp-Yes; McDonald-Yes)</u>: That the Executive Committee approve new position of Senior Benefits Administrator and subsequent salary schedule update as of March 14, as presented.

Update on Executive Committee Election and Spring Conference

Mr. Sells and Ms. Baryak provided a report on the upcoming Spring Conference. Spring Conference will be held on Monday, May 8, 2023 at the Monterey Marriott in Monterey, California. The Preliminary Schedule was attached to the packet. An Executive Committee election will be held during the Board of Directors' meeting that will fill four Executive Committee member positions for their complete terms of four years each. A nominated candidate must submit a Statement of Qualification, a Nomination Resolution and three Concurring in Nomination Resolutions by Saturday, April 8, 2023.

Review the Executive Committee Election Process

Mr. Sells and Ms. Beatty presented potentially using the Live Tally key fobs and revising the Board of Directors (BOD) Manual Election rules for the upcoming Executive Committee election.

The current BOD Manual Election Rules states that "If candidates for office do not receive a majority of cast votes, a subsequent ballot is held with one more candidate's name than the number of vacancies to be filled; i.e. the **three** candidates who receive the most votes to run for **two vacancies**; or, the **two** candidates who receive the most votes to run for **one vacancy**."

The proposed change will state that "If candidates for office do not receive a majority of cast votes, a subsequent ballot is held with one more candidate's name than twice the number of candidates than the number of vacancies to be filled; i.e. the **three four** candidates who receive the most votes to run for **two vacancies**; or, the **two** candidates who receive the most votes to run for **one vacancy**. If upon the second vote, the candidates for office do not receive a majority of cast votes, a subsequent ballot is held with one less candidate than the prior ballot. This process will continue until there are candidates who receive a majority of cast votes for the number of vacancies to be filled.

Much discussion was held on utilizing the Live Tally key fob option vs. the traditional paper ballots that have been used over the years and the potential confusion that this

change may cause. The Committee also expressed their concern on revising the BOD Manual Election Rules on the day of the election. Ultimately, the Committee decided that the paper ballot and the original election rules should remain in place at this time.

PROGRAMS

Significant Claims Report

Ms. Nogosek reported on claims settlements that had been previously presented for authority. The following cases have been settled since this Committee's last meeting:

• Zuniga, et al vs Fallbrook Public Utilities District (7/24/2021) This claim involved a 4" concrete mortar lined and coated steel pipe that broke due to rust and sent water into four apartments. All claims for mitigation, repairs, temporary housing and personal property damage were resolved for a total of \$221,806.28.

• Barteau vs Tuolumne Utilities District (1/12/2022)

This claim involved the catastrophic failure of the District's 110,000-gallon steel water tank which sent approximately 110,000 gallons of water down the hill into the Barteau home and the yards and garages of several other residences. This is a mountain area with a great deal of snow. Snow, water, and debris hit the Barteau home with such force that the bedroom wall was pushed down and allowed the debris to flow throughout the entire home. In addition, two trucks were pushed into trees and a storage shed was pushed downhill approximately 15 feet. Barteau's claim was settled for a total of \$458,428.49.

• Penn vs Vallecitos Water District (2/14/2022)

This claim involved an 8" cement mortar lined and coated steel pipe which broke and caused water and mud to flow downhill into the claimant's home and garage. There were five adults living in the home and a large amount of personal property was damaged. Emergency services were completed, contents inventoried and put into storage. Two of the five adults required temporary housing due to the heavy damages to the bedrooms. These claims were resolved for a total of \$235,527.73.

Review and take action on RSF Refunds

Mr. Sells stated that at their January 31, 2023 meeting, the Executive Committee approved the change in Retrospective Premium Adjustments (RPA) calculation to five (5) years after the end of the policy year for the Liability, Property, and Workers' Compensation Programs. The resultant Rate Stabilization Fund (RSF) refunds table was attached to the packet. Due to the changes, there will not be check presentations to Member Boardss this year.

<u>M/S/C (Bockmiller/Kapheim) (Bockmiller-Yes; Drake-Yes; Green-Yes;</u> <u>Kapheim-Yes; Reed-Yes; Rupp-Yes; McDonald-Yes</u>): That the Executive Committee approve the 2023 RSF refunds, as presented.

FINANCE & AUDIT COMMITTEE

Finance & Audit Committee Chair Drake reported on the agenda items and recommendation of the Finance & Audit Committee from its meeting on March 22, 2023:

<u>M/S/C (Drake/Rupp) (Bockmiller-Yes; Drake-Yes; Green-Yes; Kapheim-Yes; Reed-Yes; Rupp-Yes; McDonald-Yes)</u>: That the Executive Committee accept the Finance & Audit Committee recommendation to approve the Annual Comprehensive Financial Report for year ended September 30, 2022.

<u>M/S/C (Drake/Rupp) (Bockmiller-Yes; Drake-Yes; Green-Yes; Kapheim-Yes; Reed-Yes; Rupp-Yes; McDonald-Yes)</u>: That the Executive Committee accept the Finance & Audit Committee recommendation to approve the Operating Budget for Fiscal Year 2023-24.

PROPERTY PROGRAM COMMITTEE

Property Program Committee Chair Kapheim reported on the agenda items from the Committee's meeting on March 22, 2023. There were no recommendations from this meeting.

MEMBERSHIP

Review and take action on Merced Subbasin Groundwater Sustainability Agency Ms. Cruz provided a background on the Merced Subbasin Groundwater Sustainability Agency (MSGSA) formed in 2017 and their application for admission into the JPIA Liability Program. Current MSGSA membership includes Amsterdam Water District, County of Mariposa, County of Merced, Le Grand-Athlone Water District, Lone Tree Mutual Water Company, Merquin County Water District, Plainsburg Irrigation District, Sandy Mush Mutual Water Company and Stevinson Water District. Le Grand-Athlone Water District is the only member of the JPIA for the Liability and Property Programs.

The Risk Management team conducted a liability risk assessment in accordance with the JPIA's Commitment to Excellence Program, JPIA best practices, occupational safety and health standards, and consensus with public agency loss control methods. MSGSA has not had previous liability coverage and therefore has no loss history reports. If accepted into the Liability Program, it is recommended that MSGSA complete the following within 90 days of joining: Board training for AB 1234 and Sexual Harassment Prevention.

<u>M/S/C (Drake/Green) (Bockmiller-Yes; Drake-Yes; Green-Yes; Kapheim-Yes; Reed-Yes; Rupp-Yes; McDonald-Yes)</u>: That the Executive Committee approve Merced Subbasin Groundwater Sustainability Agency's application for admission into the Liability Program.

 $\mathbf{n}\mathbf{\Delta}$

<u>Review and take action on Friant Water Authority</u> This agenda item was deleted.

MISCELLANEOUS

<u>Future agenda items</u> None.

CEO and Managers' Update

Mr. Sells reported on relevant current events at the JPIA. Due to time constraints, the managers' update was postponed until the next meeting.

Ms. Giammona of ACWA reported on current and scheduled events at ACWA.

<u>Availability for next meeting</u>: The Executive Committee is scheduled to meet next at Spring Conference in Monterey on May 8, 2023.

Appointment of Labor Negotiator

Mr. Greenfield stated that the JPIA will need to appoint a Labor Negotiator prior to convening for Closed Session Item B, Public Employee Performance Evaluation. Staff recommends appointing Mary Egan, CEO Facilitator, as Labor Negotiator.

<u>M/S/C (Drake/Green) (Bockmiller-Yes; Drake-Yes; Green-Yes; Kapheim-Yes; Reed-Yes; Rupp-Yes; McDonald-Yes)</u>: That the Executive Committee approve Mary Egan as Labor Negotiator.

CLOSED SESSION

Before proceeding into closed session, General Counsel announced the items to be discussed.

<u>M/S/C (Bockmiller/Reed) (Bockmiller-Yes; Drake-Yes; Green-Yes;</u> <u>Kapheim-Yes; Reed-Yes; Rupp-Yes; McDonald-Yes)</u>: That the Executive Committee adjourn to closed session.

At approximately 9:36 a.m., the Executive Committee, upon advice of General Counsel, adjourned to closed session to discuss:

- A. Conference with Legal Counsel (tort liability losses, public liability losses/claims, or workers' compensation liability claims) Pursuant to Government Code Sec. 54956.95.
 - 1. SF Florin v. Solano ID (DOL 2/13/2019)
 - 2. State Farm Insurance a/s/o Garcia v. Palo Verde ID (DOL 6/17/2021)
- B. Public Employee Performance Evaluation (Personnel) Pursuant to Government Code(s) Sec. 54957.6.

<u>M/S/C (Rupp/Green) (Bockmiller-Yes; Drake-Yes; Green-Yes; Kapheim-Yes; Reed-Yes; Rupp-Yes; McDonald-Yes)</u>: That the Executive Committee reconvene to open session.

The Committee returned to open session at approximately 10:52 a.m.

Closed session item A-1: No action was taken; direction given to staff. Closed session item A-2: No action was taken; direction given to staff. Closed session item B: No action was taken, direction given to Labor Negotiator.

The Executive Committee meeting adjourned at 10:55 a.m.

Attest:

Х

Melody McDonald Chair

Y	
$\boldsymbol{\Lambda}$	

Walter A. Sells Secretary

ACWA JPIA Introduction of JPIA Director of Member Outreach May 8, 2023

BACKGROUND

The Director of Member Outreach position was approved at the November 2022 Executive Committee meeting. This new position will oversee the areas that touch the membership most often, ensuring that there is coordination and consistent messaging, that the needs of members are met, and that all is done efficiently and effectively.

CURRENT SITUATION

JPIA is pleased to announce the selection of Kevin Phillips as the new Director of Member Outreach for JPIA. Kevin has more than 15 years of experience as an executive and has a well-rounded skill set, including first-rate communication and teambuilding abilities, improving processes, reducing safety risks, and maximizing efficiency. Kevin also previously served as the chairman of the Finance Committee for ACWA JPIA when he was with Paradise Irrigation District. Kevin's most recent position is with Town of Paradise where he was the Town Manager. Prior to that, Kevin served as Chief Financial Officer and District Manager at Paradise Irrigation District. Kevin is a Certified Public Accountant and holds a Bachelor of Science degree in Business Administration.

RECOMMENDATIONS

None, informational only.

PROFILE SUMMARY:

Results-oriented manager with over fifteen years progressively responsible experience in public administration managing responsibilities in local government. Demonstrated proficiency in coordinating programs and interfacing with professionals of all levels, coupled with a solid ability to assess services and support, including customer service programs and general information dissemination. Profound knowledge of the government policies pertaining to budgeting and accounting coupled with outstanding knowledge of municipal procedures. Highly skilled in planning, budget management, and personnel management

EXPERIENCE

Town of Paradise Town Manager

Aug. 2020 – Present

- Provided oversite to the Town's \$15 million budget, managed a staff of 81 employees, and worked with all Town Departments to ensure that operations and services comply with the policies and direction set by the Town Council.
- Reorganized the organizational chart to support the strategic and long-term recovery plan of the Town.
- Secured over \$400 million in State and Federal funds to support the rebuild of Paradise.
- Provided customer service by taking citizens' complaints and professionally acting on them as well as doing actual counter work when staffing shortages occurred
- Facilitated internal and external communication throughout all levels of the organization and conducted meetings with department heads and key management staff.
- Performed financial and managerial analyses for the Mayor and Town Council pertaining to Town operations and programs under consideration.
- Represented the Mayor, Town Council, and the Town at various meetings, functions, and events: served as a liaison to various civic or governmental organizations and committees, task forces, boards, and commissions.
- Served as the Town's spokesperson for all media and public speaking engagements
- Successfully assisted in filing and mediating a California Public Utilities Commission complaint to require all utilities to underground their facilities throughout the Town.

Paradise Irrigation District	
District Manager	Jan. 2019 – Aug 2020
Assistant District Manager	Jul. 2018 – Jan 2019
Interim Manager	Apr.2017 – Jul 2018

- Supervised the fiscal services of the District including accounting, collections, budgeting, purchasing, and financial reporting and auditing.
- Negotiated labor contact with IBEW and Teamsters
- Managed the development of a strategic business plan update to support the direction and values of the Board of Directors.
- Worked with multiple state agencies including; Water Resources Control Board, Division of Safety of Dams, and Department of Water Resources
- Created a recovery plan to fix the water system after the destruction from the Camp Fire

58

• Coordinated disaster recovery services with multiple agencies, including Cal/OES and FEMA

- Worked with the State Assembly, Senate, and Govern's office to secured backfill funding for the loss of revenue associated with the Camp Fire.
- Communicated to the public, media, and the Board of Directors the status of the recovery of the water system.
- Worked with State and local partners to issue guidance on water contamination.
- Worked with other water agencies to bring in mutual aid support to repair the water system
- Managed the District's EOC operations while coordinating with other agencies' EOC operations.

Paradise Irrigation District

Chief Financial Officer

Mar. 2007 – Apr 2017

- Responsible for all accounting functions; annual budget, annual audit (CAFR), GAAP principles
- Reported to elected Board of Directors on all District financial issues.
- Issued debt financing for over 10 million for capital improvements; Established A+ Bond-rating with S & P
- Created policies and procedures for accounting, budgeting, and purchasing. Established internal controls
- Supervised ten staff members; including performance reviews and hiring.
- Issued and implemented Request for Proposals for banking, investment services, retirement plan administrator, printing and mailing, enterprise resource planning software, and auditing services.
- Worked with Transmission and Distribution Department to implement a full Automated Meter Reading System; online access to all customers to monitor water usage.
- Migrated all financial and human resource functions from Springbrook Software to Tyler Technologies
- Assisted in negotiating multi-year labor agreements with the IBEW represented employees and the management group.
- Created plans and forecasts for new rate structures to meet the operational and capital needs of the District.
- Created external audit and banking relationships
- Utility Billing, Purchasing, Accounts Payable, Payroll, Special
- Month-end & Annual Financial Process and Reporting; Investments, Treasury & Banking
- Policies & Procedures compliance; Prepared monthly, quarterly, and annual financial reports to the Board of Directors.

EDUCATION California Polytechnic State University, San Luis Obispo Bachelor of Science, Business Administration, Concentration in Accounting and Concentration in Finance Graduated Cum Laude

TECHNICAL Proficient in Microsoft Excel, Word, Access, PowerPoint, Tyler Technologies.

PROFESSIONAL

AFFILIATIONS Certified Public Accountant # 84827 Board Member: Durham Irrigation District Member of the California League of Cities CA Water Distribution Operator 2 #52047

<u>ACWA JPIA</u> <u>Executive Committee Onboarding Meeting</u> <u>to be held on June 14-15, 2023</u> <u>May 8, 2023</u>

BACKGROUND

The Executive Committee members and JPIA management hold an Onboarding Meeting every odd year to onboard new Executive Committee members after the election.

CURRENT SITUATION

This year, the Executive Committee Onboarding Meeting will be held on June 14-15, 2023 at the JPIA offices in Roseville, California. Topics to be discussed include:

- Review of the Executive Committee manual
- Executive Committee Core Values
- Finance 101
- Department introductions and summary

RECOMMENDATIONS

None, informational only.

ACWA JPIA AGRiP Recognition Application Approval May 8, 2023

BACKGROUND

The Association of Government Risk Pools (AGRIP) is an international association of government risk pools. AGRIP serves the industry by connecting pooling organizations, providing education, and sharing best practices. Under a program called the Advisory Standards Recognition, AGRIP conducts a comprehensive review and evaluation of internal operational procedures. Pools that meet the Advisory Standards are granted recognition for three years, assuring its governing body and its members that the pool is operating as effectively as they expect.

CURRENT SITUATION

The most recent JPIA recognition by AGRIP covered from 2019 through 2022. The JPIA is in the process of renewing its recognition with AGRIP. The application process requires the JPIA's Executive Committee to approve of the application and have it signed by the Board President before submitting to AGRIP for review.

RECOMMENDATION

That the Executive Committee approve the AGRIP Advisory Standards Recognition Application.





My Dashboard Sign Out

Application Verification

Standard I: Governance

I-A.1. Pool maintains signed formation documents, such as articles of incorporation, a joint powers agreement, or interlocal agreement	Yes
a. Please enter the name and date of last review for each of the formation documents	5/2019
b. Explain review cycle, including frequency and how the process is documented within the pool	Every new member signs a joint powers agreement. These agreements are kept on file by ACWA JPIA.
c. Explain revision process, including revisions to legal and membership relationship updates and approval process by membership	New members are approved by governing board. Any legal revisions are brought to Board to approve.
d. Explain communication process to pool members, including frequency and what is communicated	New members are approved by governing board - such actions are kept in the minutes which are made public for review.

Reviewer Communication

There are no comments or questions posted for this section yet.

I-A.2. Pool has determined whether additional governing documentation, such as bylaws or governance policies, is necessary or desirable and adopted such policies if necessary	Yes
Date of last review	3/23/2018
a. Explain review cycle, including frequency and how the process is documented within the pool	Legal counsel reviews the bylaws and suggests changes when necessary.
b. Explain revision process, including revisions to legal and membership relationship updates and approval process by membership	Revisions must be approved by the Board.
c. Explain communication process to pool members, including frequency and what is	Board approval is noted in the minutes. Note - such action is for

communicated changes only.

Reviewer Communication

There are no comments or questions posted for this section yet.

I-A.3. Member agreements other than formation or governance documents, if required, are Signed by both parties and copies are maintained by the pool

Date of last review 3/3/2023



https://submissions.mirasmart.com/AGRiP/myApplication/2022/printFriendly/

communicated posted minutes on ACWA JPIA website.

a. Explain review cycle, including frequency and how the process is documented within the pool	The document is reviewed with each new member.
b. Explain revision process, including revisions to legal and membership relationship updates and approval process by membership	New member are approved by the Executive Committee and ratified by the Board later.
c. Explain communication process to pool members, including frequency and what is	Actions by the Executive Committee and Board are noted in

Reviewer Communication

There are no comments or questions posted for this section yet.

I-A.4. Pool foundational and/or governing documents specifically address the following:	
a. Membership eligibility	Pool has required board policy
Cite policy (or section of policy) fulfilling standard:	JPIA agreement article 1 - "Allied Entities" and "Member definitions"
b. Membership obligation	Pool has required board policy
Cite policy (or section of policy) fulfilling standard:	JPIA agreement article 20
c. Membership termination	Pool has required board policy
Cite policy (or section of policy) fulfilling standard:	JPIA agreement article 22
d. Membership voting rights	Pool has required board policy
Cite policy (or section of policy) fulfilling standard:	JPIA agreement article 13
e. Selection procedures and qualifications for the pool's governing body	Pool has required board policy
Cite policy (or section of policy) fulfilling standard:	JPIA agreement article 7
f. Powers and duties of the pool's governing body and any committees	Pool has required board policy
Cite policy (or section of policy) fulfilling standard:	JPIA agreement article 8
g. Indemnification for liability of members of the governing body, officers, committee members and pool staff	Pool has required board policy
Cite policy (or section of policy) fulfilling standard:	JPIA agreement article 2
h. Requirements for annual actuarial reviews	Pool has required board policy
Cite policy (or section of policy) fulfilling standard:	Resolution (2014-1) of Executive Committee

i. Requirements for annual financial audits Pool has required board policy

Cite policy (or section of policy) fulfilling standard: JPIA agreement article 17

j. How pool financial information will be shared with pool members Pool has required board policy

Cite policy (or section of policy) fulfilling standard: JPIA agreement article 9

k. Dissolution of the pool Pool has required board policy

Cite policy (or section of policy) fulfilling standard: JPIA agreement articles 23 and 24

I. Distribution of pool assets and liabilities upon dissolution Pool has required board policy

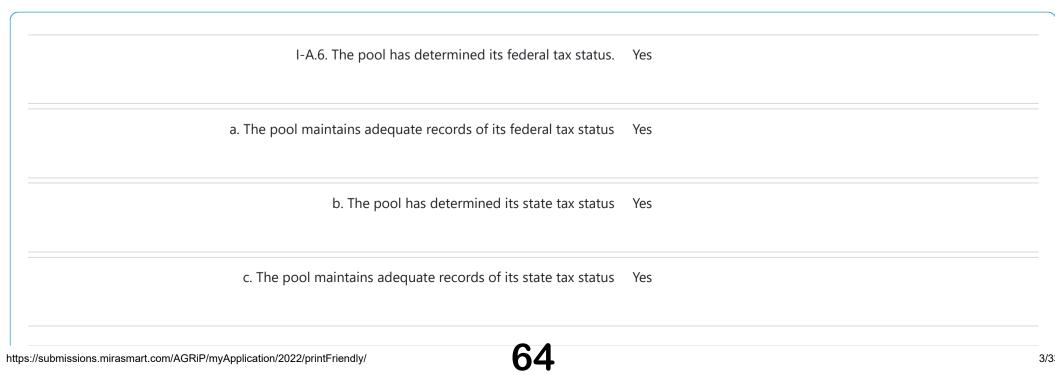
63

Cite policy (or section of policy) fulfilling standard: JPIA agreement article 22



/14/23, 9:05 AM	https://submissions.mirasmart.com/AGRiP/myApplication/2022/printFriendly/		
m. How dividends	or other distribution of pool assets upon circumstances other than dissolution are determined and allocated among members	Pool has required board policy	
	Cite policy (or section of policy) fulfilling standard:	JPIA agreement article 20e	
n. If assessments are autho	rized, circumstances for determining the assessment and allocating it among members are defined	Pool has required board policy	
	Cite policy (or section of policy) fulfilling standard:	JPIA agreement article 22	
	o. Whether members are jointly and severally liable within the pool	Pool has required board policy	
	Cite policy (or section of policy) fulfilling standard:	JPIA agreement article 22	
p. Provisions under which	a member can leave the pool, and associated notice provisions the member must give the pool	Pool has required board policy	
	Cite policy (or section of policy) fulfilling standard:	JPIA agreement article 22	
q. Whether a member re	emains responsible for any portion of its losses, or is eligible for any distribution of pool assets, upon departure from the pool	Pool has required board policy	
	Cite policy (or section of policy) fulfilling standard:	JPIA agreement article 22	
<i>Reviewer Communication</i> There are no comments or q	uestions posted for this section yet.		
I-A.5. The pool has detern	nined its legal status, for example, as a public, private, or non-profit entity	Yes	
	a. The pool maintains adequate records of its legal status	Yes	
b. The pool has de	termined whether it is deemed a regulated insurer under state laws	Yes	
c. The	pool maintains adequate records of its status as a regulated insurer	Yes	

There are no comments or questions posted for this section yet.



d. The pool complies with all applicable state and federal requirements as determined by its Yes

status

e. If applicable, the pool files timely tax returns Not Applicable

Explain why the Standard is not applicable to the pool: Pool is tax exempt and does not require a tax return.

Reviewer Communication

There are no comments or questions posted for this section yet.

I-B.1. The governing body is regularly trained on fiduciary obligations.	The pool meets the Standard
Explain how Standard is met. This Standard may be met via board policy, statute, procedure or practice:	By Ca law board members are required to take ethics training once every two years. This training covers fiduciary obligations.

Reviewer Communication

There are no comments or questions posted for this section yet.

I-B.2. The governing body reviews and discusses overall pool financial solvency and financial performance at least annually based upon benchmarks and comparisons established by the governing body.	The pool meets the Standard
Explain how Standard is met. This Standard may be met via board policy, statute, procedure or practice:	Spring board meeting each year - see minutes of past meetings (Note audit report goes thru Finance Committee then Executive Committee and finally board for approval.)
The governing body reviews and discusses projections and allocations for losses at least annually	r, including:
a. Allocations for loss development, including incurred but not reported losses	Yes
b. Allocations for allocated and unallocated loss adjustment expenses	Yes
c. Projections and allocations for contingency margins	Yes

Reviewer Communication

There are no comments or questions posted for this section yet.

I-B.3. The pool obtains competent legal advice regarding its own governance and operational The pool meets the Standard issues.

Explain how Standard is met. This Standard may be met via board policy, statute, procedure or practice: Pool has legal counsel on staff to advise on governance and practice: operational issues.

a. Coverage counsel, general legal counsel, and defense counsel are segregated functions; or The pool meets the Standard the pool Board has documented its approval to place more than one function with the same legal advisor

Explain how Standard is met. This Standard may be met via board policy, statute, procedure or practice: JPIA employs internal counsel for general mattes and utilizing outside counsel for defense.

	n/AGRiP/myApplication/2022/printFriendly/
b. The pool requires counsel in any role not directly employed by the pool to have profe liability ins	
Explain how Standard is met. This Standard may be met via board policy, statute, proce	dure or JPIA requires professional liability insurance for outside counsel. ractice:
c. Outsourced legal advice roles are documented in written contracts that are complia the contract provisions outlined in <u>Standard III-A. of Service Provider Co</u>	
Explain how Standard is met. This Standard may be met via board policy, statute, proce	dure or Only outside counsel utilized is for claims defense. The JPIA does not have written contracts for such services but utilizes an attorney assignment letter outlining budget, scope, and accountability on a claim by claim basis.
Reviewer Communication	
Reviewer Communication There are no comments or questions posted for this section yet. I-B.4. The governing body requires an annual actuarial study to determine reserve add	equacy, Pool has required board policy
There are no comments or questions posted for this section yet. I-B.4. The governing body requires an annual actuarial study to determine reserve ade signed by a Fellow of the Casualty Actuarial Society or a Member of the American Acad Actuaries who is independent of the pool. (For pools employing an in-house actuary a b	emy of iennial
There are no comments or questions posted for this section yet. I-B.4. The governing body requires an annual actuarial study to determine reserve ade signed by a Fellow of the Casualty Actuarial Society or a Member of the American Acad	emy of iennial otable.) Indard: The JPIA obtains annually an independent actuary report to determine claims labilities. Such information is necessary for the
There are no comments or questions posted for this section yet. I-B.4. The governing body requires an annual actuarial study to determine reserve ade signed by a Fellow of the Casualty Actuarial Society or a Member of the American Acad Actuaries who is independent of the pool. (For pools employing an in-house actuary a b peer review of reserve adequacy by an actuary independent of the pool is acce	emy of iennial otable.) Indard: The JPIA obtains annually an independent actuary report to determine claims labilities. Such information is necessary for the financial statements and the related audit.

There are no comments or questions posted for this section yet.

I-B.5. The governing body annually reviews the pool's net position policy. Yes

Pool net position policy includes at minimum:

a. Methodology used for determining net position adequacy Pool has required board policy

Cite policy (or section of policy) fulfilling standard:

Net position is measured up against Catastrophic Fund goals that are set along 99% confidence level. Such funds are shown as designated on the audited financials.

b. A defined target net position amount and/or range Pool has required board policy

Cite policy (or section of policy) fulfilling standard: (See above)

c. How net position levels will be communicated to pool members Pool has required board policy

> Cite policy (or section of policy) fulfilling standard: The audit report is approved annually by the Board.

d. The method of calculating return of net position to members, including whether allocations Pool has required board policy are made based upon coverage year or all years of pool operation

Cite policy (or section of policy) fulfilling standard:

This is described in the nots to the financial statements of the audit report. https://www.acwajpia.com/wp-



content/uploads/00.ACFR_Final-April-12-2022.pdf

D ·	~	• • •
Reviewer	[NCATION
REVIEWEI		,,,,,,,,,,,,,,,
	Commun	<i>i</i> catton

There are no comments or questions posted for this section yet.

I-B.6. The pool annually reviews its net position level in relation to the target net position and considers the net position when making annual funding decisions.	The pool meets the Standard
Explain how Standard is met. This Standard may be met via board policy, statute, procedure or practice:	(See above comments)
Reviewer Communication	
There are no comments or questions posted for this section yet.	
I-B.7. The governing body reviews its written assessment policy at least every five years.	Yes
Pool assessment policy includes at minimum:	
a. The circumstances that may trigger an assessment	Pool has required board policy
Cite policy (or section of policy) fulfilling standard:	See note 5 of the audit report. https://www.acwajpia.com/wp- content/uploads/00.ACFR_Final-April-12-2022.pdf
b. Methodology used for determining overall assessment	Pool has required board policy
Cite policy (or section of policy) fulfilling standard:	See above
c. Methodology for allocating assessments among pool members, including whether assessments are made based upon coverage year or years of pool operation	Pool has required board policy
Cite policy (or section of policy) fulfilling standard:	See above
d. Whether and how members that leave the pool are responsible for their assessments	Pool has required board policy
Cite policy (or section of policy) fulfilling standard:	See above
e. How and when assessment parameters and the need for assessment will be communicated to the governing body and pool members	Pool has required board policy
Cite policy (or section of policy) fulfilling standard:	See above
f. How and when the assessment will be communicated to pool members	Pool has required board policy

Cite policy (or section of policy) fulfilling standard: Retro process is done annually with a statement sent ot each member of their financial position.

Reviewer Communication

There are no comments or questions posted for this section yet.

I-B.8. The governing body annually reviews the pool's investment policies, practices, and Yes

performance.

Pool investment policy includes at minimum:	
a. Goals and intended use of investment income	Pool has required board policy
Cite policy (or section of policy) fulfilling standard:	Investment income is budgeted to offset cost when pricing the programs. These budgets are recommended for approval by the program committees and approved by the Executive Committee Minutes and packets for these meetings can be found on our website (See also scope of investment policy.)
b. Allowed allocation of invested assets, including regulatory constraints	Pool has required board policy
Cite policy (or section of policy) fulfilling standard:	See Limitations/Diversification section of investment policy
c. Portfolio diversification, liquidity, and duration expectations	Pool has required board policy
Cite policy (or section of policy) fulfilling standard:	See Limitations/Diversification section of investment policy
d. Explicit delegation of authority regarding investment decisions	Pool has required board policy
Cite policy (or section of policy) fulfilling standard:	See Delegation of Authority section of investment policy
e. Provisions for controls regarding invested assets, including those that address separation of duties, safekeeping and custodial procedures	Pool has required board policy
Cite policy (or section of policy) fulfilling standard:	See internal controls section of investment policy
f. How and when the governing body will be made aware of investment allocations, results, and related activities	Pool has required board policy
Cite policy (or section of policy) fulfilling standard:	See Review of Investment Portfolio section of investment policy.
g. How and when the governing body will interact directly with investment managers, advisors, and/or consultants	Pool has required board policy
Cite policy (or section of policy) fulfilling standard:	See reporting and review section of investment policy

There are no comments or questions posted for this section yet.

I-B.9. The pool annually prepares financial statements in accordance with generally accepted Yes accounting principles as applied to pools or as required by state law.

a. The governing body receives and reviews annual financial statements Yes

Reviewer Communication

There are no comments or questions posted for this section yet.

I-B.10. An annual audit of the pool's financial records is conducted by a qualified independent Yes certified public accountant or state audit agency and includes a signed opinion regarding the financial statements.

a. The audit firm directly reports its findings to the governing body, whether reporting to the Yes entire body or a designated committee



b. If the audit firm reports directly to a designated committee, the entire governing board still receives and reviews the audit report	Yes
c. The audit includes a report on internal controls	Yes
d. The audit includes a report on the status of the previous year's recommended audit actions, along with any activity by the pool in follow-up	Yes
e. The pool responds to any reportable conditions in the audit report within a reasonable period of time	Not Applicable
Explain why the Standard is not applicable to the pool:	No reportable conditions have been noted.
<i>Reviewer Communication</i> There are no comments or questions posted for this section yet.	
I-B.11. The governing body has determined when and how annual financial reports are distributed to pool members.	Yes
<i>Reviewer Communication</i> There are no comments or questions posted for this section yet.	
-B.12. Pool physical asset inventory and control policy includes at minimum:	
a. Periodic inventory of physical assets	Pool has required board policy
Cite policy (or section of policy) fulfilling standard:	The pool has adopted a physical asset inventory and control policy that at minimum includes periodic inventory of assets, recording of assets in the pool's financial records, an da process to report asset changes to the responsible party.
b. Recording of assets in the pool's financial records	Pool has required board policy
Cite policy (or section of policy) fulfilling standard:	See notes to audited financial statements
c. A process to report asset changes to the responsible party	Pool has required board policy
Cite policy (or section of policy) fulfilling standard:	Changes are reported to finance department.

Cite policy (or section of policy) fulfilling standard: Changes are reported to finance department.

Reviewer Communication

There are no comments or questions posted for this section yet.

I-C.1. New Directors receive an orientation to the pool's governance structure, operations, legal The pool meets the Standard and fiduciary responsibilities, budget, actuarial review, financial and investment policies.

Explain how Standard is met. This Standard may be met via board policy, statute, procedure or

edure or We have an onboarding process all new employees go thru practice: where they are scheduled to meet with management team members one on one and learn about the Pool.



There are no comments or questions posted for this section yet.

I-C.2.	The	aovernina	body	approves	minutes	of its	meetings.	Yes
		90.0		0.000.000		0		

a. The governing body has made a determination about minutes being distributed or otherwise Yes made available to members

Reviewer Communication

There are no comments or questions posted for this section yet.

I-C.3. The governing body adopts and maintains a long-range or strategic plan.	Yes
Date last adopted:	6/15/2022
a. The long-range or strategic plan includes a strategy for maintaining adequate net position to respond to unanticipated events causing significant financial impact to the pool	The pool meets the Standard
Explain how Standard is met. This Standard may be met via board policy, statute, procedure or practice:	Yes, a goal using actuary confidence levels has been set.

Reviewer Communication

There are no comments or questions posted for this section yet.

I-C.4. The governing body has methods to review both the strategic plan and operational work Yes plans over time and to assess overall performance against the plans.

Date last reviewed: 6/15/2022

Reviewer Communication

There are no comments or questions posted for this section yet.

connects to its net position and/or assessment policies.

Explain how Standard is met. This Standard may be met via board policy, statute, procedure or practice: policy.

Reviewer Communication

There are no comments or questions posted for this section yet.

I-C.6. The governing body has adopted a records management and retention policy. Pool has required board policy

Cite policy (or section of policy) fulfilling standard: Records retention policy /printFriendly/ 70

https://submissions.mirasmart.com/AGRiP/myApplication/2022/printFriendly/

The adopted records management and retention policy outlines the treatment of all records, rega	ardless of form, including at a minimum:
a. When records may be destroyed	Pool has required board policy
Cite policy (or section of policy) fulfilling standard:	Records retention policy
b. Records that must be kept permanently	Pool has required board policy
Cite policy (or section of policy) fulfilling standard:	Records retention policy
c. Records archiving practices	Pool has required board policy
Cite policy (or section of policy) fulfilling standard:	Records retention policy
d. Whether and how the pool complies with any state required records retention and storage requirements	Pool has required board policy
Cite policy (or section of policy) fulfilling standard:	Records retention policy
e. Documented process to prevent modification and deletion of permanent electronic files	Pool has required board policy
Cite policy (or section of policy) fulfilling standard:	Records retention policy
f. Separation of confidential records from public records	Pool has required board policy
Cite policy (or section of policy) fulfilling standard:	Records retention policy
g. Documented process for responding to public records requests	Pool has required board policy
Cite policy (or section of policy) fulfilling standard:	Records retention policy

There are no comments or questions posted for this section yet.

I-C.7. The governing body has determined under what circumstances to make copies of current Yes and former binders, correspondence, policies, endorsements and certificates of excess and/or reinsurance available to members for review.

Reviewer Communication

There are no comments or questions posted for this section yet.

I-C.8. The governing body makes periodic evaluations of the quality, stability and financial Yes solvency of all past and present reinsurance, excess, and insurance providers.

Reviewer Communication

There are no comments or questions posted for this section yet.

I-C.9. The governing body adopts an annual operating (non-loss expense) budget. Yes

a. The governing body at least annually receives a budget comparison that includes meaningful metrics to monitor actual-to-budgeted performance	Yes
Reviewer Communication	
There are no comments or questions posted for this section yet.	
I-C.10. The pool insures or self-insures its administrative and operational risks, including:	
a. Errors and omissions	Yes
b. Directors and officers	Yes
c. General liability	Yes
d. Auto liability	Yes
e. Workers' compensation	Yes
f. Property	Yes
g. Employee fidelity	Yes
h. Fiduciary liability	Yes
<i>Reviewer Communication</i> There are no comments or questions posted for this section yet.	
I-C.11. The pool has a Code of Conduct applicable to the pool governing body and staff (whether directly employed by the pool or under contract) that is generally consistent with the AGRiP Model Code of Conduct.	Yes

Date Code of Conduct was adopted: 4/12/2019

72

Reviewer Communication

There are no comments or questions posted for this section yet.

Standard II: Staffing

II-A.1 The pool's authority to directly employ staff is expressly granted and documented Pool has required board policy accordingly.

Cite policy (or section of policy) fulfilling standard: Executive Committee hires CEO who hires employees - section 8 of Bylaws

, 9:05 AM https://submissions.mirasmart.com/AGRiP/myApplication/2022/printFriendly/		
a. Authority to set terms of employment is document	ed Pool has required board policy	
Cite policy (or section of policy) fulfilling standa	d: Executive Committee hires CEO who hires employees - section 8 of Bylaws	
b. Authority to set compensation (including bonuses) is document	ed Pool has required board policy	
Cite policy (or section of policy) fulfilling standar	d: Annual pay scales by position is approved annually by Executive Committee	
c. Authority to set employee benefits (including leave) is document	ed Pool has required board policy	
Cite policy (or section of policy) fulfilling standar	d: See Employee Handbook and Budget approved by Executive Commitee	
d. The scope of authority delegated to staff is clearly define	ed The pool meets the Standard	
Explain how Standard is met. This Standard may be met via board policy, statute, procedure praction		
II-A.2 Written policies are in place addressing and/or defining:		
II-A.2 Written policies are in place addressing and/or defining:		
a. Staff performance and management review	vs Pool has required board policy	
Cite policy (or section of policy) fulfilling standar	d: Employee Handbook	
b. F	TE Pool has required board policy	
Cite policy (or section of policy) fulfilling standar	d: Employee Handbook	
c. Expected work hou	rs Pool has required board policy	
Cite policy (or section of policy) fulfilling standar	d: Employee Handbook	
d. Expense reimbursemer	ts Pool has required board policy	
Cite policy (or section of policy) fulfilling standar	d: Employee Handbook	
e. The acceptance of gifts, perks or other benefits from outside entiti	es Pool has required board policy	

f. Conflicts of interest for key staff members Pool has required board policy

Cite policy (or section of policy) fulfilling standard: Employee Handbook

g. Antidiscrimination Pool has required board policy

Cite policy (or section of policy) fulfilling standard: Employee Handbook

73

Reviewer Communication

There are no comments or questions posted for this section yet.

II-A.3 Employment and personnel policies are:

a. Reviewed regularly based on a documented process Yes

b. Communicated to staff at least annually Yes

c. Communicated to the Board at least annually Yes

Reviewer Communication

There are no comments or questions posted for this section yet.

Standard III: Service Provider Contracts

III-A. The pool has a written policy that all contracts for services between the pool and a service provider include the following contract provisions:

1. Agreement Term	Pool has required board policy
Cite policy (or section of policy) fulfilling standard:	Agreements are reviewed by internal legal counsel
2. Scope of services provided	Pool has required board policy
Cite policy (or section of policy) fulfilling standard:	Agreements are reviewed by internal legal counsel
3. Form and timing of periodic reporting by the service provider to the pool	Pool has required board policy
Cite policy (or section of policy) fulfilling standard:	Agreements are reviewed by internal legal counsel
4. Performance measures and corresponding reporting methods	Pool has required board policy
Cite policy (or section of policy) fulfilling standard:	Agreements are reviewed by internal legal counsel
5. Compensation details	Pool has required board policy
Cite policy (or section of policy) fulfilling standard:	Agreements are reviewed by internal legal counsel
6. Ownership and confidentiality of pool information	Pool has required board policy
Cite policy (or section of policy) fulfilling standard:	Agreements are reviewed by internal legal counsel
7. Business continuity obligations of the service provider	Pool has required board policy
Cite policy (or section of policy) fulfilling standard:	Agreements are reviewed by internal legal counsel
8. Records retention standards and accountabilities	Pool has required board policy

Cite policy (or section of policy) fulfilling standard: Agreements are reviewed by internal legal counsel

9. Compliance with applicable state and federal regulations Pool has required board policy

Cite policy (or section of policy) fulfilling standard: Agreements are reviewed by internal legal counsel

10. Indemnification of the parties and insurance requirements Pool has required board policy

74

Cite policy (or section of policy) fulfilling standard: Agreements are reviewed by internal legal counsel

11. Assignability of the contracted relationship Pool has required board policy

Cite policy (or section of policy) fulfilling standard: Agreements are reviewed by internal legal counsel

https://submissions.mirasmart.com/AGRiP/myApplication/2022/printFriendly/

I/14/23, 9:05 AM	9:05 AM https://submissions.mirasmart.com/AGRiP/myApplication/2022/printFriendly/		
	12. Cancellation and termination of the agreement	Pool has required board policy	
	Cite policy (or section of policy) fulfilling standard:	Agreements are reviewed by internal legal counsel	
	13. Breach definition and remedies	Pool has required board policy	
	Cite policy (or section of policy) fulfilling standard:	Agreements are reviewed by internal legal counsel	
	14. Legal venue to resolve disputes	Pool has required board policy	
	Cite policy (or section of policy) fulfilling standard:	Agreements are reviewed by internal legal counsel	
	15. Choice of law	Pool has required board policy	
	Cite policy (or section of policy) fulfilling standard:	Agreements are reviewed by internal legal counsel	
Reviewer Communic	cation		
There are no commen	ts or questions posted for this section yet.		
III-B. The pool	has a defined dollar amount for service contracts above which it utilizes a	Pool does not have required policy	
	tive selection process for the procurement of services; or has documented	roor does not have required poincy	
	a competitive selection process is not being used for a service above the		
	documented dollar amount.		
	Explain why the pool does not have the required policy:	The JPIA does not have a set dollar amount to put services out for request for proposal. Large contracts such as the broker,	

Reviewer Communication

There are no comments or questions posted for this section yet.

andard: CEO has authority up to \$25,000 for unbudgeted items.
service Pool has required board policy

2. Authority to enter into contracts on behalf of the pool is clearly defined Pool has required board policy

75

Cite policy (or section of policy) fulfilling standard: CEO is given authority by the Executive Committee to enter into contracts within budget.

investment advisor, auditor and excess insurance carrier are all

approved by the Executive Committee.

Reviewer Communication

There are no comments or questions posted for this section yet.

	yApplication/2022/print=riendly/
III-D. The pool has a defined process for legal review of all service contracts entered into on behalf of the pool. Such process may include variable parameters for legal review based upon type of service and/or dollar amount of contracts.	The pool meets the Standard
Explain how Standard is met. This Standard may be met via board policy, statute, procedure or practice:	All contracts are reviewed by internal legal counsel.
Reviewer Communication	
There are no comments or questions posted for this section yet.	
III-E. The pool Board receives annual documentation of service contracts the pool is engaged in, including contract compensation parameters and especially noting any contract terms with any service provider that involve the pool paying and/or receiving commission-based fees, percentage of savings, or similar compensation structures.	Yes
Reviewer Communication There are no comments or questions posted for this section yet.	
III-F. If the pool uses agents/brokers to place member business, the Board receives full disclosure about compensation to such agents/brokers on a regular basis.	Yes
Reviewer Communication There are no comments or questions posted for this section yet.	

There are no comments or questions posted for this section yet.

Standard IV: Member Services

IV-A. The pool has documented strategies addressing:

1. Member retention goals and methods Yes

2. Prioritization of in-person visits to members Yes

3. Growth goals and methods, including marketing initiatives to potential pool members Yes

4. Orientation of new pool members Yes

There are no comments or questions posted for this section yet.

IV-B.1. The pool has determined the appropriate frequency, format and content for Yes communicating important pool information to its members in order to facilitate its members' understanding about the pool's values, operations and efficacy.

Reviewer Communication

There are no comments or questions posted for this section yet.

 IV-B.2. The pool communicates the following information to its members

 a. The pool's overall strategic vision or plan

 Yes

 b. The pool's value proposition in the market

 Yes

 c. Net position of the pool in the current year and over time

 Yes

 d. Basic information about pool coverages, limits, member deductible options, etc.

 Yes

 e. Loss trends such as major types of losses (measured by frequency and/or severity) or new risk areas

 f. Membership data on the whole, for example the total number of members, total pool exposures, etc.

 g. Services offered by the pool including training courses, onsite risk management reviews or evaluations, wellness programs, grants, phone consultation services, etc.; and the number of such services provided to members
 Yes

 h. Decisions and important actions of the pool's governing body that could impact members
 Yes

Reviewer Com	munication
---------------------	------------

There are no comments or questions posted for this section yet.

IV-C.1. The pool has considered whether and how to measure member satisfaction with its:

a. Coverages Yes

b. Claims functions Yes

c. Enrollment meetings	
d. Underwriting practices	Yes
e. Risk management services	Yes
f. Communication methods with members	Yes
g. Any other pool-determined important measure of effective member services and/or member relationships	Yes
<i>Reviewer Communication</i> There are no comments or questions posted for this section yet.	
IV-C.2. The pool's governing body is regularly apprised of key findings from member satisfaction evaluations.	Yes
<i>Reviewer Communication</i> There are no comments or questions posted for this section yet.	
IV-D.1. The pool has considered how it will meet member relationship goals and objectives relative to roles within its member agencies, for instance elected officials, administrators, agents or brokers, and other key people.	Yes
<i>Reviewer Communication</i> There are no comments or questions posted for this section yet.	

IV-D.2. The pool has a system, tool and/or workflow in place to measure the pool's Yes performance toward building and maintaining member relationships.

Reviewer Communication

There are no comments or questions posted for this section yet.

IV-E. The pool communicates with representatives about their individual roles and responsibilities to build or maintain a positive relationship with pool members including:

78

1. Board Members Yes

2. Staff Yes

3. Contracted employees	Not Applicable
Explain why the Standard is not applicable to the pool:	Pool does not have contracted employees
4. Third party administrators working for the pool	Not Applicable
Explain why the Standard is not applicable to the pool:	Pool does not have TPA.
Reviewer Communication	
here are no comments or questions posted for this section yet.	

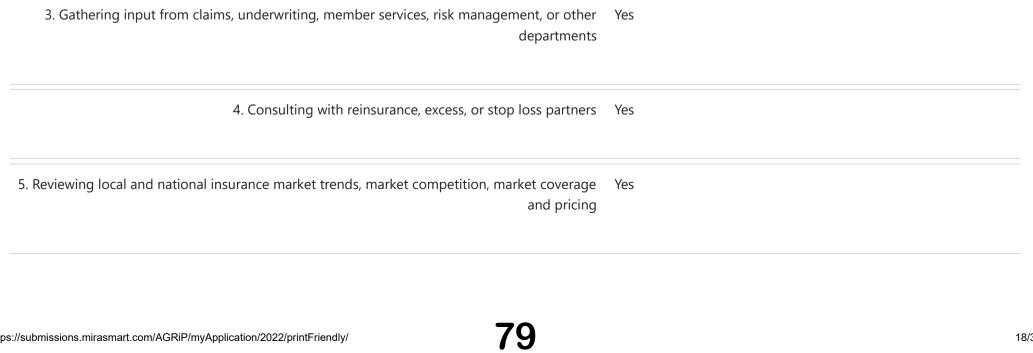
Standard V: Coverage

1. The pool provides clear documentation of coverage to its members. Coverage documentation is regularly reviewed for ease of understanding, flow of information, and member comprehension.	Yes
2. Coverage documentation (including member communication) is consistent with state laws or regulations about whether coverage provided by the pool is "insurance."	Yes
3. The pool provides a certificate of coverage to all members, agents, business partners, and/or to their contracted indemnitees as required by law, and/or as requested.	Yes
Reviewer Communication	
There are no comments or questions posted for this section yet.	
V-B. Coverage Adequacy	
The pool regularly examines and evaluates the coverage it provides members to determine whetl	har now coverage should be introduced, or existing coverage

modified. The process to review coverage includes:

1. Considering input from members Yes

2. Reviewing state or national coverage regulations and requirements, and changes in Yes legislation or regulation that might impact coverage



/14/23, 9:05 AM https://submissions.mir	asmart.com/AGRiP/myApplication/2022/printFriendly/
Reviewer Communication	
There are no comments or questions posted for this section yet.	
>	
V-B.1 Coverage Change Management	
The pool effectively manages, documents, and communicates coverage changes	In doing so, the pool:
a. Maintains historical records about what coverage changes have taken place	e, with effective Yes dates
b. Documents and follows approval processes, including whether coverage approval by the governing body, regulators, reinsurance and excess par	-
<i>Reviewer Communication</i> There are no comments or questions posted for this section yet.	
V-B.2 Coverage Legal Review	
a. The pool has determined how frequently coverage counsel will be eng coverage documentation (existing and/or proposed), and engag	
b. Please include the date coverage documents were last reviewed by co	/erage counsel: 4/13/2022 4/13/2022
<i>Reviewer Communication</i> There are no comments or questions posted for this section yet.	
V-C. Coverage Disputes	
The pool has a documented process for resolving member coverage dispute staff authorities, escalation to the governing body, when counsel will be engage pool, and any outside remedies or processes that mem	ed to guide the
Cite policy (or section of policy) ful	filling standard: Memorandum of Coverage (MOC) outlines process for disputes.

80

Reviewer Communication

There are no comments or questions posted for this section yet.

Standard VI: Underwriting

VI-A Underwriting Criteria

1. The pool has written and objective underwriting criteria to evaluate member risk and pricing. Yes The pool has an application that prospective members complete in order to request coverage, and a method for gathering data about any risk changes upon member renewal.

2. The pool has determined its overall pricing philosophy for new and renewing members and Yes establishes annual goals relative to overall underwriting performance, such as a target for overall underwriting income and/or a rate target for the year.

The MOC is approved and reviewed annually for each program.

3. The pool has determined how pool expenses including losses, loss adjustment expenses, and administrative expenses will be allocated among members.	Yes
4. The pool has determined whether and to what extent a member's exposure(s) and experience will impact its required contributions.	Yes
5. The pool has determined the degree to which underwriting discretion can be asserted in member pricing.	Yes
<i>Reviewer Communication</i> There are no comments or questions posted for this section yet.	
VI-B Underwriting Systems and Data	
The pool has a system or set of systems that allow it to collect, maintain, report, and analyze mer capabilities:	nber underwriting information, with at least the following minimum
1. Generate reports by member entity, member contributions, coverage type, and other appropriate variables determined by the pool	Yes
2. Report current and historical exposures and rates, by member entity	Yes
3. Provide summary and detailed analysis of exposures to effectively interact with reinsurance and/or excess insurance partners, actuaries, regulators, and others as may be appropriate or required	Yes
<i>Reviewer Communication</i> There are no comments or questions posted for this section yet.	
VI-C Underwriting Communication	
1. The pool communicates its overall underwriting goals and methods to its members, including deadlines for submitting underwriting information and any consequences that might apply.	Yes
2. The pool provides members with information about upcoming rate and/or contribution changes in a manner that is timely and aligns with the pool's notice provisions for member	Yes

changes in a manner that is timely and aligns with the pool's notice provisions for member

withdrawal.

Reviewer Communication

There are no comments or questions posted for this section yet.

VI-D Insurance Agents and Brokers

1. The pool has determined whether members may or must place coverage with the pool Pool does not have required policy through an insurance agent or broker.



https://submissions.mirasmart.com/AGRiP/myApplication/2022/printFriendly/

14/23, 9:05 AM	https://submissions.mirasmart.com/AGRiP/m	nyApplication/2022/printFriendly/
	Explain why the pool does not have the required policy:	Pool has not felt a need to make any policy regarding prospective use of broker. Most of the Pool's membership is very stable. There are not many members leaving or coming in.
2. If the pool allows or requires a	member to use an agent or broker intermediary, it clearly comm	nunicates with both the agent/broker and the member entity about:
2	er with the pool and any compensation paid by the pool to the or commissions embedded within the member's contribution)	Not Applicable
	Explain why the Standard is not applicable to the pool:	Pool does not require member use of an agent or broker.
b. Expectations of the me	mber, regardless of the presence and role of the agent/broker	Not Applicable
	Explain why the Standard is not applicable to the pool:	See comment above
	c. Communications the pool will make to its member directly	Not Applicable
	Explain why the Standard is not applicable to the pool:	See comment above
3. The pool has determined wh	nether and on what basis it will pay member agents or brokers.	Not Applicable
	Explain why the Standard is not applicable to the pool:	Pool does not use broker/agent for obtaining new members.

Reviewer Communication

There are no comments or questions posted for this section yet.

Standard VII: Business Continuity

VII-A. The pool has assessed business continuity risks and has adopted a written, all hazards business continuity plan outlining procedures and resources needed to maintain core pool business operations and assist in recovery of full operations upon significant interruption of any sort. Such plan identifies:

1. Alternate necessary business supplies	The pool meets the Standard
Explain how Standard is met. This Standard may be met via board policy, statute, procedure or practice:	Pool keeps an emergency binder on premise for events with emphasis on keeping operations up in running. Pool also has an incident response plan in case of cyber attacks.
2. Other alternate necessary business resources	The pool meets the Standard
Explain how Standard is met. This Standard may be met via board policy, statute, procedure or practice:	See comment above.
3. Alternate business location(s)	The Standard is not applicable to the pool
Explain why the Standard is not applicable to the pool:	Only one location

Reviewer Communication

There are no comments or questions posted for this section yet.

VII-B. The business continuity plan addresses:

1. Recovery of critical data during a significant business interruption The pool meets the Standard

Explain how Standard is met. This Standard may be met via board policy, statute, procedure or practice: Pool has cyber incident response plan that it has been working with CISA to improve and test.

2. Access to critical data during a significant business interruption The pool meets the Standard



23, 9:05 AM	https://submissions.mirasmart.com/AGRiP/n	nyApplication/2022/printFriendly/
Explain how Standard is met. This Standard may	be met via board policy, statute, procedure or practice:	Incident response plan
3. Parameters for securing data that may be	private and/or confidential during significant interruption to normal business operations	The pool meets the Standard
Explain how Standard is met. This Standard may	be met via board policy, statute, procedure or practice:	Incident response plan
Reviewer Communication There are no comments or questions posted for th	is soction yet	
There are no comments of questions posted for th	is section yet.	
/II-C. The business continuity plan clearly defines:		
	1. When it will be invoked or implemented	The pool meets the Standard
Explain how Standard is met. This Standard may	be met via board policy, statute, procedure or practice:	See Emergency Contingency Binder section 1
	2. The team responsible for implementation	The pool meets the Standard
Explain how Standard is met. This Standard may	be met via board policy, statute, procedure or practice:	See Emergency Contingency Binder section 1
	3. How notification will be made to staff	The pool meets the Standard
Explain how Standard is met. This Standard may	be met via board policy, statute, procedure or practice:	See Emergency Contingency Binder section 1
4. How	notification will be made to service providers	The pool meets the Standard
Explain how Standard is met. This Standard may	be met via board policy, statute, procedure or practice:	See Emergency Contingency Binder section V
	5. How notification will be made to members	The pool meets the Standard
Explain how Standard is met. This Standard may	be met via board policy, statute, procedure or practice:	See page 11/24 of Emergency Contingency Binder Section I
6. Wł	no is responsible for external communications	The pool meets the Standard
Explain how Standard is met. This Standard may	be met via board policy, statute, procedure or	See Emergency Contingency Binder Section I

There are no comments or questions posted for this section yet.

VII-D. The pool maintains and updates contact information for persons that may need to be contacted during a major interruption to business, including:

1. Vendors The pool meets the Standard

Explain how Standard is met. This Standard may be met via board policy, statute, procedure or See page 18 of Emergency Contingency Binder practice:

> 2. Members The pool meets the Standard

Explain how Standard is met. This Standard may be met via board policy, statute, procedure or This is kept electronically and such information would be restored practice: using backups to contact members as needed.



/14/23, 9:05 AM https://submissions.mirasmart.com/AGRiP/n	nyApplication/2022/printFriendly/
3. Pool board directors	The pool meets the Standard
Explain how Standard is met. This Standard may be met via board policy, statute, procedure or practice:	This is kept electronically and such information would be restored using backups to contact members as needed.
4. Staff	The pool meets the Standard
Explain how Standard is met. This Standard may be met via board policy, statute, procedure or practice:	See front pages of Emergency Contingency Binder
Such contact information is:	
5. Accessible in electronic form	The pool meets the Standard
Explain how Standard is met. This Standard may be met via board policy, statute, procedure or practice:	Yes, pdf form
6. Accessible in paper form	The pool meets the Standard
Explain how Standard is met. This Standard may be met via board policy, statute, procedure or practice:	Yes, paper version provided to all director level employees
7. Maintained offsite	The pool meets the Standard
Explain how Standard is met. This Standard may be met via board policy, statute, procedure or practice:	Yes see comments above
8. Accessible to multiple pool staff	The pool meets the Standard
Explain how Standard is met. This Standard may be met via board policy, statute, procedure or practice:	Yes found on network that is backed up.
<i>Reviewer Communication</i> There are no comments or questions posted for this section yet.	
>	
VII-E. The pool has documented how its business continuity plan will be reviewed, maintained, and tested over time	The pool meets the Standard
Explain how Standard is met. This Standard may be met via board policy, statute, procedure or practice:	See Emergency Contingency Binder Section III
1. The pool communicates relevant aspects of its business continuity plan to all staff at least annually	The pool meets the Standard
Explain how Standard is met. This Standard may be met via board policy, statute, procedure or practice:	Yes, updates presented annually

There are no comments or questions posted for this section yet.

VII-F. The pool has adopted an emergency response plan defining procedures and actions taken immediately following a crisis event. The plan includes:

1. Directing people and resources away from danger The pool meets the Standard

Explain how Standard is met. This Standard may be met via board policy, statute, procedure or See Emergency Response Manual practice:

2. Evacuating facilities The pool meets the Standard



Explain how Standard is met. This Standard may be met via board policy, statute, procedure or practice:	See Emergency Response Manual
3. Working with first responders to ensure safety	The pool meets the Standard
Explain how Standard is met. This Standard may be met via board policy, statute, procedure or practice:	See Emergency Response Manual
Reviewer Communication	
There are no comments or questions posted for this section yet.	
VII-G. The pool regularly holds emergency drills and/or training sessions to ensure staff are aware of emergency response procedures.	The pool meets the Standard
Explain how Standard is met. This Standard may be met via board policy, statute, procedure or practice:	Yes, annually
<i>Reviewer Communication</i> There are no comments or questions posted for this section yet.	
There are no comments of questions posted for this section yet.	
VII-H. The pool maintains all related current and former binders, correspondence, policies, endorsements and certificates for excess and/or reinsurance.	Yes
Reviewer Communication	
There are no comments or questions posted for this section yet.	

VIII-A. The pool has a procedure to:	
1. Track inventory of all hardware authorized to access its computer network	The pool meets the Standard
Explain how Standard is met. This Standard may be met via board policy, statute, procedure or practice:	We have asset tags for hardware. Personal devices are excluded.
2. Track inventory of all devices authorized to access its computer network	The pool meets the Standard
Explain how Standard is met. This Standard may be met via board policy, statute, procedure or	See comment above.

3. Track inventory of all software authorized to access its computer network The pool does not meet the Standard

85

Explain why the pool does not meet the Standard: Users have administrative access to their laptops. This has not been considered an issue for the Pool.

Reviewer Communication

There are no comments or questions posted for this section yet.

nyApplication/2022/printFriendly/
The pool meets the Standard
Pool uses end point protection on devices. End point protection is administered.
s from any source, such as staff-owned or service provider mobile
Pool has required board policy
See employee handbook section 8 Mobile Device Policy
Pool has required board policy
See employee handbook section 8 Mobile Device Policy
Pool has required board policy
See employee handbook section 8 Mobile Device Policy
Pool has required board policy
See employee handbook section 8 Mobile Device Policy
e and the unintentional release of sensitive information, including:
The pool meets the Standard

Explain how Standard is met. This Standard may be met via board policy, statute, procedure or practice: Server Hardware and infrastructure is protected by being secluded in its own air-conditioned, locked room. Fire protection has also been implemented in this room and the thermostat is set to 66 degrees. Access is granted only to designated to select employees.

Explain how Standard is met. This Standard may be met via board policy, statute, procedure or Protection from user-based risks include spam filters, antivirus

practice: protection at both the e-mail level and computer system level. There is also antimalware software installed at all user workstations.

Reviewer Communication

There are no comments or questions posted for this section yet.

VIII-E. The pool actively protects and backs up electronic files, including:

1. Provisions for housing back-up data separately from the pool's main storage site The pool meets the Standard



/23, 9:05 AM https://submissions.mirasmart.com/AGRiP/n	nyApplication/2022/printFriendly/
Explain how Standard is met. This Standard may be met via board policy, statute, procedure or practice:	Full backups of all vital network data occur every 2 weeks with differential backups every evening.
2. Provisions for testing back-up storage on a periodic basis	The pool meets the Standard
Explain how Standard is met. This Standard may be met via board policy, statute, procedure or practice:	Backup restoration is tested on a month to month basis.
Reviewer Communication There are no comments or questions posted for this section yet.	
/III-F. The pool has defined the use, assignment, revocation, and configuration of administrative	privileges for:
1. Computers	The pool meets the Standard
Explain how Standard is met. This Standard may be met via board policy, statute, procedure or practice:	Administrative privileges for all computers inside the building an reserved for IT staff. Revocation occurs upon termination of the employee. Administrative rights for remote staff laptops are restricted to IT staff and the designated user of the laptop.
2. Networks	The pool meets the Standard
Explain how Standard is met. This Standard may be met via board policy, statute, procedure or practice:	Administrative privileges for our network is restricted to IT staff.
3. Applications	The pool meets the Standard
Explain how Standard is met. This Standard may be met via board policy, statute, procedure or	Administrative privileges for application are given on a case by

There are no comments or questions posted for this section yet.

VIII-G. The pool regularly informs all users with access to its system about smart cyber use activities.	The pool meets the Standard
xplain how Standard is met. This Standard may be met via board policy, statute, procedure or practice:	Users are informed about smart cyber use activities through new employee orientation, through ongoing training from It staff, an through management backed incentive programs to reward employees for enforcing good practice in cyber security. Pool does constant phishing training with it's employees.

Reviewer Communication

There are no comments or questions posted for this section yet.

VIII-H. The pool regularly conducts data vulnerability assessments and remediates issues when The pool meets the Standard

necessary.

Explain how Standard is met. This Standard may be met via board policy, statute, procedure or Last one was done in 2019; Pool is looking to do another practice: assessment in 2024.

87

Reviewer Communication

There are no comments or questions posted for this section yet.

with relevant federal and state laws.	The pool meets the Standard
Explain how Standard is met. This Standard may be met via board policy, statute, procedure or practice:	We follow the guidelines state under HIPAA compliance.
Reviewer Communication	
There are no comments or questions posted for this section yet.	
andard IX: Claims Management	
X-A. Claims Management and Administration	
X-A. Claims Management and Administration Regardless of whether the pool administers claims using in-house staff or a contracted relationsh of claims management and administration activities and shares them with the administration tea	

2. Adjuster assignments and supervisory oversight Yes

3. File notes and claim documentation Yes

4. Reserving practices, including reserve changes or updates Yes

5. Timeliness standards for claims adjusting activities Yes

6. Claim investigation methods, expectations and activities Yes

7. Methods to raise coverage questions or other reasons a claim might be denied, and the Yes process for doing so

8. Member and/or claimant communication expectations throughout the life of a claim Yes

9. Methods to identify and effectively manage claims with potential to be more severe than Yes originally expected

10. Subrogation and salvage activities and expectations Yes

11. Timely and complete reporting of claims to the pool's reinsurers or excess carriers, and Yes tracking of recoverables

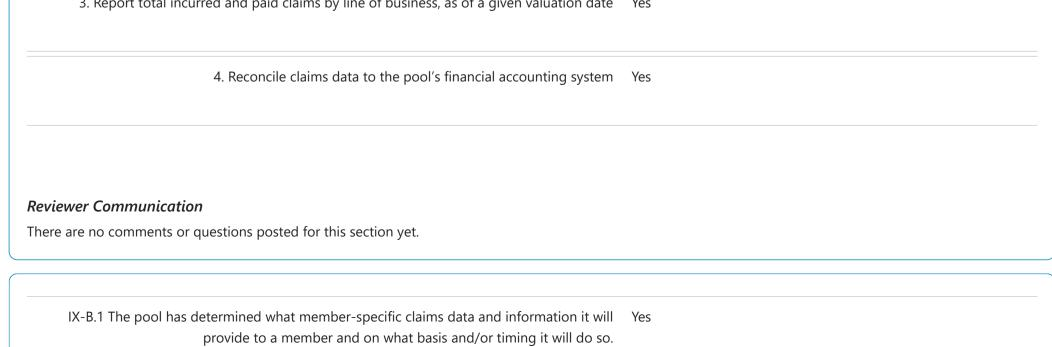
Reviewer Communication

There are no comments or questions posted for this section yet.



T

IX-A.1. Regardless of whether the pool administers claims using in-house staff or a contracted rel	ationship, the pool assures:
a. The claims administration staff are provided regular training to assure their understanding of and compliance with documented claims processes, procedures, and expectations	Yes
b. The claims administration staff has regular opportunity to discuss challenging claims, roundtable claim results and processes, and consider opportunities for better managing member claims	Yes
Reviewer Communication There are no comments or questions posted for this section yet.	
X-A.2. Regardless of whether the pool administers claims using in-house staff or a contracted rel	ationship, the pool has specific written policies regarding:
a. Claim settlement authority levels and hierarchy, including whether and when a committee or governing body must approve settlements	Pool has required board policy
Cite policy (or section of policy) fulfilling standard:	Limits set and approved by JPIA Executive Committee
b. An appeals process for members to dispute claim denials, including whether and when escalation to the governing body is allowed	Pool has required board policy
Cite policy (or section of policy) fulfilling standard:	Documented in memorandum of coverage
Reviewer Communication There are no comments or questions posted for this section yet.	
X-B Claims Data Management	
The pool has an electronic system or set of systems that allows the pool to maintain, report, and following minimum capabilities:	analyze claim information and claim financial data with at least the
1. Generate claim reports by member entity, claimant, subscriber, or other appropriate variable that has been consciously determined by the pool	Yes
2. Report accurate financial data by claim including amount paid, claim or case reserves, and recoverables	Yes
3. Report total incurred and paid claims by line of business, as of a given valuation date	Yes





ne pool provides to any requesting member the member's own claims for requested time perio	d of data including, at a minimum:
ie poor provides to any requesting member the member's own claims for requested time perio	
a. Claim identifiers (claimant, facility, etc.)	Yes
b. Dates of loss	Yes
c. Amounts paid by claim	Yes
d. Any electronic claims system(s) in place at the pool (whether or not the systems are owned and maintained by the pool directly) are appropriately secured and accessible only by appropriate and authorized users.	Yes
The pool has taken adequate steps to assure its claims data are fully accessible, portable, and able to be converted to a new system if necessary for any reason.	Yes
eviewer Communication	
here are no comments or questions posted for this section yet.	
here are no comments or questions posted for this section yet. C-C Litigation Management	
Peviewer Communication here are no comments or questions posted for this section yet. C-C Litigation Management he pool maintains litigation management practices including at a minimum: 1. Attorney qualifications required to defend claims on behalf of member entities	The pool meets the Standard
here are no comments or questions posted for this section yet. C-C Litigation Management he pool maintains litigation management practices including at a minimum:	The pool meets the Standard List of attorneys is kept by claims examiners with CEO input.
here are no comments or questions posted for this section yet. C-C Litigation Management he pool maintains litigation management practices including at a minimum: 1. Attorney qualifications required to defend claims on behalf of member entities Explain how Standard is met. This Standard may be met via board policy, statute, procedure or	
here are no comments or questions posted for this section yet. E-C Litigation Management he pool maintains litigation management practices including at a minimum: 1. Attorney qualifications required to defend claims on behalf of member entities Explain how Standard is met. This Standard may be met via board policy, statute, procedure or practice: 2. Criteria and a process for accepting or approving attorneys to defend claims on behalf of member entities	List of attorneys is kept by claims examiners with CEO input. The pool meets the Standard
here are no comments or questions posted for this section yet. A-C Litigation Management he pool maintains litigation management practices including at a minimum: 1. Attorney qualifications required to defend claims on behalf of member entities Explain how Standard is met. This Standard may be met via board policy, statute, procedure or practice: 2. Criteria and a process for accepting or approving attorneys to defend claims on behalf of member entities Explain how Standard is met. This Standard may be met via board policy, statute, procedure or practice: Explain how Standard is met. This Standard may be met via board policy, statute, procedure or	List of attorneys is kept by claims examiners with CEO input. The pool meets the Standard

4. Required reporting by the defense attorney to the pool about litigation status, budget, and The pool meets the Standard overall case management

Explain how Standard is met. This Standard may be met via board policy, statute, procedure or An assignment letter is used with attorneys where reporting procedures are outlined practice:

5. Required communication by the defense attorney to the member entity, including regular The pool meets the Standard status reports or updates

Explain how Standard is met. This Standard may be met via board policy, statute, procedure or This is done by claims examiners assigned to the claim practice:

> The pool meets the Standard 6. Performance standards or guidelines for defense attorneys

Explain how Standard is met. This Standard may be met via board policy, statute, procedure or Claims examiners meet and discuss attorney performance.

There are no comments or questions posted for this section yet.

IX-D Independent Claims Audit

Regardless of whether the pool administers claims using in-house staff or a contracted relationship, the pool conducts a claims audit by a qualified firm or individual, at least once every three years. The claims audit is conducted by a firm or person independent of the pool and its claims administrators, reinsurers or excess carriers.

The independent claims audit includes, at a minimum, review of the following key components of the pool's claims management policies and procedures:

- Timely claims handling
- Claim file documentation and supervisory oversight
- Adherence to claim payment and settlement authorities
- Claim reserving practices
- Adequacy of claims investigation
- Adequacy of claim communication with the pool member and claimant
- Litigation management activities
- Alignment of loss experience reports to case reserves and payments

The pool governing body is provided a written report of findings from the audit, including any areas of deficiencies or exceptions and how the pool will address such deficiencies.	Pool has required board policy
Cite policy (or section of policy) fulfilling standard:	Pool has an annual financial audit each year and reports to the JPIA finance and audit committee.
Please include the date of the last claims audit.	11/2/2022

Reviewer Communication

There are no comments or questions posted for this section yet.

IX.E The pool has a documented procedure to address how claims will be managed and processed when they present an actual, potential, or perceived conflict to the claims staff relative to the pool's governance activities and/or governing body.	The pool does not meet the Standard
Explain why the pool does not meet the Standard:	The JPIA does not have a documented procedure but in practice such claims are brought before the Executive Committee for direction.

The intent of this standard is to address the handling and management of such claims, not the governance conflict that may exist.

Examples might include a disputed valuation for a property claim from the member entity of a director sitting on the governing body of the pool; a pool governing body director with a workers' comp claim against the pool; or an auto liability claim involving a member of the pool's governing body. Another possible claims conflict would be if a pool employee or member of the governing body has a claim against the pool for an action the pool self-insures.

Reviewer Communication

There are no comments or questions posted for this section yet.

Standard X: Professional Development

X-A The pool has established professional development expectations for its governing body about:

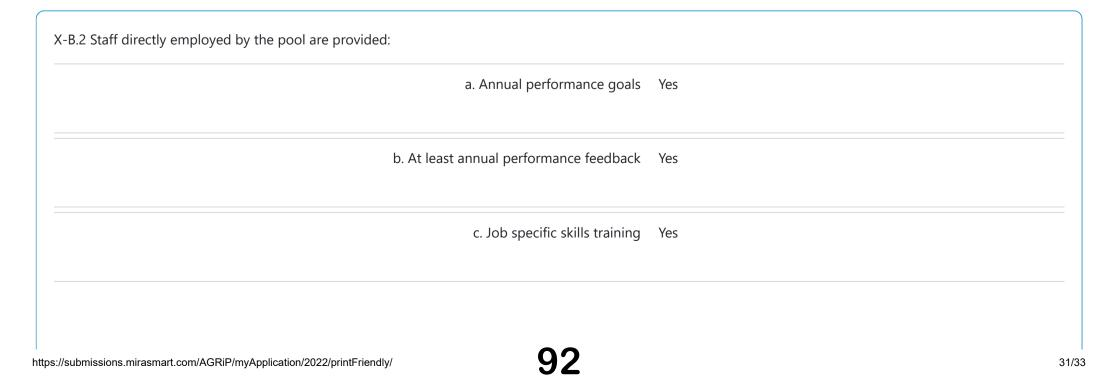
1. Public entity pooling structure and regulation Yes

91

2. The roles, responsibilities, and decision making authority of governing body members Yes

14/23, 9:05 AM nttps://submissions.mirasmart.com/AGRIP/m	iyApplication/2022/print=nenuty/
3. Methods and degree of oversight the governing body provides for pool financial status, including the pool's net position policy	Yes
4. How the pool allocates costs and risks among members and the impact of its overall pricing philosophies	Yes
5. The pool's reinsurance, excess insurance, and/or stop loss model and retention(s)	Yes
6. The pool's investment practices and investment management oversight	Yes
7. Financial and operational industry norms and best practices	Yes
Reviewer Communication There are no comments or questions posted for this section yet. X-B.1 As related to all pool staff, whether employed or contracted and applicable regardless of te	nure or role at the pool:
a. The pool has established expectations for professional development through relevant training and ongoing education	Yes
b. The pool identifies appropriate professional development opportunities	Yes
c. The pool has determined whether certifications are required or recommended and to what extent ongoing education costs are reimbursed	Yes
d. The pool provides onboarding and orientation pertinent to the job duties	Yes
e. The pool provides professional networking opportunities with other public entity pools, professional organizations or associations, and service provider partners	Yes

There are no comments or questions posted for this section yet.



There are no comments or questions posted for this section yet.

Standard XI: Risk Management

XI-A The pool regularly examines member loss exposures and loss performance to determine	The pool meets the Standard			
its risk management philosophy.				
Explain how Standard is met. This Standard may be met via board policy, statute, procedure or practice:	The pool has risk advisors visit members where they go over losses and opportunities to help prevent future losses.			
Reviewer Communication				
There are no comments or questions posted for this section yet.				
XI-B The pool has identified overall risk management goals and desired outcomes.	The pool meets the Standard			
Explain how Standard is met. This Standard may be met via board policy, statute, procedure or				
practice:	emphasis in certain areas.			
	emphasis in certain areas.			
practice: Reviewer Communication	emphasis in certain areas.			
practice: Reviewer Communication	emphasis in certain areas.			
Reviewer Communication There are no comments or questions posted for this section yet. XI-C The pool has considered how, when and where to prioritize deployment of risk				
Reviewer Communication There are no comments or questions posted for this section yet. XI-C The pool has considered how, when and where to prioritize deployment of risk management resources or programs to members. Explain how Standard is met. This Standard may be met via board policy, statute, procedure or practice:	The pool meets the Standard All member districts have a risk advisor assigned to them. The number of visits, contacts etc. is up to the risk advisors based on			
Reviewer Communication There are no comments or questions posted for this section yet. XI-C The pool has considered how, when and where to prioritize deployment of risk management resources or programs to members. Explain how Standard is met. This Standard may be met via board policy, statute, procedure or	The pool meets the Standard All member districts have a risk advisor assigned to them. The number of visits, contacts etc. is up to the risk advisors based on			

XI-D The pool communicates its overall risk management philosophy, goals and priorities to its The pool meets the Standard members, staff and contracted service providers.

Explain how Standard is met. This Standard may be met via board policy, statute, procedure or This is presented to both the Pool's board and executive practice: committee annually.

Reviewer Communication

There are no comments or questions posted for this section yet.

XI-E The pool provides, delivers or promotes risk management programs to members with The pool meets the Standard content specifically designed to avoid or reduce known risks.

Explain how Standard is met. This Standard may be met via board policy, statute, procedure or The pool has a commitment to excellence program that endears practice: members to meet best practices.



There are no comments or questions posted for this section yet.

XI-F The pool has established and documented risk management standards or expectations members must meet.	The pool meets the Standard		
Explain how Standard is met. This Standard may be met via board policy, statute, procedure or practice:			
Reviewer Communication			
There are no comments or questions posted for this section yet.			

Back to Application

© Mira Smart Conferencing 2023



<u>ACWA JPIA</u> <u>2023-2024 Cyber Program Update and</u> <u>Review of Cyber Risk Management Options</u> <u>May 8, 2023</u>

BACKGROUND

The Cyber Liability Program is a fully insured program that renews on July 1 of every year. As of July 1, 2022, the Cyber Liability Program only provides coverage to members that have taken affirmative action to participate in the Program by completing an application and paying the premium. The premium for the 2022-2023 Program was approximately \$1.2M, a 30% increase over the prior year.

CURRENT SITUATION

Underwriting for the 2023-24 renewal is underway. After analyzing options and what was in the best interests of the members, staff transitioned the brokerage of this program to Aon, who had been the broker prior to 2020-21 and has been the broker on the Liability and Workers' Compensation Programs since 2013. The transition is intended to provide the JPIA with access to additional cyber markets and staff is hopeful the transition will allow for broader coverage and at least comparable, if not reduced, pricing, at renewal. As part of the transition, members were no longer asked to complete the lengthy application they have completed for the past few years and, in fact, members only needed to complete a 4-question supplemental application.

Risk Control Resources

Staff has been researching a variety of risk control resources that could potentially be offered to members, to help them control cyber risk and become better insureds (thus positively impacting future renewals). However, as technical cyber risk management services are outside of the scope of the JPIA's on-staff Risk Advisors, any risk management resources implemented would be outsourced and therefore may include significant hard costs for which budgeting will be necessary. Staff is hopeful that if premium savings can be gained at renewal that some or all of these savings can be used to offset costs to purchase risk management resources for members. As such, staff will present two potential resources and request guidance from the Committee on next steps as more becomes known in the renewal process in the coming months.

RECOMMENDATION

None, informational only.

Prepared by: Adrienne Beatty, Assistant Executive Officer

Date prepared: April 16, 2023





Security Awareness Training and Simulated Phishing Platform

Helps you manage the ongoing problem of **social engineering**

KnowBe4 Security Awareness Training

Old-school security awareness training doesn't hack it anymore. Today, your employees are frequently exposed to sophisticated phishing and ransomware attacks.



Baseline Testing

We provide baseline testing to assess the Phish-prone[™] percentage of your users through a free simulated phishing attack.

Train Your Users

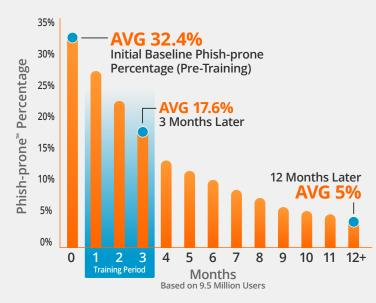
The world's largest library of security awareness training content; including interactive modules, videos, games, posters and newsletters. Automated training campaigns with scheduled reminder emails.

Phish Your Users

Best-in-class, fully automated simulated phishing attacks, thousands of templates with unlimited usage, and community phishing templates.

See the Results Enterprise-strength reporting, showing stats and graphs for both training and phishing, ready for management. Show the great ROI!





The System Really Works

With KnowBe4's massive database, we analyzed over 9.5 million users over the course of at least 12 months, and our 2022 research continues to uncover alarming results. The overall industry initial Phishprone Percentage benchmark increased to 32.4%, up one point from 2021.

Fortunately, the data showed that this 32.4% can be brought down to 17.6% within 90 days after deploying new-school security awareness training. The one-year results show that by following these best practices, the final Phish-prone Percentage can be minimized to 5% on average.

See how your company's Phish-prone Percentage compares to your peers! The **Industry Benchmarking feature** is included with your subscription.

Source: 2022 KnowBe4 Phishing by Industry Benchmarking Report Note: The initial Phish-prone Percentage is calculated on the basis of all users ex prior to the evaluation. Subsequent time periods reflect Phish-prone Percent



valuated. These users had not received any training with the KnowBe4 console the subset of users who received training with the KnowBe4 console.

Find Out How Effective Our Security Awareness Training Is

KnowBe4 is the world's largest integrated platform for awareness training combined with simulated phishing attacks. Join our tens of thousands of customers who have mobilized their end users as a last line of defense.

KnowBe4 Security Awareness Training Features

Unlimited Use

We offer three Training Access Levels via the KnowBe4 ModStore, giving you access to our content library of 1,000+ items based on your subscription level. Unlimited access to all phishing features with flexible licensing. Powerful new features added regularly.

Localized Admin Console and Learner Experience

You can set your default language for three localization settings: Phishing, Training, and Admin Console Language. With these localization options, you can enable your Admins to manage the KnowBe4 console in one of ten languages, while delivering a more immersive training experience for your learners in over 34 languages.

Brandable Content

This self-service feature gives you the option to add branded custom content to the beginning and end of select KnowBe4 training modules. You can add your organization's branding elements including your logo, custom graphics, and corporate colors to tailor any messaging you want to deliver to your users.

Upload Your Own Content

Want to supplement your KnowBe4 security awareness training content with your organization's custom training or other corporate training content? With KnowBe4's robust learning management system (LMS), you can upload your own SCORM-compliant training and video content and manage it alongside your KnowBe4 ModStore Training content all in one place—at no extra cost!

Assessments

Find out where your users are in both security knowledge and security culture to help establish baseline security metrics. Use the skills-based assessment and the security culture survey to measure and monitor your users' security knowledge and sentiment to a security-aware culture over time.

Custom Phishing Templates and Landing Pages

Apart from the tens of thousands of easy-to-use system templates, you can customize scenarios based on personal information and include simulated attachments to create your own targeted spear phishing campaigns. Each Phishing Email Template can have its own Custom Landing Page, which allows for point-of-failure education.



Phish Alert Button

KnowBe4's Phish Alert add-in button gives your users a safe way to forward email threats to the security team for analysis, and deletes the email from the user's inbox to prevent future exposure. All with just one click!

Social Engineering Indicators

Patented technology turns every simulated phishing email into a tool IT can use to dynamically train employees by instantly showing them the hidden red flags they missed within that email.

AI-Driven Phishing and Training Recommendations

Leverage the power of AI to give your users a more personalized experience that adapts to their current level of knowledge. Use AI-driven phishing to automatically choose the best phishing template for each of your users based on their individual training and phishing history. With Al-driven training recommendations, the KnowBe4 ModStore serves up training content customized to your overall organization's Phish-prone percentage.

User Management

KnowBe4's Active Directory or SCIM integration allows you to easily upload user data and saves you time by eliminating the need to manually manage user changes. You can also leverage the Smart Groups feature to tailor and automate your phishing campaigns, training assignments and remedial learning based on your employees' behavior and user attributes.

Advanced Reporting Feature

60+ built-in reports provide holistic views and detailed reporting on your key awareness training indicators over time. Leverage Reporting APIs to pull data from your KnowBe4 console.

Virtual Risk Officer™

The innovative Virtual Risk Officer (VRO) functionality uses machine learning to help you predict and identify risk at the user, group and organizational level. This continual learning model enables you to make datadriven decisions when it comes to your security awareness program.

PhishER™ R

PhishER is an optional add-on for managing the high volume of messages reported by your users and helps you identify and respond to email threats faster. Combined with the KnowBe4 training platform, PhishER can automatically flip dangerous attacks into instant real-world training opportunities when you use PhishFlip together with the KnowBe4 platform.

Did you know that 88% of data breaches are caused by human error? Get your free phishing security test and find out what percentage of your employees are Phish-prone www.KnowBe4.com/PST



Your KnowBe4 Customer Success Team

All KnowBe4 customers receive a special commitment from us: We want to make your initial onboarding and ongoing customer experience **incredibly easy** and **wildly successful**.

Serving as your primary point of contact, your dedicated Customer Success Manager (CSM) will become your trusted adviser and will work with you to tailor your program requirements based on your organizational goals, objectives and desired outcomes. Included as part of your product subscription, KnowB4's Customer Success Team spans the globe, ensuring timely support no matter where you're located.

The KnowBe4 Customer Success team is one of the secrets to our (and your) success, and has resulted in the highest user satisfaction ratings in the entire industry based solely on user-provided feedback. Here's what you can expect from your KnowBe4 customer success experience:



Quick and Easy Onboarding

As soon as your purchase process is complete, your dedicated CSM will reach out to you within 24 business hours. Your KnowBe4 CSM will ensure an easy, effective and timely onboarding experience, all at no additional cost to you.

Your CSM takes on the biggest tasks of onboarding for you, **significantly reducing the time and effort** required from you and your team and accelerating your time-to-value.



Support Throughout Your Journey

Our Customer Success experts provide continual support post-onboarding to ensure you are getting real results with our platform not just today, but year after year. As we roll out fresh content, new features, product updates and more, we'll ensure you always have access to the latest information in order to **maximize your success** with the KnowBe4 platform.

KnowBe4 CSMs are subject matter experts in all KnowBe4 products and ensure continuous, personalized support so that you get the maximum value from all KnowBe4 products. Additionally, your CSM will act as your liaison for tech support assistance, **reducing time and effort** from your team.

Maximized Value

Through regular meetings and reviews, your CSM helps you to proactively **monitor key metrics** and ensure you get **maximum value** out of your KnowBe4 subscription. In other words, your CSM is dedicated to making your program **wildly successful**, and your users enthusiastic fans.

It's no wonder our customers have honored us with an industry-leading Net Promoter Score (NPS), which measures the willingness of customers to recommend a specific platform, and our average customer satisfaction score is over 98 percent.





Introduction

KYND Ready is an all-in-one, innovative cyber risk management service that enables successful cyber Insurance renewal and submission processes for pools while increasing members' own cyber risk governance and reducing their exposure to a cyber incident.

KYND's technology is used by insurance providers including Beazley, Tokio Marine, AIG/Talbot etc to determine risk selection by scanning each client's external cyber risk profile ahead of awarding cover. A client's risk profile is a primary variable dictating renewal outcomes – hence KYND is able to help pool members stay in front of ever-evolving and demanding underwriter requirements.

This unique service uses KYND's industry-leading cyber-risk technology and expert advisory support to instantly identify primary cyber risks that can prevent insurance coverage – the risks driving losses and claims. Enhancing the pool's cyber risk control service by delivering expert review, support and guidance for individual members, KYND provides powerful continuous cyber risk monitoring 365 days.

Service Overview

To support JPIA in the engagement, education and better preparation of its members for managing the cyber liability that their operations present.

It is expected that this work will assist JPIA in maintaining group insurability and as the authority considers self-funding options – a risk control service that supports long-term underwriting performance. This work naturally covers some key areas/benefits:

1- Risk Control Service - risk mitigation and support at the member level

Management of pool risk in an ongoing fashion. Reduced susceptibility to a cyber event across members delivered via ongoing vulnerability assessment. External and internal factors included in KYND's cyber assessment. Reducing losses/claims and providing a focus on the exact risks underwriters care about.

- Tools for members to manage their own risk
- Simple, actionable and powerful insights with necessary real-time support
- Continually monitored
- Advisory linked to adjacent services e.g. KnowB4 etc, (a consolidated cyber program)

2 – External extension of JPIA's risk management resources and practice

Increase the effectiveness of the existing risk management cyber practices by providing data, tools, reporting, education and support in an ongoing fashion.

3 – Underwriting performance and control

As JPIA potentially moves to partial or fully self-funded – strengthen long-term performance and manage capacity with more informed decisions on deductibles, limits, etc. Prioritized signals that enable accurate oversight.

- Understand your pool exposure at any given time (in-house date)
- Applying deductibles or raising pricing on a targeted basis
- Provides the ability to track individual members and cyber posture improvement between renewals.





KYND ready

How KYND Ready helps:

Using KYND's unsurpassed cyber risk intelligence, KYND ready easily enables:











50+





Insurer and Broker customers

GL

BE

ACWA JPIA CWIF Board Meeting in Salt Lake City, Utah May 8, 2023

BACKGROUND

The California Water Insurance Fund (CWIF) is required by Utah's Department of Insurance to hold at least one in-person meeting per fiscal year in the State of Utah.

CURRENT SITUATION

As required by the Utah Department of Insurance, the next CWIF Board meeting will be held in Salt Lake City, Utah on May 25, 2023. Agenda items for this meeting will include the elections of the new Chair and Vice-Chair, as well as an update from the CWIF Investment Advisor, PFM.

RECOMMENDATION

None, informational only.

Date prepared: April 20, 2023



EMPLOYEE BENEFITS PROGRAM COMMITTEE MEETING

AGENDA

JPIA Executive Conference Room 2100 Professional Drive, Roseville, CA 95661 (800) 231-5742- <u>www.acwajpia.com</u>

Page#

Wednesday, April 26, 2023, 8:30 a.m.

Zoom Link Meeting ID: 661 516 2566; Password: 1234; Telephone No.: 1 (669) 900-6833

This meeting shall consist of a simultaneous Zoom teleconference call at the ACWA JPIA, 2100 Professional Drive, Roseville, CA 95661, and the following remote sites:

- Melody McDonald 254 East Valley Street, San Bernadino
- Stephanie Dosier 18700 Ward Street, Fountain Valley
- Roberta Perez 10440 Ashford, Rancho Cucamonga

WELCOME

CALL TO ORDER AND ANNOUNCEMENT OF QUORUM

ANNOUNCEMENT RECORDING OF MEETING This meeting may be recorded to assist in preparation of minutes. Recordings will only be kept 30 days following the meeting, as mandated by the California Brown Act.

PUBLIC COMMENT Members of the public will be allowed to address the Employee Benefits Program Committee on any agenda item prior to the Committee's decision on the item. They will also be allowed to comment on any issues that they wish which may or may not be on the agenda. If anyone present wishes to be heard, please let the Chair know.

INTRODUCTIONS

ADDITIONS TO OR DELETIONS FROM THE AGENDA

<u>Presenter</u>			
Rupp	*	I.	Approval of minutes of the meeting of July 18, 2022.
All		II.	Report on meetings attended on behalf of JPIA.
Smith	*	III.	Overview of Program History and Current Status.
Smith	*	IV.	Review 2023 Utilization.

Preliminary Agenda-date issued: March 31, 2023 Final Agenda-date issued: April 14, 2023

Presenter		
Smith	* V.	Review and Possibly Take Action on Carrum Incentive.
Smith	* VI.	Review and Possibly Take Action on Dental Plan Option.
Smith	* VII.	Review and Possibly Take Action on Vision Plan Option.
deBernardi	* VIII.	Review Employee Benefit Financials.
Sells	* IX.	Review and Possibly Take Action on Reserve Fund.
Rupp	* X.	Discuss next meeting date.

Page#

ADJOURN

*Related items enclosed.

Americans with Disabilities Act – The JPIA conforms to the protections and prohibitions contained in Section 202 of the Americans with Disabilities Act of 1990 and the Federal Rules and Regulations adopted in implementation thereof. A request for disability-related modification or accommodation, in order to participate in a public meeting of the JPIA, shall be made to: Olivia Sayad, Administrative Assistant II, ACWA JPIA, PO Box 619082, Roseville, CA 95661-9082; telephone (916) 786-5742. The JPIA's normal business hours are Monday – Friday, 7:30 a.m. to 4:30 p.m. (Government Code Section 54954.2, subdivision. (a)(1).)

Written materials relating to an item on this Agenda that are distributed to the JPIA's Employee Benefits Program Committee within 72 hours before it is to consider the item at its regularly scheduled meeting will be made available for public inspection at ACWA JPIA, 2100 Professional Drive, Roseville, CA 95661-3700: telephone (916) 786-5742. The JPIA's normal business hours are Monday – Friday, 7:30 a.m. to 4:30 p.m.

ACWA JPIA Membership Approval Request May 8, 2023

AGENCY INFORMATION

Olivenhain Municipal Water District Encinitas, CA San Diego County Program Liability Property Employee Benefits Join Date Applying Applying 07/2012

Curront

Date Formed:1959Type of Agency:Municipal DistrictDate Joined ACWA:1963

LINES OF COVERAGE

<u>Program</u>	<u>TIVs/Payroll</u>	Quoted Premium	<u>Carrier</u>
Liability	\$8,289,798	\$287,626	Allied World
Property	\$92,802,301	\$144,432	Allied World

BACKGROUND

The Olivenhain Municipal Water District (OMWD) is a Special District organized under Section 71000 of the California Water Code, and provides water, wastewater services, recycled water, local hydroelectricity, and the operation of Elfin Forest Recreational Reserve. OMWD is a member of the San Diego County Water Authority (SDCWA), and obtains all of its purchased water supply from SDCWA. The District serves approximately 87,000 customers in Encinitas, Carlsbad, San Diego, Solana Beach, and neighboring communities.

OMWD maintains over 465 miles of potable water pipeline, over 29,000 meters, 17 water storage reservoirs, and the David C. McCullom Water Treatment Plant which treats up to 34 million gallons of water each day. Its 4S Ranch Water Reclamation Facility serves nearly two million gallons of recycled water per day, which is delivered to irrigation customers in the southeastern portion of its service area. The Elfin Forest Recreational Reserve is a 784-acre natural habitat, which includes 11 miles of trails for hiking, biking, and equestrian use.

OMWD is governed by five Board members elected by Divisions. Ninety staff members are divided among departments and provide administrative, construction, customer service, engineering, finance, human resources, IT systems, and water and wastewater services. OMWD's current General Manager has served the district since January 2007.

RISK MANAGEMENT

Risk Management Consultant(s): Andrew Corral/Peter Kuchinsky II/Matt Bunde Date of Assessment: February 14-16, 2023

A new member risk assessment was conducted to determine substantial conformance with the JPIA's Commitment to Excellence (C2E) Program, JPIA best practices, occupational safety and health standards, and consensus with public agency loss control methods.

Allied World loss reports from 2013/14 – 2021/22 were reviewed, along with a comparison of losses and exposures to Moulton Niguel Water District and Vallecitos Water District as both Agencies are current JPIA members, and of comparable size and operations. Ten OMWD sites were visited over the course of the two-day assessment. Sites visited were well maintained and secure.

With regard to Liability, over the past five years, OMWD has averaged one claim per policy year, with an average claims cost of \$68,025. The area serviced by OMWD mainly contains high-end residential and custom homes, with many areas of open space and hilly topography. Historical losses have been water main breaks/leaks or commercial vehicle accidents with five claims reported in the last five years.

With regard to Property, over the past five years, OMWD reported no property losses. OMWD facilities are exposed to wildfire risk. OMWD reports exercising a comprehensive Emergency Response Plan and Hazard Mitigation Program to maintain best practices related to this exposure.

Overall a favorable opinion was developed about the staff and operations of the OMWD. OMWD staff were welcoming, cooperative, responsive, and professional during the assessment.

Should OMWD join the ACWA JPIA, a service plan will be implemented from July 2023 to June 2024 to complement the District's safety and risk management program with ACWA JPIA resources.

RECOMMENDATION

That the Executive Committee approve Olivenhain Municipal Water District's applications for admission into the Liability and Property Programs.

<u>ACWA JPIA</u> <u>Membership Approval Request</u> <u>May 8, 2023</u>

AGENCY INFORMATION

Rio Linda/Elverta Community Water District Rio Linda, CA Sacramento County <u>Program</u> Workers' Comp.

Join Date Applying

 Liability
 10/1/1978

 Property
 04/1/1982

 Employee Benefits
 1/1/2016

Date Formed:	1948
Type of Agency:	Special District
Date Joined ACWA:	1968

LINES OF COVERAGE

		Quoted	Current
<u>Program</u>	<u>TIVs/Payroll</u>	<u>Premium</u>	<u>Carrier</u>
Workers' Comp.	\$747,839	\$12,581	SDRMA

BACKGROUND

The Rio Linda Water District was formed in 1948 to provide domestic water and wastewater conveyance services to the residents of Rio Linda and Elverta, which is located about fifteen miles north of Sacramento. The District turned over its wastewater service facilities to the County of Sacramento in the 1970s. The District changed its name to Rio Linda/Elverta Community Water District (RLECWD) in 1998.

The RLECWD is governed by an elected five-member Board of Directors. The District has nine employees: including one general manager, one full-time operations superintendent, two operators, one water utility worker, one conservation coordinator, and three office employees. The payroll is classified as follows:

Class Code	Classification	Number of Employees
7520	Waterworks Operations	4
8742	Salespersons / Meter Readers	2
8810	Clerical	3
8810	Clerical (Board of Directors)	5
	Total Number of Employees	15

The RLECWD is a member in good standing of the JPIA's Liability and Property Programs since 1986. By joining the Workers' Compensation Program, the District is consolidating their coverages with the JPIA and enjoying additional multi-program discounts while eliminating duplicity in ancillary membership programs of ACWA and The California Special Districts Association (CSDA).

RISK MANAGEMENT

Risk Management Consultant:Jeremy SadlerDate of Assessment:March 2, 2023

The Risk Management Department conducted a Risk Assessment to review the District's application and operations in accordance with the JPIA's Commitment to Excellence Program (C2E).

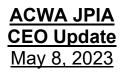
The RLECWD staff was welcoming, open, cooperative, responsive, and professional during the assessment. The information and documents provided were presented promptly, organized, and easy to understand.

The RLECWD has had one Workers' Compensation loss in the past 10 years and the experience modifier is under 1.0.

Should RLECWD join the ACWA JPIA, a service plan will be implemented from July 2023 to June 2024 to complement the District's safety and risk management program with ACWA JPIA resources.

RECOMMENDATION

That the Executive Committee approve Rio Linda/Elverta Community Water District application for admission into the Workers' Compensation Program.



BACKGROUND

This is a standing item on Executive Committee agendas.

CURRENT SITUATION

The JPIA's Chief Executive Officer will update the Executive Committee on relevant current issues, progress on the current Goals & Objectives, and potential future opportunities and challenges.

RECOMMENDATION

None, informational only.



ACWA JPIA MEETINGS & CONFERENCE CALENDAR – 2023

MEETING	BOARD OF			FINANCE		Prog	RAMS		Risk	
DATES	DIRECTORS	EXECUTIVE	PERSONNEL	& Audit	Emp. Benefits	Liability	Property	Work Comp	Мдмт	CWIF
JAN 23			2:00 PM COSTA MESA							
JAN 30									2:00 РМ	
JAN 31		8:00 AM								
Mar 22				1:00 рм			3:00 рм			
Mar 23		8:00 AM								
Apr 26					8:30 AM					
M AY 8	1:00 рм	9:45 AM						8:30 AM		
			MAY 9-11 A	CWA SPRING	G CONFERENC	e – Monte	REY			
MAY 25										9:00 АМ Uтан
JUNE 8			11:00 АМ							
			JUNE 14-15 E	ECUTIVE COM	MMITTEE ONB	OARDING N	IEETING			
JUNE 20							3:00 рм	1:00 рм		
JUNE 21		8:00 AM								1:00 рм
JULY 26					2:15 РМ	12:30 рм				
JULY 27		8:00 AM								
SEPT 6			11:00 АМ							
SEPT 27				3:00 рм		1:00 рм				
SEPT 28		8:00 AM								1:00 рм
Ост 25		8:30 AM								
Nov 27	1:30 рм	10:15 АМ								
Nov 28										8:30 AM
		ACWA	FALL CONFER	ence – Nove	MBER 29 - D	ECEMBER 1	- INDIAN	NELLS		

• CICA Conference, Rancho Mirage – March 5-7, 2023

• AGRiP Governance Conference, Orlando, FL – March 5-8, 2023

• CAJPA Conference, Lake Tahoe – September 12-14, 2023

Company name:	JPIA Chock register				
Report name:	Check register				
reated on:	4/28/2023				
gency:	1JPIA				
ank	Date	Рауее	Document no.	Amount	Cleared
3TGen_1961 - Ca	alifornia Bank and				
	3/15/2023	V000074BANK CARD CENTER		11,134.14	In Trans
	3/15/2023	V001009WALTER A SELLS		1,200.00	In Trans
	3/16/2023	V001368ANDREW CORRAL	122003390000762	127.07	In Trans
	3/16/2023	V000701PETER KUCHINSKY II	122003390000761	866.72	In Trans
	3/16/2023	V000176CHIMENE CAMACHO	122003390000760	32.57	In Trans
	3/16/2023	V000526LEE S. PATTON	122003390000759	131.39	In Trans
	3/16/2023	V000173CHARLES P. WAGENSELLER	122003390000758	70.09	In Trans
	3/16/2023	V000846SARAH CRAWFORD	122003390000757	272.12	In Trans
	3/16/2023	V000681PATRICIA SLAVEN-IRVIN	122003390000756	487.09	In Trans
	3/16/2023	V000577MATHEW C BUNDE	122003390000755	530.57	In Trans
	3/16/2023	V000941TERRY LOFING	122003390000754	86.18	In Trans
	3/16/2023	V000428JENNIFER LYNN NOGOSEK	122003390000753	27.97	In Trans
	3/16/2023	V000785ROBIN FLINT	122003390000752	393.80	In Trans
	3/16/2023	V001446PAUL MYERS	122003390000751	141.00	In Trans
	3/17/2023	V000129CA DEPT OF TAX AND FEE ADMINISTARATION		211.00	In Trans
	3/17/2023	V001368ANDREW CORRAL	Voided - 122003390000748	0.00	In Tran
	3/17/2023	V000701PETER KUCHINSKY II	Voided - 122003390000747	0.00	In Tran
	3/17/2023	V000176CHIMENE CAMACHO	Voided - 122003390000746	0.00	In Tran
	3/17/2023	V000526LEE S. PATTON	Voided - 122003390000745	0.00	In Tran
	3/17/2023	V000173CHARLES P. WAGENSELLER	Voided - 122003390000744	0.00	In Tran
	3/17/2023	V000846SARAH CRAWFORD	Voided - 122003390000743	0.00	In Tran
	3/17/2023	V000681PATRICIA SLAVEN-IRVIN	Voided - 122003390000742	0.00	In Tran
		V000001FATRICIA SLAVEN-IKVIN V000577MATHEW C BUNDE	Voided - 122003390000742	0.00	In Trans
	3/17/2023		Voided - 122003390000741 Voided - 122003390000740	0.00	In Trans
	3/17/2023	V000941TERRY LOFING			
	3/17/2023	V000428JENNIFER LYNN NOGOSEK	Voided - 122003390000739	0.00	In Tran:
	3/17/2023	V000785ROBIN FLINT	Voided - 122003390000738	0.00	In Tran
	3/17/2023	V001446PAUL MYERS	Voided - 122003390000737	0.00	In Tran
	3/17/2023	V000439JOHN BRUCE RUPP	Voided - 122003390000749	0.00	In Tran
	3/17/2023	V001368ANDREW CORRAL	Voided - 122003390000735	0.00	In Tran
	3/17/2023	V000701PETER KUCHINSKY II	Voided - 122003390000734	0.00	In Tran
	3/17/2023	V000176CHIMENE CAMACHO	Voided - 122003390000733	0.00	In Tran
	3/17/2023	V000526LEE S. PATTON	Voided - 122003390000732	0.00	In Trans
	3/17/2023	V000173CHARLES P. WAGENSELLER	Voided - 122003390000731	0.00	In Trans
	3/17/2023	V000846SARAH CRAWFORD	Voided - 122003390000730	0.00	In Tran
	3/17/2023	V000681PATRICIA SLAVEN-IRVIN	Voided - 122003390000729	0.00	In Trans
	3/17/2023	V000577MATHEW C BUNDE	Voided - 122003390000728	0.00	In Trans
	3/17/2023	V000941TERRY LOFING	Voided - 122003390000727	0.00	In Trans
	3/17/2023	V000428JENNIFER LYNN NOGOSEK	Voided - 122003390000726	0.00	In Trans
	3/17/2023	V000785ROBIN FLINT	Voided - 122003390000725	0.00	In Trans
	3/17/2023	V001446PAUL MYERS	Voided - 122003390000724	0.00	In Trans
	3/17/2023	V000439JOHN BRUCE RUPP	Voided - 122003390000736	0.00	In Tran
	3/17/2023	V000439JOHN BRUCE RUPP	122003390000750	3,988.87	In Trans
	3/17/2023	V000231DAVID A DRAKE	Voided - 122003390000723	0.00	In Tran
	3/17/2023	V001368ANDREW CORRAL	Voided - 122003390000722	0.00	In Trans
	3/17/2023	V000701PETER KUCHINSKY II	Voided - 122003390000721	0.00	In Tran
	3/17/2023	V000176CHIMENE CAMACHO	Voided - 122003390000720	0.00	In Tran
	3/17/2023	V000526LEE S. PATTON	Voided - 122003390000719	0.00	In Tran
	3/17/2023	V000173CHARLES P. WAGENSELLER	Voided - 122003390000718	0.00	In Tran
		V000175-CHARLES F. WAGENSELLER V000846SARAH CRAWFORD	Voided - 122003390000717	0.00	
	3/17/2023				In Tran: In Tran:
	3/17/2023	V000681PATRICIA SLAVEN-IRVIN	Voided - 122003390000716	0.00	
	3/17/2023	V000577MATHEW C BUNDE	Voided - 122003390000715	0.00	In Trans
	3/17/2023	V000941TERRY LOFING	Voided - 122003390000714	0.00	In Tran
	3/17/2023	V000428JENNIFER LYNN NOGOSEK	Voided - 122003390000713	0.00	In Tran:
	3/17/2023	V000785ROBIN FLINT	Voided - 122003390000712	0.00	In Trans
	3/17/2023	V001446PAUL MYERS	Voided - 122003390000711	0.00	In Trans
	3/20/2023	V000693PAYLOCITY CORPORATION		1,278.43	In Trans
	3/21/2023	V000135CALIFORNIA BANK AND TRUST		1,894.46	In Trans
	3/22/2023	V000074BANK CARD CENTER		50,320.40	In Trans
	3/22/2023	V000654OCCU-MED, LTD.	2719	26,353.80	In Trans
	3/22/2023	V001429ROBERT HALF	2723	4,571.52	In Trans
	3/22/2023	V000985UNITED PARCEL SERVICE	2726	427.95	In Trans
	3/22/2023	V000868SHRED-IT	2725	80.25	In Trans

3/22/2023	V000740RANDALL J. REED	2720	3,576.37	In Transit
3/22/2023	V001238RIVER CITY STAFFING INC	2721	22,400.00	In Transit
3/22/2023	V001356LAURA BARYAK	2717	24.66	In Transit
3/22/2023	V001429ROBERT HALF	2722	3,714.36	In Transit
3/22/2023	V001090CANON FINANCIAL SERVICES INC	2716	1,577.70	In Transit
3/22/2023	V000853SCOTT H. QUADY	2724	1,344.91	In Transit
3/22/2023	V001041XEROX CORPORATION	2727	3,572.19	In Transit
3/22/2023	V000654OCCU-MED, LTD.	2718	291.63	In Transit
3/22/2023	V001053ZIX CORPORATION	122003390000763	116.00	In Transit
3/23/2023	V000035AMERICAN FUNDS GROUP		236.50	In Transit
3/23/2023	V000693PAYLOCITY CORPORATION		255,275.96	In Transit
3/23/2023	V000534LINCOLN FINANCIAL GROUP		2,430.77	In Transit
3/23/2023	V000848SCHOLARSHARE COLLEGE SAVINGS PLAN		320.00	In Transit
3/23/2023	V001009WALTER A SELLS	122003390000769	42.00	In Transit
3/23/2023	V001446PAUL MYERS	122003390000768	134.93	In Transit
3/23/2023	V000592MELODY A. HENRIQUES-McDONALD	122003390000767	1,856.86	In Transit
3/23/2023		122003390000766	40.21	In Transit
3/23/2023 3/23/2023	V000163CECILIA M. WUCHTER V000435JESUS COTA	122003390000765 122003390000764	50.00 100.00	In Transit In Transit
3/24/2023	V000455-5E305 COTA V000375HEALTH EQUITY	122003390000704	2,580.95	In Transic In Transit
3/27/2023	V000723PUBLIC EMPLOYEES RETIREMENT SYSTEM		14,941.03	In Transit
3/27/2023	V000723PUBLIC EMPLOYEES RETIREMENT SYSTEM		40,391.22	In Transit
3/28/2023	V001050YOLO COUNTY FC AND WCD	2793	11,765.91	In Transit
3/28/2023	V000745RECLAMATION DISTRICT # 307	2768	145.49	In Transit
3/28/2023	V000617MILLVIEW COUNTY WATER DISTRICT	2758	62.35	In Transit
3/28/2023	V000707PINYON PINES COUNTY WATER DISTRICT	2764	43.51	In Transit
3/28/2023	V001007W.H. Wilbur Reclamation District No. 825	2791	145.49	In Transit
3/28/2023	V000118Brophy Water District	2737	79.98	In Transit
3/28/2023	V000895South Yuba Water District	2784	145.49	In Transit
3/28/2023	V000856SCOTT VALLEY IRRIGATION DISTRICT	2779	2.80	In Transit
3/28/2023	V000713Pomona-Walnut-Rowland JWLC	2765	132.49	In Transit
3/28/2023	V000146Camp Far West Irrigation District	2739	145.49	In Transit
3/28/2023	V001190RECLAMATION DISTRICT NO. 1606	2770	75.64	In Transit
3/28/2023	V000662PACHECO WATER DISTRICT	2762	155.63	In Transit
3/28/2023	V001028Wheeler Crest Community Services District	2792	167.49	In Transit
3/28/2023	V000896Southern California Water Bank Authority	2785	146.49	In Transit
3/28/2023	V000975TRI-VALLEY WATER DISTRICT	2787	146.49	In Transit
3/28/2023 3/28/2023	V000870Sierra County Waterworks District No. 1 (Calpine) V000749RECLAMATION DISTRICT No. 2047	2780 2771	148.49 149.62	In Transit In Transit
3/28/2023	V000743KELLAMATION DISTRICT NO. 2047 V000477KAWEAH DELTA WCD	2752	145.02	In Transic In Transit
3/28/2023	V00049Antelope Valley State Water Contractors Association	2732	146.49	In Transit
3/28/2023	V000830SAN JUAN RIDGE COUNTY WATER DISTRIC	2777	162.77	In Transit
3/28/2023	V000247Deer Creek & Tule River Authority	2743	146.49	In Transit
3/28/2023	V000735RAMIREZ WATER DISTRICT	2766	165.57	In Transit
3/28/2023	V000503Knights Landing Ridge Drainage District	2754	168.46	In Transit
3/28/2023	V000652NORTH YUBA WATER DISTRICT	2761	168.71	In Transit
3/28/2023	V000307EMPIRE WEST SIDE IRRIGATION DISTRICT	2747	169.49	In Transit
3/28/2023	V000845Santiago Aqueduct Commission	2778	171.49	In Transit
3/28/2023	V000813Sacramento Groundwater Authority	2775	171.49	In Transit
3/28/2023	V000520LE GRAND-ATHLONE WATER DISTRICT	2756	167.49	In Transit
3/28/2023	V000651NORTH SAN JOAQUIN WCD	2760	179.32	In Transit
3/28/2023	V000987UPPER SAN GABRIEL VALLEY MWD	2790	175.57	In Transit
3/28/2023	V000012ACWA JPIA	2728	5,701.78	In Transit
3/28/2023	V000804Rural North Vacaville Water District	2774	204.64	In Transit
3/28/2023 3/28/2023	V000498KINGS RIVER WATER DISTRICT	2753	2,479.13	In Transit
	V001052RECLAMATION DISTRICT # 744 V000979TULARE LAKE BASIN WATER STORAGE DISTRICT	2769	182.50	In Transit In Transit
3/28/2023 3/28/2023	V000979TOLARE LAKE BASIN WATER STORAGE DISTRICT V000889SOUTH MONTEBELLO IRRIGATION DIST.	2789 2783	1,968.55 719.52	In Transit In Transit
3/28/2023	V000284DUCOR COMMUNITY SERVICES DISTRICT	2783	202.34	In Transic In Transit
3/28/2023	V000764RIO ALTO WATER DISTRICT	2773	934.87	In Transit
3/28/2023	V000205CONSOLIDATED IRRIGATION DISTRICT	2741	1,553.37	In Transit
3/28/2023	V000676PARADISE IRRIGATION DISTRICT	2763	716.32	In Transit
3/28/2023	V000544LOS ALAMOS CSD	2757	378.47	In Transit
3/28/2023	V000357GLIDE WATER DISTRICT	2749	412.84	In Transit
3/28/2023	V000872SIERRA LAKES COUNTY WATER DISTRICT	2781	470.92	In Transit
3/28/2023	V000362GRAVELLY FORD WATER DISTRICT	2750	565.42	In Transit
3/28/2023	V001079SOUTH COAST WD JOINT WATER SUPPLY	2782	1,091.85	In Transit
3/28/2023	V000743RECLAMATION DISTRICT # 1004	2767	2,092.24	In Transit

3/28/2023	V000156CARPINTERIA VALLEY WATER DISTRICT	2740	2,426.67	In Transit
3/28/2023	V000047ANGIOLA WATER DISTRICT	2732	5,173.81	In Transit
3/28/2023	V000761RICHVALE IRRIGATION DISTRICT	2772	4,551.11	In Transit
3/28/2023	V000038AMERICAN RIVER FLOOD CONTROL DISTRICT	2731	578.26	In Transit
3/28/2023	V000087BERRENDA MESA WATER DISTRICT	2736	1,363.28	In Transit
3/28/2023	V000342FRIANT POWER AUTHORITY	2748	1,805.58	In Transit
3/28/2023	V000625MONTARA WATER AND SANITARY DISTRICT	2759	4,788.40	In Transit
3/28/2023	V000032AMADOR WATER AGENCY	2730	11,844.27	In Transit
3/28/2023	V000291EAST CONTRA COSTA IRRIGATION DSTRICT	2745	16,436.99	In Transit
3/28/2023	V000306ELSINORE VALLEY MUNICIPAL WATER DISTRICT	2746	13,873.25	In Transit
3/28/2023	V000031ALTA IRRIGATION DISTRICT	2729	14,024.58	In Transit
3/28/2023	V000213CRESTLINE - LAKE ARROWHEAD WATER AGENCY	2742	18,667.89	In Transit
3/28/2023	V000051ANTELOPE VALLEY-EAST KERN WATER AGENCY	2734	6,127.92	In Transit
3/28/2023	V000516LAS VIRGENES MUNICIPAL WD	2755	12,338.67	In Transit
3/28/2023	V000119BROWNS VALLEY IRRIGATION DISTRICT	2738	7,975.19	In Transit
3/28/2023	V000918Sunnyslope County Water District	2786	9,122.23	In Transit
3/28/2023	V000978TULARE IRRIGATION DISTRICT	2788	7,143.72	In Transit
3/28/2023	V000822SAN DIEGUITO WATER DISTRICT	2776	16,651.97	In Transit
3/28/2023	V000477KAWEAH DELTA WCD	2751	70,268.35	In Transit
3/28/2023	V000082BELLA VISTA WATER DISTRICT	2735	8,187.59	In Transit
3/29/2023	V001453OLIVER J SMITH	2798	769.43	In Transit
3/29/2023	V000985UNITED PARCEL SERVICE	2800	166.62	In Transit
3/29/2023	V001452SCOTT RATTERMAN	2799	463.15	In Transit
3/29/2023	V000986UNITED STATES TREASURY	2801	265.00	In Transit
3/29/2023	V000022ALHAMBRA	2795	390.93	In Transit
3/29/2023	V001193JOHN H WEED	2797	360.00	In Transit
3/29/2023	V001371FUTURE INDUSTRIAL TECHNOLOGIES INC	2796	745.83	In Transit
3/29/2023	V000022ALHAMBRA	2794	129.96	In Transit
3/31/2023	V001053ZIX CORPORATION	122003390000783	223.85	In Transit
3/31/2023	V000846SARAH CRAWFORD	122003390000782	97.29	In Transit
3/31/2023	V000526LEE S. PATTON	122003390000781	322.26	In Transit
3/31/2023	V000231DAVID A DRAKE	122003390000780	1,940.22	In Transit
3/31/2023	V000439JOHN BRUCE RUPP	122003390000779	1,303.90	In Transit
3/31/2023	V000435JESUS COTA	122003390000778	64.19	In Transit
3/31/2023	V000338FREDERICK R. BOCKMILLER JR	122003390000777	1,923.50	In Transit
3/31/2023	V000774ROBERT GREENFIELD	122003390000776	24.89	In Transit
3/31/2023	V001319CATHERINE T. GREEN	122003390000775	1,607.84	In Transit
3/31/2023	V000701PETER KUCHINSKY II	122003390000774	64.94	In Transit
3/31/2023	V001268Heidi Sander	122003390000773	182.14	In Transit
3/31/2023	V001274ADRIENNE BEATTY	122003390000772	19.03	In Transit
3/31/2023	V001448MICHAEL C WHITRIGHT	122003390000771	65.42	In Transit
3/31/2023	V000226DANIEL STEELE	122003390000770	34.06	In Transit
1961			739,633,26	

Total for CBTGen_1961

739,633.26

EBGen_7181 - CB&T Emp Ben Main Acct #7181

3/15/2023	V000254DELTA DENTAL INSURANCE COMPANY		2,077.46	In Transit
3/15/2023	V000254DELTA DENTAL INSURANCE COMPANY		147,563.40	In Transit
3/15/2023	V000254DELTA DENTAL INSURANCE COMPANY		17,873.25	In Transit
3/15/2023	V000587MEDIMPACT HEALTHCARE SYSTEMS INC		405,496.10	In Transit
3/15/2023	V000467KAISER PERMANENTE - NORTH	122003390000272	760,684.48	In Transit
3/15/2023	V000052ANTHEM BLUE CROSS OF CALIFORNIA	122003390000271	9,080.90	In Transit
3/15/2023	V000052ANTHEM BLUE CROSS OF CALIFORNIA	122003390000270	237,463.34	In Transit
3/15/2023	V001318UNITED HEALTHCARE INSURANCE COMPANY	122003390000269	766,870.60	In Transit
3/15/2023	V001103STANDARD LIFE INSURANCE	122003390000268	60,675.12	In Transit
3/15/2023	V001005VISION SERVICE PLAN	122003390000267	15,438.06	In Transit
3/15/2023	V000468KAISER PERMANENTE - SOUTH	122003390000266	1,771,079.71	In Transit
3/15/2023	V000255DeltaCare USA	122003390000265	8,695.67	In Transit
3/15/2023	V000052ANTHEM BLUE CROSS OF CALIFORNIA	122003390000264	2,250,892.22	In Transit
3/15/2023	V001440MODERN HEALTH ARIZONA PLLC	122003390000263	237,168.00	In Transit
3/15/2023	V000010ACCESS	122003390000262	248.39	In Transit
3/16/2023	V000052ANTHEM BLUE CROSS OF CALIFORNIA		915,564.95	In Transit
3/17/2023	V000903STEALTH BENEFIT SOLUTIONS	122003390000274	1,101.36	In Transit
3/17/2023	V001005VISION SERVICE PLAN	122003390000273	116,763.14	In Transit
3/20/2023	V000026ALLIANT INSURANCE SERVICES INC-		5,000.00	In Transit
3/22/2023	V000254DELTA DENTAL INSURANCE COMPANY		3,016.28	In Transit
3/22/2023	V000254DELTA DENTAL INSURANCE COMPANY		10,893.15	In Transit
3/22/2023	V000254DELTA DENTAL INSURANCE COMPANY		152,870.70	In Transit
3/22/2023	V000587MEDIMPACT HEALTHCARE SYSTEMS INC		374,100.04	In Transit
3/23/2023	V000052ANTHEM BLUE CROSS OF CALIFORNIA		652,082.86	In Transit
3/29/2023	V000254DELTA DENTAL INSURANCE COMPANY		4,303.42	In Transit
3/29/2023	V000254DELTA DENTAL INSURANCE COMPANY		12,149.01	In Transit
3/29/2023	V000254DELTA DENTAL INSURANCE COMPANY		147,526.43	In Transit
3/29/2023	V000587MEDIMPACT HEALTHCARE SYSTEMS INC		317,247.49	In Transit
3/30/2023	V000052ANTHEM BLUE CROSS OF CALIFORNIA		851,565.95	In Transit
3/31/2023	V001192CARRUM HEALTH INC	122003390000276	44,345.00	In Transit
3/31/2023	V001192CARRUM HEALTH INC	122003390000275	6,505.00	In Transit
Gen_7181			10,306,341.48	

Total for EBGen_7181

Report name:	JPIA Check register				
Created on:	4/28/2023				
Igency:	1JPIA				
lank	Date	Payee	Document no.	Amount	Cleare
	ornia Bank and Trust	. ujut	2004	7	0.00.0
	4/3/2023	V000099BLUEPAY		77.60	In Tran
	4/4/2023	V000211CREATIVE PLANT DESIGNS	2804	185.00	In Trar
	4/4/2023	V000627Monte Vista Water District	2808	300.00	In Trar
	4/4/2023	V000327FIRST ALARM SECURITY AND PATROL INC	2805	351.80	In Trar
	4/4/2023	V000327 TROTALANT SECONT AND TATIOL INC	2805	1,897.00	In Trar
	4/4/2023	V00013-ACWA JPIA EMPLOYEE FUND	2800	36.00	
					In Trar In Trar
	4/4/2023	V000996VALLEY FIRE AND SECURITY ALARMS, INC	2811	70.00	
	4/4/2023	V001429ROBERT HALF	2810	4,571.52	In Trar
	4/4/2023	V000750REDLINE COURIER SERVICE INC	2809	1,135.44	In Trar
	4/4/2023	V001267INDOOR ENVIRONMENTAL SERVICES	2807	400.00	In Trar
	4/4/2023	V001454CAMERON MACBETH	2803	56.36	In Trar
	4/5/2023	V000204CONSOLIDATED COMMUNICATIONS		1,554.78	In Trar
	4/5/2023	V000226DANIEL STEELE	122003390000787	50.00	In Trar
	4/5/2023	V000592MELODY A. HENRIQUES-McDONALD	122003390000786	2,771.39	In Trar
	4/5/2023	V001357CHRIS M KAPHEIM	122003390000785	2,785.05	In Trar
	4/5/2023	V000238DAVID EVARISTE deBERNARDI	122003390000784	24.37	In Trar
	4/6/2023	V000848SCHOLARSHARE COLLEGE SAVINGS PLAN		320.00	In Trar
	4/6/2023	V000534LINCOLN FINANCIAL GROUP		2,430.77	In Trar
	4/6/2023	V000035AMERICAN FUNDS GROUP		236.50	In Trar
	4/6/2023	V000693PAYLOCITY CORPORATION		233,629.62	In Trar
	4/6/2023	V000194CITY OF ROSEVILLE		2,285.77	In Trar
	4/7/2023	V000375HEALTH EQUITY		4,655.95	In Trar
	4/7/2023	V000703PG and E		1,725.94	In Trar
	4/10/2023	V000723PUBLIC EMPLOYEES RETIREMENT SYSTEM		17,141.03	In Trar
	4/10/2023	V000723PUBLIC EMPLOYEES RETIREMENT SYSTEM		39,655.60	In Trar
	4/10/2023	V000375HEALTH EQUITY		67.85	In Trar
	4/10/2023	V000282DOUGLAS PROFESSIONAL OWNERS ASSOC.		3,205.75	In Trar
	4/12/2023	V001429ROBERT HALF	2822	4,142.94	In Tran
	4/12/2023	V000986UNITED STATES TREASURY	2827	265.00	In Trar
	4/12/2023	V001267INDOOR ENVIRONMENTAL SERVICES	2819	2,272.63	In Trar
	4/12/2023	V00013ACWA JPIA EMPLOYEE FUND	2812	103.00	In Trar
	4/12/2023	V001429ROBERT HALF	2821	4,000.08	In Trar
	4/12/2023	V000196CLARK PEST CONTROL	2815	103.00	In Trar
	4/12/2023	V000901STANDARD INSURANCE COMPANY 1	2825	4,620.12	In Trar
	4/12/2023	V000131CAGWIN AND DORWARD	2814	301.00	In Trar
	4/12/2023	V001287DATA DIMENSIONS LLC	2816	300.00	In Trar
	4/12/2023	V000453JORGENSEN COMPANY	2820	164.82	In Trar
	4/12/2023	V000985UNITED PARCEL SERVICE	2826	299.30	In Trar
	4/12/2023	V000355GILBERT ASSOCIATES, INC.	2818	3,000.00	In Trar
	4/12/2023	V000327FIRST ALARM SECURITY AND PATROL INC	2817	18.12	In Trar
	4/12/2023	V000124BURKETTS OFFICE SUPPLIES, INC.	2813	1,572.10	In Trar
	4/12/2023	V001360San Bernardino Valley Municipal Water District	2823	634.23	In Trar
	4/12/2023	V000853SCOTT H. QUADY	2824	736.12	In Trar
	4/13/2023	V000071ATT MOBILITY		960.09	In Trar
	4/13/2023	V000163CECILIA M. WUCHTER	122003390000795	50.00	In Trar
	4/13/2023	V001368ANDREW CORRAL	122003390000794	672.48	In Trar
	4/13/2023	V000526LEE S. PATTON	122003390000793	239.08	In Trar
	4/13/2023	V000577MATHEW C BUNDE	122003390000792	330.78	In Trar
	4/13/2023	V000645NIDIA M. WATKINS	122003390000791	54.10	In Trar
	4/13/2023	V000701PETER KUCHINSKY II	122003390000790	200.50	In Trar
	4/13/2023	V000428JENNIFER LYNN NOGOSEK	122003390000790	703.13	In Trar
otal for CBTGen_196	4/13/2023	V001268Heidi Sander	122003390000788	50.00 347,413.71	In Trar

EBGen_7181 - CB&T Emp Ben Main Acct #7181

4/5/2023	V000254DELTA DENTAL INSURANCE COMPANY	148,394.37	In Transit
4/5/2023	V000254DELTA DENTAL INSURANCE COMPANY	13,386.03	In Transit
4/5/2023	V000254DELTA DENTAL INSURANCE COMPANY	2,257.44	In Transit

			9,602,022.68	
4/13/2023	V000052ANTHEM BLUE CROSS OF CALIFORNIA	122003390000277	8,142.38	In Transit
4/13/2023	V000052ANTHEM BLUE CROSS OF CALIFORNIA	122003390000278	235,882.21	In Transit
4/13/2023	V000052ANTHEM BLUE CROSS OF CALIFORNIA	122003390000279	2,244,625.62	In Transit
4/13/2023	V000255DeltaCare USA	122003390000280	8,821.44	In Transit
4/13/2023	V001318UNITED HEALTHCARE INSURANCE COMPANY	122003390000281	771,910.70	In Transit
4/13/2023	V000468KAISER PERMANENTE - SOUTH	122003390000282	1,841,062.39	In Transit
4/13/2023	V001005VISION SERVICE PLAN	122003390000283	15,729.12	In Transit
4/13/2023	V001103STANDARD LIFE INSURANCE	122003390000284	62,376.10	In Transit
4/13/2023	V000467KAISER PERMANENTE - NORTH	122003390000285	748,203.26	In Transit
4/13/2023	V000052ANTHEM BLUE CROSS OF CALIFORNIA		1,547,331.46	In Transit
4/12/2023	V000587MEDIMPACT HEALTHCARE SYSTEMS INC		481,035.01	In Transit
4/12/2023	V000254DELTA DENTAL INSURANCE COMPANY		9,601.33	In Transit
4/12/2023	V000254DELTA DENTAL INSURANCE COMPANY		1,825.02	In Transit
4/12/2023	V000254DELTA DENTAL INSURANCE COMPANY		146,152.09	In Transit
4/6/2023	V000052ANTHEM BLUE CROSS OF CALIFORNIA		1,043,403.07	In Transit
4/5/2023	V000587MEDIMPACT HEALTHCARE SYSTEMS INC		271,883.64	In Transit

Total for EBGen_7181

Company name:	JPIA				
Report name:	Check register				
Created on:	4/28/2023				
Agency:	1JPIA				
Bank	Date	Payee	Document no.	Amount	Cleare
CBTGen_1961 - Ca	lifornia Bank and Trust				
	4/17/2023	V000074BANK CARD CENTER		19,734.26	In Tran
	4/17/2023	V001009WALTER A SELLS		1,200.00	In Tran
	4/19/2023	V000848SCHOLARSHARE COLLEGE SAVINGS PLAN		320.00	In Tran
	4/19/2023	V000035AMERICAN FUNDS GROUP		236.50	In Tran
	4/19/2023	V000534LINCOLN FINANCIAL GROUP		2,430.77	In Tran
	4/19/2023	V000074BANK CARD CENTER		50,054.06	In Tran
	4/19/2023	V001455UMELLE LTD		3,632.00	In Tran
	4/19/2023	V001025WESTERN MUNICIPAL WATER DISTRICT	2839	100.00	In Tran
	4/19/2023	V001173OTAY WATER DISTRICT	2835	40.00	In Tran
	4/19/2023	V000378HELIX WATER DISTRICT	2829	150.00	In Tran
	4/19/2023	V000740RANDALL J. REED	2837	1,758.87	In Tran
	4/19/2023	V001090CANON FINANCIAL SERVICES INC	2828	1,618.74	In Tran
	4/19/2023	V001089QUADIENT LEASING USA INC	2836	615.40	In Tran
	4/19/2023	V000985UNITED PARCEL SERVICE	2838	325.62	In Tran
	4/19/2023	V001267INDOOR ENVIRONMENTAL SERVICES	2830	1,017.75	In Tran
	4/19/2023	V000654OCCU-MED, LTD.	2834	218.81	In Tran
	4/19/2023	V001315JEREMY SADLER	2832	423.85	In Tran
	4/19/2023	V001450Law Office of Semha Alwaya, A Professional Corporation	2833	22,761.04	In Tran
	4/19/2023	V000400ISO SERVICES, INC.	2831	1,219.30	In Trar
	4/20/2023	V000693PAYLOCITY CORPORATION		217,081.81	In Trar
	4/20/2023	V001274ADRIENNE BEATTY	122003390000808	112.86	In Trar
	4/20/2023	V001009WALTER A SELLS	122003390000807	23.64	In Trar
	4/20/2023	V000846SARAH CRAWFORD	122003390000806	56.55	In Trar
	4/20/2023	V000592MELODY A. HENRIQUES-McDONALD	122003390000805	756.00	In Trar
	4/20/2023	V000435JESUS COTA	122003390000804	100.00	In Trar
	4/20/2023	V000526LEE S. PATTON	122003390000803	765.71	In Trar
	4/20/2023	V001446PAUL MYERS	122003390000802	143.98	In Trar
	4/20/2023	V000403JACQUELINE ANN RECH	122003390000801	150.00	In Trar
	4/20/2023	V000318ERIK KOWALEWSKI	122003390000800	105.60	In Trar
	4/20/2023	V000614MILENA NESHKOVA	122003390000799	1,979.99	In Trar
	4/20/2023	V000231DAVID A DRAKE	122003390000798	1,572.92	In Trar
	4/20/2023	V001354PAULA CHRISTY	122003390000797	50.00	In Trar
	4/20/2023	V000577MATHEW C BUNDE	122003390000796	108.09	In Trar
Total for CBTGen_	1961			330,864.12	-
EBGen_7181 - CB8	&T Emp Ben Main Acct #7 4/17/2023	181 V000587MEDIMPACT HEALTHCARE SYSTEMS INC		251,270.83	In Trar
	4/17/2023	V000267MEDIMPACT HEALTHCARE STSTEMS INC		5,000.00	In Tran
	4/19/2023	V000264ALLIANT INSURANCE SERVICES INC- V000254DELTA DENTAL INSURANCE COMPANY		10,684.18	In Tran
	4/19/2023	V000254DELTA DENTAL INSURANCE COMPANY V000254DELTA DENTAL INSURANCE COMPANY		2,099.47	In Tran
	4/19/2023	V000254DELTA DENTAL INSURANCE COMPANY	122002200000200	150,467.61	In Trar
	4/19/2023	V000010ACCESS	122003390000286	336.94	In Trar
	4/20/2023 181	V000052ANTHEM BLUE CROSS OF CALIFORNIA		1,046,353.53 1,466,212.56	In Tran

From 03/16/2023

to 03/31/2023

ACWA Joint Powers Insurance Authority Claims Payment Detail Report

10 03/31/2023		023	Claims Fayment Detail	Kepon		
	<u>Check</u> Number	<u>Check</u> <u>Date</u>	<u>District</u> <u>Name</u>	<u>Claim</u> Date	Transaction Type	<u>Amount</u>
	2004549	03/16/2023	Vista Irrigation District	12/13/2022	Liability - Property Damage	29,267.61
	2004550	03/16/2023	Alameda CFC & WCD, Zone 7 Water Agency	04/01/2020	Defense Attorney	3,290.00
	2004551	03/16/2023	Alameda CFC & WCD, Zone 7 Water Agency	04/01/2020	Expense General	88.71
	2004552	03/16/2023	American River Flood Control District	02/02/2022	Defense Attorney	42.00
	2004553	03/16/2023	Panoche Water District	11/01/2016	Defense Attorney	462.00
	2004554	03/16/2023	Moulton Niguel Water District	06/01/2020	Defense Attorney	1,900.00
	2004555	03/16/2023	Merced Irrigation District	03/11/2023	Adjuster	373.75
	244282	03/16/2023	Santa Clarita Valley Water Agency	01/05/2022	Expert	11,801.97
	244283	03/16/2023	Rainbow Municipal Water District	08/09/2022	Liability - Property Damage?	109,147.08
	244284	03/16/2023	Tahoe City Public Utility District	02/01/2023	Property - District Property	28,912.59
	244285	03/16/2023	Crestline-Lake Arrowhead Water Agency	08/08/2022	Liability - Property Damage	10,580.00
	244286	03/16/2023	Rancho California Water District	07/04/2020	Expense General	4,375.00
	244287	03/16/2023	Rainbow Municipal Water District	08/09/2022	Liability - Property Damage	15,839.63
	244288	03/16/2023	Rainbow Municipal Water District	08/09/2022	Liability - Property Damage	15,839.63
	244289	03/16/2023	Merced Irrigation District	07/21/2022	Expense General	3,500.00
	244290	03/16/2023	Tuolumne Utilities District	01/12/2022	Liability - Property Damage	780.00
	244291	03/16/2023	Panoche Water District	11/01/2016	Expense General	708.75
	244292	03/16/2023	Bolinas Community Public Utility District	01/04/2023	Expert	5,238.86
	244293	03/16/2023	Rainbow Municipal Water District	08/09/2022	Liability - Property Damage	2,343.65
	244294	03/16/2023	Rainbow Municipal Water District	08/09/2022	Liability - Property Damage	11,462.82
	244295	03/16/2023	Rainbow Municipal Water District	08/09/2022	Liability - Property Damage	33,817.68
	244296	03/16/2023	Fallbrook Public Utility District	11/04/2022	Liability - Property Damage	8,182.09
	244297	03/16/2023	South Coast Water District	01/10/2022	TTD	2,197.86
	244298	03/16/2023	Alta Irrigation District	06/09/2022	Bill Review Fee	8.50
	244298	03/16/2023	San Bernardino Valley Municipal Water Distri	08/19/2022	Bill Review Fee	8.50
	244298	03/16/2023	San Bernardino Valley Municipal Water Distri	08/19/2022	Bill Review Fee	2.15
	244298	03/16/2023	Merced Irrigation District	01/24/2023	Bill Review Fee	8.50
	244299	03/16/2023	Alameda County Water District	01/25/2021	PPD	580.00
	244300	03/16/2023	Alameda County Water District	09/18/2022	TTD	2,859.46
	244301	03/16/2023	Tahoe City Public Utility District	05/08/2020	PPD	580.00
	244302	03/16/2023	Glenn-Colusa Irrigation District	06/21/2021	TTD	1,812.74
	244303	03/16/2023	Merced Irrigation District	10/29/2020	TTD	2,023.02
	244304	03/16/2023	Helix Water District	03/16/2022	TTD	3,299.38
	244305	03/16/2023	Glenn-Colusa Irrigation District	11/29/2021	TTD	1,536.00
	244306	03/16/2023	Mission Springs Water District	05/11/2021	PPD	580.00
	244307	03/16/2023	Mission Springs Water District	05/19/2021	PPD	580.00
	244308	03/16/2023	Valley Center Municipal Water District	09/12/2018	PPD	631.79
	244309	03/16/2023	Helix Water District	02/07/2023	TTD	1,783.38

to 03/31/2023

<u>Check</u> Number	<u>Check</u> <u>Date</u>	<u>District</u> <u>Name</u>	<u>Claim</u> Date	Transaction Type	<u>Amount</u>
244310	03/16/2023	Helix Water District	02/07/2023	TTD	382.15
2004556	03/20/2023	Yuba County Water Agency	05/08/2017	PPD	580.00
2004557	03/20/2023	Merced Irrigation District	09/15/2017	Defense Attorney	63.00
2004558	03/20/2023	Merced Irrigation District	09/15/2017	Expense General	228.65
2004559	03/20/2023	South Tahoe Public Utility District	07/28/2022	Adjuster	277.20
2004560	03/20/2023	Tulare Irrigation District	10/19/2011	Pharmacy	105.61
2004561	03/20/2023	Tulare Irrigation District	10/19/2011	Pharmacy	105.61
2004562	03/20/2023	Tulare Irrigation District	10/19/2011	Pharmacy	105.61
2004563	03/20/2023	Santa Clarita Valley Water Agency	06/01/2020	Defense Attorney	5,263.00
2004564	03/20/2023	Santa Clarita Valley Water Agency	06/01/2020	Expense General	28.40
244311	03/21/2023	Merced Irrigation District	03/11/2023	Appraiser	231.27
244312	03/21/2023	Merced Irrigation District	03/11/2023	Appraiser	344.31
244313	03/21/2023	Merced Irrigation District	03/11/2023	Appraiser	541.15
244314	03/21/2023	Merced Irrigation District	03/11/2023	Liability - Property Damage	5,447.06
244315	03/21/2023	Vista Irrigation District	12/13/2022	Liability - Property Damage	1,250.00
244316	03/21/2023	Vista Irrigation District	12/13/2022	Liability - Property Damage	1,250.00
244317	03/21/2023	Crestline-Lake Arrowhead Water Agency	08/08/2022	Liability - Property Damage	10,580.00
244318	03/21/2023	San Benito County Water District	11/05/2022	Adjuster	3,006.61
244319	03/21/2023	Sweetwater Authority	11/01/2022	Adjuster	1,656.70
244320	03/21/2023	Oakdale Irrigation District	08/07/2018	Defense Attorney	4,074.53
244321	03/21/2023	Orosi Public Utility District	12/24/2022	Property - District Property	5,263.47
244322	03/21/2023	Mission Springs Water District	02/28/2023	Liability - Property Damage	1,622.60
244323	03/21/2023	Panoche Water District	11/01/2016	Expense General	1,116.05
244324	03/21/2023	Santa Clarita Valley Water Agency	06/01/2020	Expense General	1,046.07
244325	03/21/2023	Santa Fe Irrigation District	10/15/2022	Medical, general	111.27
244326	03/21/2023	Woodbridge Irrigation District	01/24/2023	Medical, general	203.23
244327	03/21/2023	Helix Water District	08/19/2021	Physical therapy	217.12
244328	03/21/2023	Mission Springs Water District	01/25/2023	TTD	1,667.20
244329	03/21/2023	Sweetwater Authority	03/23/2019	Medical, general	141.11
244330	03/21/2023	El Dorado Irrigation District	02/09/2023	Medical, general	73.76
244331	03/21/2023	Vallecitos Water District	12/09/2022	Medical, general	197.64
244332	03/21/2023	Orange County Water District	02/28/2023	Medical, general	144.56
244333	03/21/2023	Orange County Water District	02/28/2023	Bill Review Fee	8.50
244333	03/21/2023	Orange County Water District	02/28/2023	Bill Review Fee	1.90
244333	03/21/2023	Helix Water District	01/09/2023	Bill Review Fee	8.50
244333	03/21/2023	El Dorado Irrigation District	02/09/2023	Bill Review Fee	8.50
244333	03/21/2023	El Dorado Irrigation District	02/09/2023	Bill Review Fee	15.05
244333	03/21/2023	Woodbridge Irrigation District	01/24/2023	Bill Review Fee	8.50
244333	03/21/2023	Woodbridge Irrigation District	01/24/2023	Bill Review Fee	8.97

to 03/31/2023

<u>Check</u> <u>Number</u>	<u>Check</u> <u>Date</u>	<u>District</u> <u>Name</u>	- <u>Claim</u> <u>Date</u>	Transaction Type	<u>Amount</u>
244333	03/21/2023	Helix Water District	02/07/2023	Bill Review Fee	8.50
244333	03/21/2023	Vallecitos Water District	12/09/2022	Bill Review Fee	8.50
244333	03/21/2023	Vallecitos Water District	12/09/2022	Bill Review Fee	2.60
244333	03/21/2023	Alameda County Water District	02/01/2023	Bill Review Fee	8.50
244333	03/21/2023	Rancho California Water District	01/23/2023	Bill Review Fee	8.50
244333	03/21/2023	Rancho California Water District	01/23/2023	Bill Review Fee	2.57
244333	03/21/2023	Alameda County Water District	02/01/2023	Bill Review Fee	8.50
244333	03/21/2023	Sweetwater Authority	01/19/2023	Bill Review Fee	8.50
244333	03/21/2023	Merced Irrigation District	01/24/2023	Bill Review Fee	8.50
244333	03/21/2023	Merced Irrigation District	01/24/2023	Bill Review Fee	21.56
244333	03/21/2023	Ramona Municipal Water District	01/23/2023	Bill Review Fee	8.50
244333	03/21/2023	Ramona Municipal Water District	01/23/2023	Bill Review Fee	29.24
244333	03/21/2023	Mission Springs Water District	01/24/2023	Bill Review Fee	8.50
244333	03/21/2023	Mission Springs Water District	01/24/2023	Bill Review Fee	2.52
244333	03/21/2023	Santa Fe Irrigation District	10/15/2022	Bill Review Fee	8.50
244333	03/21/2023	Santa Fe Irrigation District	10/15/2022	Bill Review Fee	19.18
244333	03/21/2023	Coastside County Water District	09/15/2022	Bill Review Fee	8.50
244333	03/21/2023	Coastside County Water District	09/15/2022	Bill Review Fee	4.15
244333	03/21/2023	Orange County Water District	10/03/2022	Bill Review Fee	8.50
244333	03/21/2023	Orange County Water District	10/03/2022	Bill Review Fee	0.02
244333	03/21/2023	Truckee Donner Public Utility District	08/29/2022	Bill Review Fee	8.50
244333	03/21/2023	San Bernardino Valley Municipal Water Distri	08/19/2022	Bill Review Fee	8.50
244333	03/21/2023	San Bernardino Valley Municipal Water Distri	08/19/2022	Bill Review Fee	1.84
244333	03/21/2023	Yorba Linda Water District	10/05/2021	Bill Review Fee	8.50
244333	03/21/2023	Yorba Linda Water District	10/05/2021	Bill Review Fee	22.69
244333	03/21/2023	Yorba Linda Water District	10/05/2021	Bill Review Fee	8.50
244333	03/21/2023	Yorba Linda Water District	10/05/2021	Bill Review Fee	22.69
244333	03/21/2023	Sweetwater Authority	07/13/2022	Bill Review Fee	8.50
244333	03/21/2023	Yorba Linda Water District	10/05/2021	Bill Review Fee	8.50
244333	03/21/2023	Yorba Linda Water District	10/05/2021	Bill Review Fee	22.69
244333	03/21/2023	Yorba Linda Water District	10/05/2021	Bill Review Fee	8.50
244333	03/21/2023	Yorba Linda Water District	10/05/2021	Bill Review Fee	22.69
244333	03/21/2023	Sweetwater Authority	01/19/2023	Bill Review Fee	8.50
244333	03/21/2023	Sweetwater Authority	01/19/2023	Bill Review Fee	10.24
244333	03/21/2023	Banta Carbona Irrigation District	12/05/2022	Bill Review Fee	8.50
244333	03/21/2023	Banta Carbona Irrigation District	12/05/2022	Bill Review Fee	14.21
244333	03/21/2023	Sweetwater Authority	11/15/2022	Bill Review Fee	8.50
244333	03/21/2023	Sweetwater Authority	11/15/2022	Bill Review Fee	8.50
244333	03/21/2023	Sweetwater Authority	11/15/2022	Bill Review Fee	11.68

to 03/31/2023

<u>Check</u>	<u>Check</u>	<u>District</u>	<u>Claim</u>		. .
<u>Number</u>	<u>Date</u>	Name	Date	Transaction Type	<u>Amount</u>
244333	03/21/2023	Sweetwater Authority	11/15/2022	Bill Review Fee	8.50
244333	03/21/2023	Sweetwater Authority	11/15/2022	Bill Review Fee	10.54
244333	03/21/2023	Merced Irrigation District	10/27/2022	Bill Review Fee	8.50
244333	03/21/2023	Merced Irrigation District	10/27/2022	Bill Review Fee	20.31
244333	03/21/2023	Water Employee Services Authority	10/26/2022	Bill Review Fee	8.50
244333	03/21/2023	Water Employee Services Authority	10/26/2022	Bill Review Fee	9.45
244333	03/21/2023	Water Employee Services Authority	10/26/2022	Bill Review Fee	8.50
244333	03/21/2023	Water Employee Services Authority	10/26/2022	Bill Review Fee	9.45
244333	03/21/2023	Sweetwater Authority	03/23/2019	Bill Review Fee	8.50
244333	03/21/2023	Sweetwater Authority	03/23/2019	Bill Review Fee	2.66
244333	03/21/2023	Walnut Valley Water District	12/26/2019	Bill Review Fee	8.50
244333	03/21/2023	Walnut Valley Water District	12/26/2019	Bill Review Fee	35.61
244333	03/21/2023	Tahoe City Public Utility District	05/08/2020	Bill Review Fee	8.50
244333	03/21/2023	Tahoe City Public Utility District	05/08/2020	Bill Review Fee	2.15
244333	03/21/2023	Mesa Water District	07/30/2020	Bill Review Fee	8.50
244333	03/21/2023	Mesa Water District	07/30/2020	Bill Review Fee	22.69
244333	03/21/2023	Clearlake Oaks County Water District	01/12/2015	Bill Review Fee	8.50
244333	03/21/2023	Vallecitos Water District	01/19/2011	Bill Review Fee	8.50
244333	03/21/2023	Stockton-East Water District	02/28/2004	Bill Review Fee	8.50
244333	03/21/2023	San Luis Water District	08/09/2013	Bill Review Fee	8.50
244333	03/21/2023	San Luis Water District	08/09/2013	Bill Review Fee	2.85
244333	03/21/2023	Helix Water District	08/19/2021	Bill Review Fee	8.50
244333	03/21/2023	Helix Water District	08/19/2021	Bill Review Fee	18.09
244333	03/21/2023	El Toro Water District	11/24/2021	Bill Review Fee	8.50
244333	03/21/2023	El Toro Water District	11/24/2021	Bill Review Fee	24.01
244333	03/21/2023	Glenn-Colusa Irrigation District	11/29/2021	Bill Review Fee	8.50
244333	03/21/2023	Glenn-Colusa Irrigation District	11/29/2021	Bill Review Fee	6.38
244333	03/21/2023	South Coast Water District	01/10/2022	Bill Review Fee	8.50
244333	03/21/2023	South Coast Water District	01/10/2022	Bill Review Fee	157.89
244333	03/21/2023	South Coast Water District	01/10/2022	Bill Review Fee	8.50
244333	03/21/2023	South Coast Water District	01/10/2022	Bill Review Fee	6.52
244333	03/21/2023	Santa Clarita Valley Water Agency	03/01/2022	Bill Review Fee	8.50
244333	03/21/2023	Santa Clarita Valley Water Agency	03/01/2022	Bill Review Fee	1.54
244333	03/21/2023	Santa Clarita Valley Water Agency	03/01/2022	Bill Review Fee	8.50
244333	03/21/2023	Helix Water District	03/16/2022	Bill Review Fee	8.50
244333	03/21/2023	Helix Water District	03/16/2022	Bill Review Fee	20.02
244333	03/21/2023	Calaveras County Water District	05/04/2022	Bill Review Fee	8.50
244333	03/21/2023	Calaveras County Water District	05/04/2022	Bill Review Fee	0.20
244333	03/21/2023	East Contra Costa Irrigation District	03/03/2022	Bill Review Fee	8.50
					0.00

to 03/31/2023

<u>Check</u> Number	<u>Check</u> <u>Date</u>	<u>District</u> <u>Name</u>	- <u>Claim</u> Date	Transaction Type	<u>Amount</u>
244333	03/21/2023	East Contra Costa Irrigation District	03/03/2022	Bill Review Fee	2.60
244333	03/21/2023	South Tahoe Public Utility District	06/16/2021	Bill Review Fee	8.50
244333	03/21/2023	Orange County Water District	01/28/2021	Bill Review Fee	8.50
244333	03/21/2023	Orange County Water District	01/28/2021	Bill Review Fee	10.54
244333	03/21/2023	Mid-Peninsula Water District	03/19/2021	Bill Review Fee	8.50
244333	03/21/2023	Mid-Peninsula Water District	03/19/2021	Bill Review Fee	5.70
244334	03/21/2023	Fair Oaks Water District	04/26/2018	VR Voucher	500.00
244335	03/21/2023	Mission Springs Water District	01/24/2023	Medical, general	191.23
244336	03/21/2023	Water Employee Services Authority	10/26/2022	Physical therapy	113.42
244337	03/21/2023	Water Employee Services Authority	10/26/2022	Physical therapy	113.42
244338	03/21/2023	Orange County Water District	10/03/2022	Medical, general	104.50
244339	03/21/2023	East Contra Costa Irrigation District	03/03/2022	Physical therapy	246.84
244340	03/21/2023	Yolo County Flood Control & Water Conserva	11/21/1991	Life pension	84.00
244341	03/21/2023	Helix Water District	03/16/2022	Diagnostics	453.83
244342	03/21/2023	Walnut Valley Water District	12/26/2019	Medical, general	199.77
244343	03/21/2023	East Contra Costa Irrigation District	03/03/2022	TTD	2,545.74
244344	03/21/2023	Sweetwater Authority	11/15/2022	Medical, general	238.85
244345	03/21/2023	Sweetwater Authority	11/15/2022	Medical, general	264.75
244346	03/21/2023	Calaveras County Water District	05/04/2022	Medical, general	100.19
244347	03/21/2023	Sweetwater Authority	01/19/2023	Physical therapy	122.85
244348	03/21/2023	Merced Irrigation District	01/24/2023	Medical, general	1,059.23
244349	03/21/2023	El Toro Water District	06/22/2015	Mileage	8.12
244350	03/21/2023	Thermalito Water & Sewer District	03/01/2023	Pharmacy	8.41
244351	03/21/2023	Coastside County Water District	09/15/2022	Medical, general	314.94
244352	03/21/2023	Rancho California Water District	01/23/2023	Medical, general	136.47
244353	03/21/2023	Orange County Water District	01/28/2021	Medical, general	168.65
244354	03/21/2023	Ramona Municipal Water District	01/23/2023	Medical, general	80.63
244355	03/21/2023	Sweetwater Authority	12/07/2022	Physical therapy	12.96
244356	03/21/2023	Otay Water District	01/01/2023	Physical therapy	12.86
244357	03/21/2023	Sweetwater Authority	01/04/2023	Physical therapy	5.57
244358	03/21/2023	Sweetwater Authority	01/04/2023	Physical therapy	5.57
244359	03/21/2023	Sweetwater Authority	01/04/2023	Physical therapy	5.57
244360	03/21/2023	Glenn-Colusa Irrigation District	11/29/2021	Physical therapy	144.47
244361	03/21/2023	Banta Carbona Irrigation District	12/05/2022	Medical, general	88.28
244362	03/21/2023	San Luis Water District	08/09/2013	Medical, general	151.63
244363	03/21/2023	Mid-Peninsula Water District	03/19/2021	Medical, general	205.02
244364	03/21/2023	El Toro Water District	11/24/2021	Medical, general	114.76
244365	03/21/2023	Merced Irrigation District	10/27/2022	Medical, general	112.26
244366	03/21/2023	Merced Irrigation District	01/24/2023	Medical, general	112.79

From 03/16/2 to 03/31/2		ACWA Joint Powers Insurance Claims Payment Detail	•	Sorted By C	heck Date
<u>Check</u> <u>Number</u>	<u>Check</u> <u>Date</u>	District Name	<u>Claim</u> Date	Transaction Type	<u>Amount</u>
244367	03/21/2023	San Bernardino Valley Municipal Water Distri	08/19/2022	Medical, general	277.73
244368	03/21/2023	San Bernardino Valley Municipal Water Distri	08/19/2022	Medical, general	237.67
244369	03/21/2023	Helix Water District	01/09/2023	Medical, general	212.75
244370	03/21/2023	South Tahoe Public Utility District	06/16/2021	Anesthesiologist	264.59
244371	03/21/2023	Yorba Linda Water District	10/05/2021	Medical, general	114.23
244372	03/21/2023	Yorba Linda Water District	10/05/2021	Medical, general	114.23
244373	03/21/2023	Yorba Linda Water District	10/05/2021	Medical, general	114.23
244374	03/21/2023	Yorba Linda Water District	10/05/2021	Medical, general	114.23
244375	03/21/2023	Truckee Donner Public Utility District	08/29/2022	Diagnostics	305.06
244376	03/21/2023	Tahoe City Public Utility District	05/08/2020	Medical, general	163.41
244377	03/21/2023	Mesa Water District	07/30/2020	Medical, general	114.23
244378	03/21/2023	South Coast Water District	01/10/2022	Medical, general	44.04
244379	03/21/2023	Santa Clarita Valley Water Agency	03/01/2022	Physical therapy	145.79
244380	03/21/2023	South Tahoe Public Utility District	06/25/2019	PPD	580.00
244381	03/21/2023	Orange County Water District	03/09/2023	TTD	1,203.20
2004565	03/22/2023	Vista Irrigation District	12/13/2022	Liability - Property Damage	2,421.87
2004566	03/22/2023	Bodega Bay Public Utility District	10/25/2022	Defense Attorney	225.50
2004567	03/22/2023	Rancho California Water District	07/04/2020	Defense Attorney	15,352.00
2004568	03/22/2023	Rancho California Water District	07/04/2020	Expense General	1,491.25
2004569	03/22/2023	El Toro Water District	08/07/2018	Defense Attorney	2,565.00
2004570	03/22/2023	El Toro Water District	08/07/2018	Expense General	33.80
2004571	03/22/2023	Chino Basin Water Conservation District	01/24/2019	Defense Attorney	399.00
2004572	03/22/2023	Foothill Municipal Water District	04/21/2019	Defense Attorney	1,007.00
2004573	03/22/2023	Ramona Municipal Water District	04/10/2013	Legal (Defense)	1,798.07
2004574	03/22/2023	Elsinore Valley Municipal Water District	05/05/2014	Pharmacy	54.91
2004575	03/22/2023	Rancho California Water District	03/18/2008	Pharmacy	42.79
2004576	03/22/2023	Bard Water District	08/20/2012	Pharmacy	391.34
2004577	03/22/2023	Laguna Beach County Water District	11/30/2020	Pharmacy	1,803.04
244382	03/22/2023	Foothill Municipal Water District	04/21/2019	Expense General	8,000.00
244383	03/22/2023	Oakdale Irrigation District	08/04/2022	Liability - Property Damage	59,860.00
244384	03/22/2023	Glenn-Colusa Irrigation District	03/01/2023	Property - District Property	22,156.96
244385	03/22/2023	Panoche Water District	02/03/2023	Medical, general	73.76
244386	03/22/2023	Bard Water District	08/20/2012	Medical, general	98.27
244387	03/22/2023	Bard Water District	08/20/2012	Bill Review Fee	8.50
244387	03/22/2023	Bard Water District	08/20/2012	Bill Review Fee	26.20
244387	03/22/2023	Orange County Water District	10/10/2017	Bill Review Fee	8.50
244387	03/22/2023	Orange County Water District	10/10/2017	Bill Review Fee	1.49
244387	03/22/2023	Orange County Water District	01/28/2021	Bill Review Fee	8.50
044007	02/22/2022	Orange County Water District	01/00/0001	Bill Doviour Foo	20.40

Orange County Water District

244387

03/22/2023

29.49

01/28/2021 Bill Review Fee

to 03/31/2023

<u>Check</u>	<u>Check</u>	District Name	Claim	Troncestics Tyme	A
Number	<u>Date</u>	<u>Name</u>	<u>Date</u>	Transaction Type	<u>Amount</u>
244387	03/22/2023	Panoche Water District	02/03/2023	Bill Review Fee	8.50
244387	03/22/2023	Panoche Water District	02/03/2023	Bill Review Fee	16.56
244387	03/22/2023	Walnut Valley Water District	01/19/2023	Bill Review Fee	8.50
244387	03/22/2023	Walnut Valley Water District	01/19/2023	Bill Review Fee	1.77
244387	03/22/2023	San Bernardino Valley Municipal Water Distri		Bill Review Fee	8.50
244387	03/22/2023	San Bernardino Valley Municipal Water Distri		Bill Review Fee	1.84
244387	03/22/2023	Yuba County Water Agency	06/10/2022	Bill Review Fee	8.50
244387	03/22/2023	Yuba County Water Agency	06/10/2022	Bill Review Fee	9.34
244387	03/22/2023	Yuba County Water Agency	06/10/2022	Bill Review Fee	8.50
244387	03/22/2023	Yuba County Water Agency	06/10/2022	Bill Review Fee	3.09
244387	03/22/2023	Alameda County Water District	09/18/2022	Bill Review Fee	8.50
244387	03/22/2023	Alameda County Water District	09/18/2022	Bill Review Fee	3.99
244387	03/22/2023	Desert Water Agency	01/03/2023	Bill Review Fee	8.50
244387	03/22/2023	Desert Water Agency	01/03/2023	Bill Review Fee	18.74
244388	03/22/2023	Otay Water District	03/29/2021	Photocopy	75.00
244389	03/22/2023	Santa Clarita Valley Water Agency	03/01/2022	Surgery Costs	2,394.25
244390	03/22/2023	Vallecitos Water District	01/19/2011	Surgery Costs	1,141.62
244391	03/22/2023	South Coast Water District	01/10/2022	Hospital (Outpatient)	11,999.62
244392	03/22/2023	Alameda County Water District	09/18/2022	Medical, general	211.85
244393	03/22/2023	Desert Water Agency	01/03/2023	Medical, general	86.10
244394	03/22/2023	Yuba County Water Agency	06/10/2022	Physical therapy	69.95
244395	03/22/2023	Yuba County Water Agency	06/10/2022	Physical therapy	75.00
244396	03/22/2023	San Bernardino Valley Municipal Water Distri	08/19/2022	Medical, general	237.67
244397	03/22/2023	Orange County Water District	10/10/2017	Medical, general	192.64
244398	03/22/2023	Walnut Valley Water District	01/19/2023	Medical, general	229.00
244399	03/22/2023	Helix Water District	02/07/2023	Medical, general	239.00
244400	03/22/2023	Sweetwater Authority	01/19/2023	Medical, general	129.63
244401	03/22/2023	Sweetwater Authority	07/13/2022	Medical, general	253.12
244402	03/22/2023	Sweetwater Authority	11/15/2022	Medical, general	199.00
244403	03/22/2023	Orange County Water District	01/28/2021	Medical, general	202.85
244404	03/22/2023	Alameda County Water District	02/01/2023	Medical, general	13.00
244405	03/22/2023	Alameda County Water District	02/01/2023	Medical, general	104.22
244406	03/23/2023	La Habra Heights County Water District	10/25/2022	Adjuster	2,054.20
244407	03/23/2023	Woodbridge Irrigation District	01/24/2023	Medical, general	139.49
244408	03/23/2023	South Coast Water District	01/10/2022	Anesthesiologist	422.24
244409	03/23/2023	Buena Vista Water Storage District	02/18/2023	TTD	470.56
244410	03/23/2023	Goleta Water District	01/11/2023	TTD	2,313.07
244411	03/23/2023	Vallecitos Water District	06/15/2022	Medical, general	197.64
244412	03/23/2023	Mesa Water District	10/06/2021	Medical, general	144.56

to 03/31/2023

<u>Check</u> <u>Number</u>	<u>Check</u> <u>Date</u>	<u>District</u> <u>Name</u>	<u>Claim</u> Date	Transaction Type	<u>Amount</u>
244413	03/23/2023	Vallecitos Water District	12/09/2022	Medical, general	197.64
244414	03/23/2023	Vallecitos Water District	12/09/2022	Bill Review Fee	8.50
244414	03/23/2023	Vallecitos Water District	12/09/2022	Bill Review Fee	2.60
244414	03/23/2023	Merced Irrigation District	01/26/2023	Bill Review Fee	8.50
244414	03/23/2023	Merced Irrigation District	01/26/2023	Bill Review Fee	21.56
244414	03/23/2023	Woodbridge Irrigation District	01/24/2023	Bill Review Fee	8.50
244414	03/23/2023	Woodbridge Irrigation District	01/24/2023	Bill Review Fee	11.25
244414	03/23/2023	Santa Fe Irrigation District	10/15/2022	Bill Review Fee	8.50
244414	03/23/2023	Santa Fe Irrigation District	10/15/2022	Bill Review Fee	5.05
244414	03/23/2023	Otay Water District	01/01/2023	Bill Review Fee	8.50
244414	03/23/2023	San Dieguito Water District	10/04/2022	Bill Review Fee	8.50
244414	03/23/2023	Mesa Water District	10/06/2021	Bill Review Fee	8.50
244414	03/23/2023	Mesa Water District	10/06/2021	Bill Review Fee	1.90
244414	03/23/2023	South Coast Water District	01/10/2022	Bill Review Fee	8.50
244414	03/23/2023	South Coast Water District	01/10/2022	Bill Review Fee	1.72
244414	03/23/2023	Vallecitos Water District	06/15/2022	Bill Review Fee	8.50
244414	03/23/2023	Vallecitos Water District	06/15/2022	Bill Review Fee	2.60
244414	03/23/2023	Clearlake Oaks County Water District	01/12/2015	Bill Review Fee	8.50
244414	03/23/2023	Patterson Irrigation District	08/09/2012	Bill Review Fee	8.50
244414	03/23/2023	East Contra Costa Irrigation District	10/05/2020	Bill Review Fee	8.50
244414	03/23/2023	East Contra Costa Irrigation District	10/05/2020	Bill Review Fee	3.52
244414	03/23/2023	East Contra Costa Irrigation District	10/05/2020	Bill Review Fee	8.50
244414	03/23/2023	East Contra Costa Irrigation District	10/05/2020	Bill Review Fee	3.99
244415	03/23/2023	San Dieguito Water District	10/04/2022	Pharmacy	35.80
244416	03/23/2023	East Contra Costa Irrigation District	10/05/2020	Medical, general	211.85
244417	03/23/2023	East Contra Costa Irrigation District	10/05/2020	Chiropractor	187.18
244418	03/23/2023	Patterson Irrigation District	08/09/2012	Medical Interpreter	90.00
244419	03/23/2023	Santa Fe Irrigation District	10/15/2022	Physical therapy	143.16
244420	03/23/2023	Merced Irrigation District	01/26/2023	Medical, general	112.79
244421	03/23/2023	Otay Water District	01/01/2023	Medical, general	177.50
244422	03/23/2023	Clearlake Oaks County Water District	01/12/2015	Physical therapy	248.29
244423	03/23/2023	Alameda County Water District	03/19/2021	PPD	580.00
2004578	03/27/2023	Helix Water District	07/23/2019	PPD	580.00
2004579	03/27/2023	Mesa Water District	10/31/2012	Life pension	272.22
2004580	03/27/2023	Vallecitos Water District	08/29/2021	Defense Attorney	2,500.00
2004581	03/27/2023	Vallecitos Water District	08/29/2021	Expense General	23.63
2004582	03/27/2023	Santa Clarita Valley Water Agency	08/13/2020	Defense Attorney	171.00
2004583	03/27/2023	Cucamonga Valley Water District	06/10/2021	Defense Attorney	1,349.00
2004584	03/27/2023	Otay Water District	08/04/2021	Defense Attorney	325.25

to 03/31/2023

<u>Check</u> Number	<u>Check</u> Date	<u>District</u> <u>Name</u>	- <u>Claim</u> Date	Transaction Type	<u>Amount</u>
2004585	03/27/2023	Vista Irrigation District	02/04/2019	Legal (Defense)	769.75
2004586	03/27/2023	Desert Water Agency	08/22/2020	Legal (Defense)	425.35
2004587	03/27/2023	Bard Water District	08/20/2012	Legal (Defense)	64.50
2004588	03/27/2023	Ramona Municipal Water District	10/03/2017	Legal (Defense)	64.50
2004589	03/27/2023	Vallecitos Water District	10/15/2020	Legal (Defense)	64.50
2004590	03/27/2023	Helix Water District	07/27/2022	Legal (Defense)	1,400.25
2004591	03/27/2023	Twentynine Palms Water District	02/09/2021	Legal (Defense)	473.00
2004592	03/27/2023	Water Employee Services Authority	12/10/2018	Legal (Defense)	86.00
2004593	03/27/2023	Sweetwater Authority	06/30/2020	Legal (Defense)	332.23
2004594	03/27/2023	Vallecitos Water District	01/14/2016	Legal (Defense)	86.50
2004595	03/27/2023	Walnut Valley Water District	12/26/2019	Legal (Defense)	107.50
2004596	03/27/2023	Vallecitos Water District	06/15/2022	Legal (Defense)	430.00
2004597	03/27/2023	Ramona Municipal Water District	05/05/2022	Legal (Defense)	661.25
2004598	03/27/2023	Las Virgenes Municipal Water District	09/18/2019	Legal (Defense)	231.60
2004599	03/27/2023	Solano Irrigation District	02/09/2012	Pharmacy	17.93
2004600	03/27/2023	Kaweah Delta Water Conservation District	10/07/2014	Pharmacy	18.95
2004601	03/27/2023	San Luis Water District	09/04/2020	Pharmacy	10.83
2004602	03/27/2023	South Coast Water District	01/10/2022	Pharmacy	15.02
2004603	03/27/2023	Helix Water District	03/14/2023	Pharmacy	9.04
244424	03/28/2023	Ramona Municipal Water District	11/28/2022	Appraiser	212.25
244425	03/28/2023	Lower Tule River Irrigation District	03/18/2023	Appraiser	342.65
244426	03/28/2023	South Coast Water District	03/05/2023	Liability - Property Damage	1,290.12
244427	03/28/2023	Palmdale Water District	12/21/2022	Liability - Property Damage	2,105.75
244428	03/28/2023	Circle Oaks County Water District	02/27/2023	Property - District Property	10,667.46
244429	03/28/2023	Orange County Water District	02/15/2023	Liability - Property Damage	7,155.46
244430	03/28/2023	Rancho California Water District	07/04/2020	Expense General	108.00
244431	03/28/2023	Rancho California Water District	07/04/2020	Expense General	145.00
244432	03/28/2023	Rancho California Water District	07/04/2020	Expense General	428.81
244433	03/28/2023	Rancho California Water District	07/04/2020	Expense General	95.00
244434	03/28/2023	Rancho California Water District	07/04/2020	Expense General	77.00
244435	03/28/2023	Rancho California Water District	07/04/2020	Expense General	77.00
244436	03/28/2023	Rancho California Water District	07/04/2020	Expense General	40.00
244437	03/28/2023	Rancho California Water District	07/04/2020	Expense General	50.00
244438	03/28/2023	Rancho California Water District	07/04/2020	Expense General	50.00
244439	03/28/2023	Rancho California Water District	07/04/2020	Expense General	160.00
244440	03/28/2023	Rancho California Water District	07/04/2020	Expense General	77.00
244441	03/28/2023	Fresno Metropolitan Flood Control District	04/12/2022	Property - District Property	1,515.38
244442	03/28/2023	Fresno Metropolitan Flood Control District	01/11/2023	Property - District Property	497.00
244443	03/28/2023	Fresno Metropolitan Flood Control District	11/29/2022	Property - District Property	249.00

to 03/31/2023

<u>Check</u> <u>Number</u>	<u>Check</u> <u>Date</u>	<u>District</u> <u>Name</u>	<u>Claim</u> Date	Transaction Type	<u>Amount</u>
244444	03/28/2023	Fresno Metropolitan Flood Control District	02/10/2023	Property - District Property	4,113.00
244445	03/28/2023	South Coast Water District	01/23/2023	Physical therapy	156.77
244446	03/28/2023	South Coast Water District	01/23/2023	Physical therapy	156.77
244447	03/28/2023	South Coast Water District	01/23/2023	Physical therapy	156.77
244448	03/28/2023	South Coast Water District	01/23/2023	Physical therapy	156.77
244449	03/28/2023	South Coast Water District	01/23/2023	Physical therapy	160.67
244450	03/28/2023	Mission Springs Water District	01/24/2023	Physical therapy	142.02
244451	03/28/2023	Mission Springs Water District	01/24/2023	Physical therapy	260.62
244452	03/28/2023	Mission Springs Water District	09/28/2022	Chiropractor	245.88
244453	03/28/2023	Panoche Water District	08/17/2019	Photocopy	258.07
244454	03/28/2023	Sweetwater Authority	03/23/2019	Photocopy	241.15
244455	03/28/2023	Sweetwater Authority	03/23/2019	Photocopy	241.21
244456	03/28/2023	Sweetwater Authority	03/23/2019	Photocopy	240.88
244457	03/28/2023	Patterson Irrigation District	08/09/2012	Medical, general	118.16
244458	03/28/2023	Tahoe City Public Utility District	05/08/2020	Hospital (Outpatient)	1,120.49
244459	03/28/2023	South Tahoe Public Utility District	06/16/2021	Laboratory fee	43.79
244460	03/28/2023	South Tahoe Public Utility District	08/21/2020	Physical therapy	76.29
244461	03/28/2023	Vista Irrigation District	06/07/2019	VR Voucher	500.00
244462	03/28/2023	Tahoe City Public Utility District	08/11/2020	Medical, general	177.26
244463	03/28/2023	Central Coast Water Authority	10/12/2022	Medical, general	315.09
244464	03/28/2023	Orange County Water District	02/28/2023	Medical, general	144.56
244465	03/28/2023	Central Coast Water Authority	10/12/2022	Medical, general	223.14
244466	03/28/2023	Orange County Water District	02/28/2023	Medical, general	430.14
244467	03/28/2023	Orange County Water District	02/28/2023	Physical therapy	323.89
244468	03/28/2023	Glenn-Colusa Irrigation District	10/19/2021	Medical, general	172.75
244469	03/28/2023	Glenn-Colusa Irrigation District	10/19/2021	Bill Review Fee	8.50
244469	03/28/2023	Glenn-Colusa Irrigation District	10/19/2021	Bill Review Fee	7.62
244469	03/28/2023	Helix Water District	03/16/2022	Bill Review Fee	8.50
244469	03/28/2023	Helix Water District	03/16/2022	Bill Review Fee	15.86
244469	03/28/2023	South Tahoe Public Utility District	06/16/2021	Bill Review Fee	8.50
244469	03/28/2023	South Tahoe Public Utility District	06/16/2021	Bill Review Fee	9.05
244469	03/28/2023	South Coast Water District	02/10/2021	Bill Review Fee	8.50
244469	03/28/2023	South Coast Water District	02/10/2021	Bill Review Fee	39.00
244469	03/28/2023	Tahoe City Public Utility District	08/11/2020	Bill Review Fee	23.27
244469	03/28/2023	Tahoe City Public Utility District	05/08/2020	Bill Review Fee	8.50
244469	03/28/2023	Tahoe City Public Utility District	05/08/2020	Bill Review Fee	4.57
244469	03/28/2023	Panoche Water District	08/17/2019	Bill Review Fee	8.50
244469	03/28/2023	South Tahoe Public Utility District	08/21/2020	Bill Review Fee	8.50
244469	03/28/2023	South Tahoe Public Utility District	08/21/2020	Bill Review Fee	0.31

to 03/31/2023

<u>Check</u> Number	<u>Check</u> Date	<u>District</u> <u>Name</u>	- <u>Claim</u> Date	Transaction Type	<u>Amount</u>
244469	03/28/2023	Water Employee Services Authority	12/10/2018	Bill Review Fee	8.50
244469	03/28/2023	Water Employee Services Authority	12/10/2018	Bill Review Fee	3.07
244469	03/28/2023	Patterson Irrigation District	08/09/2012	Bill Review Fee	8.50
244469	03/28/2023	Patterson Irrigation District	08/09/2012	Bill Review Fee	25.00
244469	03/28/2023	San Luis Water District	08/09/2013	Bill Review Fee	8.50
244469	03/28/2023	San Luis Water District	08/09/2013	Bill Review Fee	1.70
244469	03/28/2023	Stockton-East Water District	02/28/2004	Bill Review Fee	8.50
244469	03/28/2023	Stockton-East Water District	02/28/2004	Bill Review Fee	3.00
244469	03/28/2023	Stockton-East Water District	02/28/2004	Bill Review Fee	8.50
244469	03/28/2023	Elsinore Valley Municipal Water District	10/06/2015	Bill Review Fee	8.50
244469	03/28/2023	Elsinore Valley Municipal Water District	10/06/2015	Bill Review Fee	14.62
244469	03/28/2023	Clearlake Oaks County Water District	01/12/2015	Bill Review Fee	8.50
244469	03/28/2023	Clearlake Oaks County Water District	01/12/2015	Bill Review Fee	88.48
244469	03/28/2023	Orange County Water District	02/28/2023	Bill Review Fee	8.50
244469	03/28/2023	Orange County Water District	02/28/2023	Bill Review Fee	4.26
244469	03/28/2023	Fallbrook Public Utility District	03/06/2023	Bill Review Fee	8.50
244469	03/28/2023	Fallbrook Public Utility District	03/06/2023	Bill Review Fee	5.73
244469	03/28/2023	Orange County Water District	02/28/2023	Bill Review Fee	8.50
244469	03/28/2023	Orange County Water District	02/28/2023	Bill Review Fee	5.66
244469	03/28/2023	Orange County Water District	02/28/2023	Bill Review Fee	8.50
244469	03/28/2023	Orange County Water District	02/28/2023	Bill Review Fee	1.90
244469	03/28/2023	Helix Water District	02/07/2023	Bill Review Fee	8.50
244469	03/28/2023	Walnut Valley Water District	01/19/2023	Bill Review Fee	8.50
244469	03/28/2023	Walnut Valley Water District	01/19/2023	Bill Review Fee	15.13
244469	03/28/2023	Sweetwater Authority	01/19/2023	Bill Review Fee	8.50
244469	03/28/2023	Central Coast Water Authority	10/12/2022	Bill Review Fee	8.50
244469	03/28/2023	Central Coast Water Authority	10/12/2022	Bill Review Fee	2.94
244469	03/28/2023	Central Coast Water Authority	10/12/2022	Bill Review Fee	8.50
244469	03/28/2023	Central Coast Water Authority	10/12/2022	Bill Review Fee	4.15
244469	03/28/2023	Helix Water District	07/27/2022	Bill Review Fee	8.50
244469	03/28/2023	Helix Water District	07/27/2022	Bill Review Fee	5.69
244469	03/28/2023	Vallecitos Water District	06/15/2022	Bill Review Fee	8.50
244469	03/28/2023	Vallecitos Water District	06/15/2022	Bill Review Fee	37.10
244469	03/28/2023	Tahoe City Public Utility District	07/11/2022	Bill Review Fee	18.58
244469	03/28/2023	Las Virgenes Municipal Water District	07/13/2022	Bill Review Fee	8.50
244469	03/28/2023	Las Virgenes Municipal Water District	07/13/2022	Bill Review Fee	23.70
244469	03/28/2023	Tahoe City Public Utility District	07/11/2022	Bill Review Fee	18.58
244469	03/28/2023	Tahoe City Public Utility District	07/11/2022	Bill Review Fee	18.58
244470	03/28/2023	South Tahoe Public Utility District	08/21/2020	TTD	2,598.86

to 03/31/2023

<u>Check</u> Number	<u>Check</u> <u>Date</u>	District Name	<u>Claim</u> Date	Transaction Type	<u>Amount</u>
244471	03/28/2023	South Tahoe Public Utility District	06/16/2021	TTD	2,712.62
244472	03/28/2023	Mission Springs Water District	01/25/2023	Legal (Defense)	514.49
244473	03/28/2023	San Luis & Delta-Mendota Water Authority	02/10/2020	Legal (Defense)	476.38
244474	03/28/2023	Yorba Linda Water District	09/09/2019	Legal (Defense)	133.39
244475	03/28/2023	Carpinteria Valley Water District	03/19/2018	Legal (Defense)	38.11
244476	03/28/2023	Palmdale Water District	01/27/2023	Legal (Defense)	666.93
244477	03/28/2023	Mission Springs Water District	08/21/2011	Legal (Defense)	438.27
244478	03/28/2023	South Coast Water District	02/10/2021	Legal (Defense)	266.77
244479	03/28/2023	Laguna Beach County Water District	10/29/2019	Legal (Defense)	38.11
244480	03/28/2023	Elsinore Valley Municipal Water District	05/05/2014	Legal (Defense)	495.43
244481	03/28/2023	Carmichael Water District	12/12/2019	Legal (Defense)	419.21
244482	03/28/2023	Tahoe City Public Utility District	08/11/2020	Legal (Defense)	476.38
244483	03/28/2023	Clearlake Oaks County Water District	12/11/2020	Legal (Defense)	171.50
244484	03/28/2023	Mid-Peninsula Water District	03/19/2021	Legal (Defense)	857.48
244485	03/28/2023	Mid-Peninsula Water District	03/19/2021	Legal (Defense)	743.15
244486	03/28/2023	Tuolumne Utilities District	11/02/2020	Legal (Defense)	152.44
244487	03/28/2023	San Luis & Delta-Mendota Water Authority	03/28/2019	Legal (Defense)	114.33
244488	03/28/2023	Panoche Water District	08/17/2019	Legal (Defense)	247.72
244489	03/28/2023	El Toro Water District	06/22/2015	Legal (Defense)	19.06
244490	03/28/2023	Consolidated Irrigation District	09/23/2021	Legal (Defense)	971.81
244491	03/28/2023	Soquel Creek Water District	11/16/2020	Legal (Defense)	362.05
244492	03/28/2023	Glenn-Colusa Irrigation District	10/19/2021	Legal (Defense)	190.55
244493	03/28/2023	Paradise Irrigation District	05/11/1993	Legal (Defense)	76.22
244494	03/28/2023	Merced Irrigation District	04/21/2020	Legal (Defense)	19.06
244495	03/28/2023	Merced Irrigation District	04/21/2020	Legal (Defense)	438.27
244496	03/28/2023	Mission Springs Water District	05/11/2021	Legal (Defense)	400.16
244497	03/28/2023	Palmdale Water District	10/31/2021	Legal (Defense)	647.87
244498	03/28/2023	Merced Irrigation District	10/27/2022	Mileage	90.39
244499	03/28/2023	San Luis Water District	08/09/2013	DME Supplies	76.43
244500	03/28/2023	Tuolumne Utilities District	11/02/2020	Med/Legal evaluation	650.00
244501	03/28/2023	Las Virgenes Municipal Water District	07/13/2022	Medical, general	187.03
244502	03/28/2023	Mission Springs Water District	01/25/2023	Investigation/Subrosa	3,784.06
244503	03/28/2023	Sweetwater Authority	01/04/2023	Mileage	67.73
244504	03/28/2023	Ramona Municipal Water District	10/03/2017	Med/Legal evaluation	2,630.00
244505	03/28/2023	South Coast Water District	01/23/2023	Mileage	108.83
244506	03/28/2023	Water Employee Services Authority	12/10/2018	Medical, general	82.23
244507	03/28/2023	Alameda County Water District	03/16/2023	TTD	231.31
244508	03/28/2023	Alameda County Water District	03/16/2023	TTD	231.31
244509	03/28/2023	Stockton-East Water District	02/28/2004	Medical, general	159.47

to 03/31/2023

<u>Check</u> Number	Check	District Name	<u>Claim</u> Date	Transaction Type	Amount
	<u>Date</u>	<u>Name</u>		Transaction Type	<u>Amount</u>
244510	03/28/2023	Glenn-Colusa Irrigation District	06/21/2021	Case management service	2,873.92
244511	03/28/2023	Otay Water District	03/22/2022	Case management service	302.40
244512	03/28/2023	Tahoe City Public Utility District	08/11/2020	Mileage	133.62
244513	03/28/2023	Vallecitos Water District	10/25/2022	Photocopy	269.38
244514	03/28/2023	Santa Clarita Valley Water Agency	03/01/2022	TTD	3,079.42
244515	03/28/2023	Goleta Water District	09/01/2022	Photocopy	153.04
244516	03/28/2023	Otay Water District	06/15/2022	Diagnostics	331.39
244517	03/28/2023	Santa Clarita Valley Water Agency	09/02/2021	PPD	580.00
244518	03/28/2023	Helix Water District	07/27/2022	TTD	2,328.34
244519	03/28/2023	Goleta Water District	03/02/2021	Legal (Defense)	735.00
244520	03/28/2023	Rowland Water District	03/24/2021	Legal (Defense)	233.90
244521	03/28/2023	Fallbrook Public Utility District	03/06/2023	Medical, general	304.50
244522	03/28/2023	Banta Carbona Irrigation District	12/05/2022	Diagnostics	382.38
244523	03/28/2023	Panoche Water District	08/17/2019	Medical Interpreter	90.00
244524	03/28/2023	East Contra Costa Irrigation District	03/17/2023	TTD	1,605.99
244525	03/28/2023	Helix Water District	07/27/2022	Chiropractor	128.97
244526	03/28/2023	Otay Water District	01/01/2023	Physical therapy	75.66
244527	03/28/2023	Otay Water District	01/01/2023	Physical therapy	75.66
244528	03/28/2023	Walnut Valley Water District	01/19/2023	Medical, general	88.22
244529	03/28/2023	Kings River Conservation District	03/02/2018	Med/Legal evaluation	650.00
244530	03/28/2023	Elsinore Valley Municipal Water District	10/06/2015	Medical, general	88.28
244531	03/28/2023	Otay Water District	03/15/2023	TTD	2,777.82
244532	03/28/2023	Walnut Valley Water District	12/26/2019	TTD	2,137.06
244533	03/28/2023	Helix Water District	03/16/2022	Medical, general	88.28
244534	03/28/2023	Vallecitos Water District	06/15/2022	Medical, general	840.98
244535	03/28/2023	Sweetwater Authority	01/19/2023	Diagnostics	108.06
244536	03/28/2023	Helix Water District	02/07/2023	Medical, general	144.00
244537	03/28/2023	Vallecitos Water District	06/15/2022	Mileage	30.13
244538	03/28/2023	Sweetwater Authority	07/13/2022	Expense, general	99.00
244539	03/28/2023	Merced Irrigation District	01/24/2023	TTD	1,683.60
244540	03/28/2023	Tahoe City Public Utility District	07/11/2022	Physical therapy	120.92
244541	03/28/2023	Tahoe City Public Utility District	07/11/2022	Physical therapy	120.92
244542	03/28/2023	Tahoe City Public Utility District	07/11/2022	Physical therapy	120.92
244543	03/28/2023	Clearlake Oaks County Water District	01/12/2015	Diagnostics	3,981.60
244544	03/28/2023	Vista Irrigation District	06/07/2019	VR services/QRR	600.00
244545	03/28/2023	South Coast Water District	02/10/2021	Medical, general	228.07
244546	03/29/2023	Merced Irrigation District	03/11/2023	Property - District Property	17,936.02
244547	03/29/2023	Mid-Peninsula Water District	03/21/2023	Expert	3,000.00
244548	03/29/2023	Castroville Community Services District	02/08/2020	Expense General	1,603.50
		,			,

to 03/31/2023

Check	<u>Check</u>	District	- Claim		
<u>Number</u>	Date	Name	Date	Transaction Type	<u>Amount</u>
244549	03/29/2023	South Tahoe Public Utility District	06/16/2021	Hospital (Outpatient)	11,502.69
244550	03/29/2023	Tahoe City Public Utility District	08/11/2020	Medical, general	236.35
244551	03/29/2023	Tahoe City Public Utility District	08/11/2020	Bill Review Fee	8.50
244551	03/29/2023	Helix Water District	04/12/1989	Bill Review Fee	8.50
244551	03/29/2023	Helix Water District	04/12/1989	Bill Review Fee	4.29
244551	03/29/2023	South Tahoe Public Utility District	06/16/2021	Bill Review Fee	8.50
244551	03/29/2023	South Tahoe Public Utility District	06/16/2021	Bill Review Fee	46.95
244551	03/29/2023	Las Virgenes Municipal Water District	10/01/2021	Bill Review Fee	8.50
244551	03/29/2023	Las Virgenes Municipal Water District	10/01/2021	Bill Review Fee	6.42
244551	03/29/2023	Las Virgenes Municipal Water District	06/03/2022	Bill Review Fee	8.50
244551	03/29/2023	Las Virgenes Municipal Water District	06/03/2022	Bill Review Fee	12.43
244551	03/29/2023	Merced Irrigation District	05/06/2022	Bill Review Fee	8.50
244551	03/29/2023	Merced Irrigation District	05/06/2022	Bill Review Fee	32.07
244551	03/29/2023	Las Virgenes Municipal Water District	10/01/2021	Bill Review Fee	8.50
244551	03/29/2023	Las Virgenes Municipal Water District	10/01/2021	Bill Review Fee	7.55
244551	03/29/2023	Fallbrook Public Utility District	03/06/2023	Bill Review Fee	8.50
244551	03/29/2023	Fallbrook Public Utility District	03/06/2023	Bill Review Fee	3.25
244551	03/29/2023	Fallbrook Public Utility District	03/06/2023	Bill Review Fee	8.50
244551	03/29/2023	Fallbrook Public Utility District	03/06/2023	Bill Review Fee	5.19
244551	03/29/2023	South Coast Water District	01/27/2023	Bill Review Fee	8.50
244551	03/29/2023	South Coast Water District	01/27/2023	Bill Review Fee	8.44
244551	03/29/2023	South Coast Water District	01/26/2023	Bill Review Fee	8.50
244551	03/29/2023	South Coast Water District	01/26/2023	Bill Review Fee	9.94
244551	03/29/2023	Otay Water District	06/15/2022	Bill Review Fee	8.50
244551	03/29/2023	Otay Water District	06/15/2022	Bill Review Fee	23.82
244551	03/29/2023	Sweetwater Authority	01/20/2023	Bill Review Fee	8.50
244551	03/29/2023	Desert Water Agency	01/03/2023	Bill Review Fee	8.50
244551	03/29/2023	Desert Water Agency	01/03/2023	Bill Review Fee	3.00
244551	03/29/2023	Water Employee Services Authority	10/26/2022	Bill Review Fee	8.50
244551	03/29/2023	Water Employee Services Authority	10/26/2022	Bill Review Fee	9.45
244551	03/29/2023	Water Employee Services Authority	10/26/2022	Bill Review Fee	8.50
244551	03/29/2023	Water Employee Services Authority	10/26/2022	Bill Review Fee	9.45
244552	03/29/2023	Otay Water District	06/15/2022	Medical, general	112.79
244553	03/29/2023	Desert Water Agency	01/03/2023	Hospital (Outpatient)	734.78
244554	03/29/2023	Las Virgenes Municipal Water District	10/01/2021	Medical, general	151.02
244555	03/29/2023	Las Virgenes Municipal Water District	10/01/2021	Medical, general	128.37
244556	03/29/2023	Las Virgenes Municipal Water District	06/03/2022	Medical, general	248.56
244557	03/29/2023	Water Employee Services Authority	10/26/2022	Physical therapy	113.42
244558	03/29/2023	Water Employee Services Authority	10/26/2022	Physical therapy	113.42

to 03/31/2023

Number	Date	<u>District</u> Name	<u>Claim</u> Date	Transaction Type	<u>Amount</u>
244559	03/29/2023	Tahoe City Public Utility District	05/08/2020	Pharmacy	57.39
244560	03/29/2023	Fallbrook Public Utility District	03/06/2023	Physical therapy	172.61
244561	03/29/2023	Fallbrook Public Utility District	03/06/2023	Physical therapy	275.90
244562	03/29/2023	Merced Irrigation District	05/06/2022	Medical, general	293.79
244563	03/29/2023	Helix Water District	04/12/1989	Chiropractor	97.15
244564	03/29/2023	Sweetwater Authority	01/20/2023	Hospital (Outpatient)	645.85
244565	03/29/2023	South Coast Water District	01/26/2023	Medical, general	114.76
244566	03/29/2023	South Coast Water District	01/27/2023	Medical, general	191.25
244567	03/30/2023	Ramona Municipal Water District	11/28/2022	Liability - Property Damage	10,010.53
244568	03/30/2023	Moulton Niguel Water District	03/02/2023	Liability - Property Damage	6,891.55
244569	03/30/2023	Fallbrook Public Utility District	01/15/2023	Liability - Property Damage	14,795.40
244570	03/30/2023	Monte Vista Water District	12/15/2022	Liability - Small Claims	4,147.00
244571	03/30/2023	Monte Vista Water District	01/18/2023	Liability - Small Claims	165.43
244572	03/30/2023	Crestline-Lake Arrowhead Water Agency	12/06/2022	Property - District Property	1,599.02
244573	03/30/2023	Vallecitos Water District	03/23/2023	Liability - Property Damage	135.51
244574	03/30/2023	South Coast Water District	01/10/2022	TTD	2,197.86
244575	03/30/2023	South Coast Water District	01/10/2022	Bill Review Fee	8.50
244575	03/30/2023	Santa Clarita Valley Water Agency	03/01/2022	Bill Review Fee	8.50
244575	03/30/2023	Santa Clarita Valley Water Agency	03/01/2022	Bill Review Fee	1.56
244575	03/30/2023	Santa Clarita Valley Water Agency	03/01/2022	Bill Review Fee	8.50
244575	03/30/2023	Santa Clarita Valley Water Agency	03/01/2022	Bill Review Fee	1.56
244575	03/30/2023	Consolidated Irrigation District	09/23/2021	Bill Review Fee	8.50
244575	03/30/2023	Consolidated Irrigation District	09/23/2021	Bill Review Fee	2.54
244575	03/30/2023	Las Virgenes Municipal Water District	10/01/2021	Bill Review Fee	8.50
244575	03/30/2023	Las Virgenes Municipal Water District	10/01/2021	Bill Review Fee	14.92
244575	03/30/2023	Las Virgenes Municipal Water District	10/01/2021	Bill Review Fee	8.50
244575	03/30/2023	Las Virgenes Municipal Water District	10/01/2021	Bill Review Fee	15.21
244575	03/30/2023	Las Virgenes Municipal Water District	10/01/2021	Bill Review Fee	8.50
244575	03/30/2023	Las Virgenes Municipal Water District	10/01/2021	Bill Review Fee	25.61
244575	03/30/2023	Las Virgenes Municipal Water District	10/01/2021	Bill Review Fee	8.50
244575	03/30/2023	Las Virgenes Municipal Water District	10/01/2021	Bill Review Fee	14.92
244575	03/30/2023	Truckee Donner Public Utility District	03/31/2021	Bill Review Fee	8.50
244575	03/30/2023	Truckee Donner Public Utility District	03/31/2021	Bill Review Fee	18.31
244575	03/30/2023	Truckee Donner Public Utility District	03/31/2021	Bill Review Fee	8.50
244575	03/30/2023	Truckee Donner Public Utility District	03/31/2021	Bill Review Fee	10.28
244575	03/30/2023	Clearlake Oaks County Water District	01/12/2015	Bill Review Fee	8.50
244575	03/30/2023	Clearlake Oaks County Water District	01/12/2015	Bill Review Fee	2.64
244575	03/30/2023	El Toro Water District	05/31/2018	Bill Review Fee	8.50
244575	03/30/2023	Orange County Water District	02/28/2023	Bill Review Fee	8.50

to 03/31/2023

<u>Check</u>	<u>Check</u>	District	<u>Claim</u>		
<u>Number</u>	<u>Date</u>	Name	<u>Date</u>	Transaction Type	<u>Amount</u>
244575	03/30/2023	Orange County Water District	02/28/2023	Bill Review Fee	1.57
244575	03/30/2023	Orange County Water District	02/28/2023	Bill Review Fee	8.50
244575	03/30/2023	Orange County Water District	02/28/2023	Bill Review Fee	1.90
244575	03/30/2023	Fallbrook Public Utility District	03/06/2023	Bill Review Fee	8.50
244575	03/30/2023	Fallbrook Public Utility District	03/06/2023	Bill Review Fee	2.93
244575	03/30/2023	Orange County Water District	03/09/2023	Bill Review Fee	8.50
244575	03/30/2023	Orange County Water District	03/09/2023	Bill Review Fee	4.11
244575	03/30/2023	Mission Springs Water District	01/25/2023	Bill Review Fee	8.50
244575	03/30/2023	Mission Springs Water District	01/25/2023	Bill Review Fee	1.84
244575	03/30/2023	Merced Irrigation District	01/24/2023	Bill Review Fee	8.50
244575	03/30/2023	Merced Irrigation District	01/24/2023	Bill Review Fee	14.64
244575	03/30/2023	Sweetwater Authority	01/19/2023	Bill Review Fee	8.50
244575	03/30/2023	Sweetwater Authority	01/19/2023	Bill Review Fee	10.24
244575	03/30/2023	Sweetwater Authority	01/19/2023	Bill Review Fee	8.50
244575	03/30/2023	Sweetwater Authority	01/19/2023	Bill Review Fee	10.24
244575	03/30/2023	Sweetwater Authority	01/19/2023	Bill Review Fee	8.50
244575	03/30/2023	Sweetwater Authority	01/19/2023	Bill Review Fee	10.24
244575	03/30/2023	South Coast Water District	01/23/2023	Bill Review Fee	8.50
244575	03/30/2023	Mission Springs Water District	01/24/2023	Bill Review Fee	8.50
244575	03/30/2023	Mission Springs Water District	01/24/2023	Bill Review Fee	2.52
244576	03/30/2023	Alameda County Water District	01/25/2021	PPD	580.00
244577	03/30/2023	Alameda County Water District	09/18/2022	TTD	3,079.42
244578	03/30/2023	Tahoe City Public Utility District	05/08/2020	PPD	580.00
244579	03/30/2023	Glenn-Colusa Irrigation District	06/21/2021	TTD	1,812.74
244580	03/30/2023	Merced Irrigation District	10/29/2020	TTD	2,023.02
244581	03/30/2023	Pajaro/Sunny Mesa Community Services Dis	03/18/2023	TTD	905.52
244582	03/30/2023	Glenn-Colusa Irrigation District	11/29/2021	TTD	1,536.00
244583	03/30/2023	Mission Springs Water District	05/11/2021	PPD	580.00
244584	03/30/2023	Mission Springs Water District	05/19/2021	PPD	580.00
244585	03/30/2023	Helix Water District	02/07/2023	TTD	636.92
244586	03/30/2023	Kings River Conservation District	09/29/2022	Adjuster	1,030.50
244587	03/30/2023	Scotts Valley Water District	12/03/2022	Liability - Property Damage	3,701.24
244588	03/30/2023	Scotts Valley Water District	12/03/2022	Liability - Property Damage	10,478.10
244589	03/30/2023	Palo Verde Irrigation District	06/17/2021	Liability - Property Damage2	05,000.00

to 04/15/2023

10 04/10/2	.020	eranne i aynnent Detan			
<u>Check</u> <u>Number</u>	<u>Check</u> <u>Date</u>	<u>District</u> <u>Name</u>	<u>Claim</u> <u>Date</u>	Transaction Type	<u>Amount</u>
2004604	04/03/2023	Yuba County Water Agency	05/08/2017	PPD	580.00
2004605	04/03/2023	South Coast Water District	10/01/2022	Liability - Property Damage	7,500.00
2004606	04/03/2023	Fallbrook Public Utility District	11/04/2022	Adjuster	1,039.50
2004607	04/03/2023	Tahoe City Public Utility District	08/15/2022	Adjuster	3,473.05
2004608	04/03/2023	Solano Irrigation District	06/23/2022	Adjuster	3,229.05
2004609	04/03/2023	Helix Water District	07/23/2019	Pharmacy	8.96
2004610	04/03/2023	Rancho California Water District	03/18/2008	Pharmacy	11.33
2004611	04/03/2023	Bard Water District	08/20/2012	Pharmacy	444.44
2004612	04/03/2023	El Toro Water District	06/22/2015	Pharmacy	36.18
2004613	04/03/2023	South Coast Water District	01/10/2022	Pharmacy	13.75
2004614	04/03/2023	Helix Water District	08/19/2021	Pharmacy	10.69
2004615	04/03/2023	Helix Water District	03/14/2023	Pharmacy	9.89
2004616	04/03/2023	Palmdale Water District	05/13/2022	Adjuster	1,890.75
244590	04/04/2023	Merced Irrigation District	03/11/2023	Appraiser	44.00
244591	04/04/2023	Merced Irrigation District	03/11/2023	Liability - Property Damage	10,982.52
244592	04/04/2023	South Tahoe Public Utility District	10/14/2021	Adjuster	450.00
244593	04/04/2023	Merced Irrigation District	03/11/2023	Liability - Property Damage	2,162.39
244594	04/04/2023	Wheeler Crest Community Services District	01/10/2023	Property - District Property	11,443.59
244595	04/04/2023	Trabuco Canyon Water District	02/15/2022	Property - District Property	28,629.87
244596	04/04/2023	Merced Irrigation District	03/11/2023	Liability - Property Damage	1,919.97
244597	04/04/2023	Woodbridge Irrigation District	03/10/2023	Appraiser	100.00
244598	04/04/2023	Western Canal Water District	03/24/2023	TTD	216.00
244599	04/04/2023	Merced Irrigation District	01/26/2023	Physical therapy	592.26
244600	04/04/2023	Mission Springs Water District	01/24/2023	Physical therapy	290.04
244601	04/04/2023	South Coast Water District	01/23/2023	Physical therapy	160.67
244602	04/04/2023	Sweetwater Authority	03/23/2019	Photocopy	240.94
244603	04/04/2023	Scotts Valley Water District	07/10/2003	Medical, general	117.00
244604	04/04/2023	Mission Springs Water District	01/25/2023	TTD	1,429.03
244605	04/04/2023	Helix Water District	01/09/2023	Diagnostics	339.24
244606	04/04/2023	Orange County Water District	02/28/2023	Physical therapy	119.45
244607	04/04/2023	Orange County Water District	03/09/2023	Medical, general	312.19
244608	04/04/2023	Orange County Water District	02/28/2023	Medical, general	144.56
244609	04/04/2023	El Toro Water District	05/31/2018	Medical, general	153.52
244610	04/04/2023	Consolidated Irrigation District	09/23/2021	Medical, general	134.96
244611	04/04/2023	Las Virgenes Municipal Water District	10/01/2021	Bill Review Fee	8.50
244611	04/04/2023	Las Virgenes Municipal Water District	10/01/2021	Bill Review Fee	4.53
244611	04/04/2023	Glenn-Colusa Irrigation District	11/29/2021	Bill Review Fee	8.50
244611	04/04/2023	Glenn-Colusa Irrigation District	11/29/2021	Bill Review Fee	6.38

to 04/15/2023

<u>Check</u> Number	<u>Check</u> Date	<u>District</u> <u>Name</u>	- <u>Claim</u> <u>Date</u>	Transaction Type	<u>Amount</u>
244611	04/04/2023	Glenn-Colusa Irrigation District	11/29/2021	Bill Review Fee	8.50
244611	04/04/2023	Glenn-Colusa Irrigation District	11/29/2021	Bill Review Fee	6.43
244611	04/04/2023	Santa Clarita Valley Water Agency	03/01/2022	Bill Review Fee	8.50
244611	04/04/2023	Santa Clarita Valley Water Agency	03/01/2022	Bill Review Fee	1.56
244611	04/04/2023	South Coast Water District	01/10/2022	Bill Review Fee	8.50
244611	04/04/2023	South Coast Water District	01/10/2022	Bill Review Fee	29.22
244611	04/04/2023	El Dorado Irrigation District	07/01/2022	Bill Review Fee	8.50
244611	04/04/2023	El Dorado Irrigation District	07/01/2022	Bill Review Fee	7.17
244611	04/04/2023	Antelope Valley-East Kern Water Agency	07/07/2022	Bill Review Fee	8.50
244611	04/04/2023	Antelope Valley-East Kern Water Agency	07/07/2022	Bill Review Fee	12.78
244611	04/04/2023	Las Virgenes Municipal Water District	06/03/2022	Bill Review Fee	8.50
244611	04/04/2023	Las Virgenes Municipal Water District	06/03/2022	Bill Review Fee	5.42
244611	04/04/2023	El Dorado Irrigation District	06/07/2022	Bill Review Fee	8.50
244611	04/04/2023	El Dorado Irrigation District	06/07/2022	Bill Review Fee	12.53
244611	04/04/2023	Yuba County Water Agency	06/10/2022	Bill Review Fee	8.50
244611	04/04/2023	Yuba County Water Agency	06/10/2022	Bill Review Fee	22.72
244611	04/04/2023	Kaweah Delta Water Conservation District	03/22/2022	Bill Review Fee	8.50
244611	04/04/2023	Kaweah Delta Water Conservation District	03/22/2022	Bill Review Fee	11.48
244611	04/04/2023	East Contra Costa Irrigation District	03/03/2022	Bill Review Fee	8.50
244611	04/04/2023	East Contra Costa Irrigation District	03/03/2022	Bill Review Fee	1.54
244611	04/04/2023	East Contra Costa Irrigation District	03/03/2022	Bill Review Fee	8.50
244611	04/04/2023	East Contra Costa Irrigation District	03/03/2022	Bill Review Fee	1.54
244611	04/04/2023	Las Virgenes Municipal Water District	06/03/2022	Bill Review Fee	8.50
244611	04/04/2023	Las Virgenes Municipal Water District	06/03/2022	Bill Review Fee	0.88
244611	04/04/2023	El Toro Water District	05/31/2018	Bill Review Fee	8.50
244611	04/04/2023	El Toro Water District	05/31/2018	Bill Review Fee	7.75
244611	04/04/2023	Orange County Water District	10/10/2017	Bill Review Fee	8.50
244611	04/04/2023	Orange County Water District	10/10/2017	Bill Review Fee	0.11
244611	04/04/2023	Scotts Valley Water District	07/10/2003	Bill Review Fee	8.50
244611	04/04/2023	Scotts Valley Water District	07/10/2003	Bill Review Fee	2.60
244611	04/04/2023	San Luis Water District	08/09/2013	Bill Review Fee	8.50
244611	04/04/2023	San Luis Water District	08/09/2013	Bill Review Fee	2.32
244611	04/04/2023	Elsinore Valley Municipal Water District	05/05/2014	Bill Review Fee	8.50
244611	04/04/2023	Elsinore Valley Municipal Water District	05/05/2014	Bill Review Fee	29.45
244611	04/04/2023	Stockton-East Water District	02/28/2004	Bill Review Fee	2.60
244611	04/04/2023	Sweetwater Authority	03/23/2019	Bill Review Fee	8.50
244611	04/04/2023	Sweetwater Authority	03/23/2019	Bill Review Fee	6.17
244611	04/04/2023	Walnut Valley Water District	12/26/2019	Bill Review Fee	8.50
244611	04/04/2023	Walnut Valley Water District	12/26/2019	Bill Review Fee	35.61

to 04/15/2023

<u>Check</u> Number	<u>Check</u> <u>Date</u>	<u>District</u> Name	<u>-</u> <u>Claim</u> Date	Transaction Type	Amount
244611	04/04/2023	Mid-Peninsula Water District	03/19/2021	Bill Review Fee	8.50
244611	04/04/2023	Mid-Peninsula Water District	03/19/2021	Bill Review Fee	8.50 5.70
					8.50
244611 244611	04/04/2023	South Coast Water District	01/27/2023	Bill Review Fee	
	04/04/2023	Orange County Water District	03/09/2023	Bill Review Fee	8.50
244611	04/04/2023	Orange County Water District	03/09/2023	Bill Review Fee	2.61
244611	04/04/2023	Fallbrook Public Utility District	03/06/2023	Bill Review Fee	8.50
244611	04/04/2023	Fallbrook Public Utility District	03/06/2023	Bill Review Fee	3.52
244611	04/04/2023	Fallbrook Public Utility District	03/06/2023	Bill Review Fee	8.50
244611	04/04/2023	Fallbrook Public Utility District	03/06/2023	Bill Review Fee	2.93
244611	04/04/2023	Orange County Water District	03/15/2023	Bill Review Fee	8.50
244611	04/04/2023	Orange County Water District	03/15/2023	Bill Review Fee	4.19
244611	04/04/2023	Orange County Water District	03/15/2023	Bill Review Fee	8.50
244611	04/04/2023	Orange County Water District	03/15/2023	Bill Review Fee	2.61
244611	04/04/2023	Vallecitos Water District	03/06/2023	Bill Review Fee	8.50
244611	04/04/2023	Vallecitos Water District	03/06/2023	Bill Review Fee	8.34
244611	04/04/2023	Orange County Water District	03/09/2023	Bill Review Fee	8.50
244611	04/04/2023	Orange County Water District	03/09/2023	Bill Review Fee	2.77
244611	04/04/2023	Water Employee Services Authority	03/10/2023	Bill Review Fee	8.50
244611	04/04/2023	Water Employee Services Authority	03/10/2023	Bill Review Fee	4.76
244611	04/04/2023	Water Employee Services Authority	03/10/2023	Bill Review Fee	8.50
244611	04/04/2023	Water Employee Services Authority	03/10/2023	Bill Review Fee	6.83
244611	04/04/2023	Woodbridge Irrigation District	01/24/2023	Bill Review Fee	8.50
244611	04/04/2023	Woodbridge Irrigation District	01/24/2023	Bill Review Fee	11.25
244611	04/04/2023	Buena Vista Water Storage District	02/18/2023	Bill Review Fee	8.50
244611	04/04/2023	Buena Vista Water Storage District	02/18/2023	Bill Review Fee	133.41
244611	04/04/2023	Buena Vista Water Storage District	02/18/2023	Bill Review Fee	8.50
244611	04/04/2023	Buena Vista Water Storage District	02/18/2023	Bill Review Fee	21.88
244611	04/04/2023	Citrus Heights Water District	02/01/2023	Bill Review Fee	8.50
244611	04/04/2023	Citrus Heights Water District	02/01/2023	Bill Review Fee	16.35
244611	04/04/2023	Vallecitos Water District	12/09/2022	Bill Review Fee	8.50
244611	04/04/2023	Vallecitos Water District	12/09/2022	Bill Review Fee	13.92
244611	04/04/2023	Vallecitos Water District	12/09/2022	Bill Review Fee	8.50
244611	04/04/2023	Vallecitos Water District	12/09/2022	Bill Review Fee	10.77
244611	04/04/2023	Vallecitos Water District	12/09/2022	Bill Review Fee	8.50
244611	04/04/2023	Vallecitos Water District	12/09/2022	Bill Review Fee	2.60
244611	04/04/2023	El Dorado Irrigation District	02/07/2023	Bill Review Fee	8.50
244611	04/04/2023	El Dorado Irrigation District	02/07/2023	Bill Review Fee	5.69
244611	04/04/2023	Goleta Water District	01/11/2023	Bill Review Fee	8.50
244611	04/04/2023	Goleta Water District	01/11/2023	Bill Review Fee	21.78
	5 1.0 1/2020		01/11/2020	2	25

to 04/15/2023

•		,	•		
<u>Check</u> Number	<u>Check</u> <u>Date</u>	<u>District</u> <u>Name</u>	<u>Claim</u> Date	Transaction Type	<u>Amount</u>
244611	04/04/2023	South Coast Water District	01/23/2023	Bill Review Fee	8.50
244611	04/04/2023	South Coast Water District	01/23/2023	Bill Review Fee	9.94
244611	04/04/2023	Merced Irrigation District	01/24/2023	Bill Review Fee	8.50
244611	04/04/2023	Amador Water Agency	12/09/2022	Bill Review Fee	8.50
244611	04/04/2023	Amador Water Agency	12/09/2022	Bill Review Fee	14.89
244611	04/04/2023	Sweetwater Authority	01/04/2023	Bill Review Fee	8.50
244611	04/04/2023	Sweetwater Authority	01/04/2023	Bill Review Fee	12.27
244611	04/04/2023	Sweetwater Authority	01/04/2023	Bill Review Fee	8.50
244611	04/04/2023	Sweetwater Authority	01/04/2023	Bill Review Fee	6.35
244611	04/04/2023	Alta Irrigation District	01/10/2023	Bill Review Fee	8.50
244611	04/04/2023	Alta Irrigation District	01/10/2023	Bill Review Fee	6.87
244611	04/04/2023	Alta Irrigation District	01/10/2023	Bill Review Fee	8.50
244611	04/04/2023	Alta Irrigation District	01/10/2023	Bill Review Fee	6.87
244611	04/04/2023	Alta Irrigation District	01/10/2023	Bill Review Fee	8.50
244611	04/04/2023	Alta Irrigation District	01/10/2023	Bill Review Fee	6.87
244611	04/04/2023	Alta Irrigation District	01/10/2023	Bill Review Fee	8.50
244611	04/04/2023	Alta Irrigation District	01/10/2023	Bill Review Fee	7.21
244611	04/04/2023	Merced Irrigation District	01/24/2023	Bill Review Fee	8.50
244611	04/04/2023	Merced Irrigation District	01/24/2023	Bill Review Fee	2.26
244611	04/04/2023	Merced Irrigation District	01/24/2023	Bill Review Fee	8.50
244611	04/04/2023	Merced Irrigation District	01/24/2023	Bill Review Fee	0.20
244611	04/04/2023	Orange County Water District	10/03/2022	Bill Review Fee	8.50
244611	04/04/2023	Orange County Water District	10/03/2022	Bill Review Fee	2.86
244611	04/04/2023	Alameda County Water District	10/07/2022	Bill Review Fee	8.50
244611	04/04/2023	Vallecitos Water District	08/10/2022	Bill Review Fee	8.50
244611	04/04/2023	Alameda County Water District	10/07/2022	Bill Review Fee	8.50
244611	04/04/2023	Water Employee Services Authority	10/26/2022	Bill Review Fee	8.50
244611	04/04/2023	Water Employee Services Authority	10/26/2022	Bill Review Fee	4.76
244611	04/04/2023	Vallecitos Water District	03/06/2023	Bill Review Fee	8.50
244611	04/04/2023	Vallecitos Water District	03/06/2023	Bill Review Fee	2.60
244611	04/04/2023	Vallecitos Water District	03/06/2023	Bill Review Fee	8.50
244611	04/04/2023	Vallecitos Water District	03/06/2023	Bill Review Fee	1.90
244612	04/04/2023	Mission Springs Water District	01/24/2023	Medical, general	191.23
244613	04/04/2023	Mission Springs Water District	01/25/2023	Medical, general	139.41
244614	04/04/2023	Las Virgenes Municipal Water District	10/01/2021	Medical, general	84.41
244615	04/04/2023	Las Virgenes Municipal Water District	10/01/2021	Medical, general	84.41
244616	04/04/2023	Las Virgenes Municipal Water District	10/01/2021	Medical, general	85.81
244617	04/04/2023	Las Virgenes Municipal Water District	10/01/2021	Medical, general	84.41
244618	04/04/2023	Sweetwater Authority	01/04/2023	Mileage	4.20

to 04/15/2023

Chook		District	•		
<u>Check</u> Number	<u>Check</u> Date	<u>District</u> <u>Name</u>	<u>Claim</u> <u>Date</u>	Transaction Type	<u>Amount</u>
244619	04/04/2023	East Contra Costa Irrigation District	03/03/2022	Physical therapy	146.02
244620	04/04/2023	San Luis Water District	08/09/2013	Medical, general	220.29
244621	04/04/2023	Yolo County Flood Control & Water Conserva	11/21/1991	Life pension	84.00
244622	04/04/2023	Clear Creek Community Services District	10/19/2021	Case management service	1,745.66
244623	04/04/2023	Otay Water District	03/15/2023	Case management service	3,421.19
244624	04/04/2023	Clearlake Oaks County Water District	01/12/2015	Medical, general	200.12
244625	04/04/2023	Mission Springs Water District	08/13/2022	Surgery Costs	7,795.00
244626	04/04/2023	Mission Springs Water District	08/13/2022	Medical, general	415.00
244627	04/04/2023	Santa Clarita Valley Water Agency	09/15/2022	Photocopy	91.59
244628	04/04/2023	Alameda County Water District	09/18/2022	Photocopy	296.93
244629	04/04/2023	East Contra Costa Irrigation District	03/03/2022	TTD	2,545.74
244630	04/04/2023	Goleta Water District	03/02/2021	Investigation/Subrosa	2,396.93
244631	04/04/2023	Soquel Creek Water District	11/30/2022	Wage loss	148.02
244632	04/04/2023	Sweetwater Authority	01/19/2023	Physical therapy	122.85
244633	04/04/2023	Sweetwater Authority	01/19/2023	Physical therapy	122.85
244634	04/04/2023	Sweetwater Authority	01/19/2023	Physical therapy	122.85
244635	04/04/2023	South Coast Water District	01/27/2023	Physical therapy	158.53
244636	04/04/2023	South Coast Water District	01/27/2023	Physical therapy	285.38
244637	04/04/2023	South Coast Water District	01/10/2022	Physical therapy	311.19
244638	04/04/2023	Consolidated Irrigation District	09/23/2021	Mileage	709.90
244639	04/04/2023	Fallbrook Public Utility District	03/06/2023	Physical therapy	155.37
244640	04/04/2023	Fallbrook Public Utility District	03/06/2023	Medical, general	187.21
244641	04/04/2023	Carmichael Water District	09/28/2022	Diagnostics	312.90
244642	04/04/2023	Elsinore Valley Municipal Water District	05/05/2014	Photocopy	389.09
244643	04/04/2023	Sweetwater Authority	01/04/2023	Chiropractor	143.95
244644	04/04/2023	Sweetwater Authority	01/04/2023	Chiropractor	278.12
244645	04/04/2023	Otay Water District	01/01/2023	Physical therapy	150.60
244646	04/04/2023	Otay Water District	01/01/2023	Physical therapy	120.67
244647	04/04/2023	Otay Water District	01/01/2023	Physical therapy	151.32
244648	04/04/2023	Merced Irrigation District	01/26/2023	Diagnostics	316.11
244649	04/04/2023	Glenn-Colusa Irrigation District	11/29/2021	Physical therapy	144.47
244650	04/04/2023	Santa Clarita Valley Water Agency	09/15/2022	Deposition/Witness fees	874.97
244651	04/04/2023	Antelope Valley-East Kern Water Agency	07/07/2022	Medical, general	289.76
244652	04/04/2023	Merced Irrigation District	01/24/2023	Medical, general	112.79
244653	04/04/2023	Elsinore Valley Municipal Water District	05/05/2014	Medical, general	171.65
244654	04/04/2023	Truckee Donner Public Utility District	03/31/2021	Medical, general	80.58
244655	04/04/2023	Truckee Donner Public Utility District	03/31/2021	Medical, general	46.19
244656	04/04/2023	Las Virgenes Municipal Water District	06/03/2022	Medical, general	348.77
244657	04/04/2023	Buena Vista Water Storage District	02/18/2023	Medical, general	559.89

to 04/15/2023

<u>Check</u> Number	<u>Check</u> <u>Date</u>	District Name	<u>Claim</u> <u>Date</u>	Transaction Type	<u>Amount</u>
244658	04/04/2023	Mission Springs Water District	07/07/2022	Mileage	301.85
244659	04/04/2023	Santa Clarita Valley Water Agency	03/01/2022	Physical therapy	148.06
244660	04/04/2023	Santa Clarita Valley Water Agency	03/01/2022	Physical therapy	148.06
244661	04/04/2023	South Tahoe Public Utility District	06/25/2019	PPD	580.00
2004617	04/05/2023	Yorba Linda Water District	11/04/2021	Defense Attorney	2,457.00
2004618	04/05/2023	Yorba Linda Water District	11/04/2021	Expense General	147.42
2004619	04/05/2023	Mesa Water District	09/27/2022	Defense Attorney	2,691.00
2004620	04/05/2023	Mesa Water District	09/27/2022	Expense General	341.20
2004621	04/05/2023	West Valley Water District	10/02/2017	Defense Attorney	2,765.50
2004622	04/05/2023	West Valley Water District	10/02/2017	Expense General	824.20
2004623	04/05/2023	Monte Vista Water District	01/05/2020	Defense Attorney	3,295.50
2004624	04/05/2023	Monte Vista Water District	01/05/2020	Expense General	311.03
2004625	04/05/2023	Montecito Water District	01/09/2018	Defense Attorney	18,687.50
2004626	04/05/2023	Montecito Water District	01/09/2018	Expense General	1,507.10
2004627	04/05/2023	Monte Vista Water District	02/04/2020	Defense Attorney	44.00
2004628	04/05/2023	Monte Vista Water District	02/04/2020	Expense General	2.64
2004629	04/05/2023	Santa Clarita Valley Water Agency	01/05/2022	Defense Attorney	4,263.50
2004630	04/05/2023	Santa Clarita Valley Water Agency	01/05/2022	Expense General	1,787.11
2004631	04/05/2023	Mojave Water Agency	07/19/2018	Defense Attorney	78.00
2004632	04/05/2023	Mojave Water Agency	07/19/2018	Expense General	4.68
2004633	04/05/2023	Laguna Beach County Water District	11/25/2021	Defense Attorney	292.50
2004634	04/05/2023	Laguna Beach County Water District	11/25/2021	Expense General	15.00
2004635	04/05/2023	Helix Water District	06/01/2022	Defense Attorney	900.00
2004636	04/05/2023	Sweetwater Authority	07/27/2021	Defense Attorney	157.50
2004637	04/05/2023	Otay Water District	01/03/2021	Defense Attorney	45.00
2004638	04/05/2023	Otay Water District	01/03/2021	Expense General	11.99
244662	04/05/2023	Merced Irrigation District	08/19/2022	Expert	247.50
244663	04/05/2023	Merced Irrigation District	03/06/2020	Expert	552.50
244664	04/05/2023	Merced Irrigation District	03/06/2020	Expert	2,818.98
244665	04/05/2023	South Tahoe Public Utility District	10/14/2021	Property - District Property	46,243.05
244666	04/05/2023	Tuolumne Utilities District	11/04/2021	Property - District Property	99,000.00
244667	04/05/2023	Cucamonga Valley Water District	10/24/2022	Expense General	269.00
244668	04/05/2023	Big Bear Municipal Water District	02/03/2022	Defense Attorney	69.50
244669	04/05/2023	East Orange County Water District	07/02/2019	Defense Attorney	35.00
244670	04/05/2023	East Orange County Water District	07/02/2019	Expense General	42.20
244671	04/05/2023	Woodbridge Irrigation District	01/24/2023	Medical, general	139.49
244672	04/05/2023	Merced Irrigation District	01/24/2023	Physical therapy	135.38
244673	04/05/2023	Sweetwater Authority	03/23/2019	Photocopy	240.98
244674	04/05/2023	Sweetwater Authority	03/23/2019	Medical, general	328.18

to 04/15/2023

<u>Check</u> Number	<u>Check</u> Date	<u>District</u> <u>Name</u>	- <u>Claim</u> Date	Transaction Type	Amount
244675	04/05/2023	El Toro Water District	05/31/2018	Physical therapy	175.70
244676	04/05/2023	Orange County Water District	03/09/2023	Medical, general	210.53
244677	04/05/2023	Orange County Water District	03/15/2023	Medical, general	317.95
244678	04/05/2023	Vallecitos Water District	03/06/2023	Medical, general	633.76
244679	04/05/2023	Orange County Water District	03/09/2023	Medical, general	198.19
244680	04/05/2023	Vallecitos Water District	12/09/2022	Medical, general	197.64
244681	04/05/2023	Vallecitos Water District	03/06/2023	Medical, general	144.14
244682	04/05/2023	Vallecitos Water District	03/06/2023	Medical, general	197.64
244683	04/05/2023	Orange County Water District	03/15/2023	Medical, general	198.19
244684	04/05/2023	Glenn-Colusa Irrigation District	11/29/2021	Medical, general	145.65
244685	04/05/2023	Glenn-Colusa Irrigation District	11/29/2021	Bill Review Fee	8.50
244685	04/05/2023	Glenn-Colusa Irrigation District	11/29/2021	Bill Review Fee	6.38
244685	04/05/2023	Solano Irrigation District	09/13/2021	Bill Review Fee	11.38
244685	04/05/2023	El Toro Water District	06/22/2015	Bill Review Fee	8.50
244685	04/05/2023	El Toro Water District	06/22/2015	Bill Review Fee	35.45
244685	04/05/2023	San Luis Water District	08/09/2013	Bill Review Fee	8.50
244685	04/05/2023	San Luis Water District	08/09/2013	Bill Review Fee	2.32
244685	04/05/2023	San Luis Water District	08/09/2013	Bill Review Fee	8.50
244685	04/05/2023	San Luis Water District	08/09/2013	Bill Review Fee	2.96
244685	04/05/2023	Western Municipal Water District	10/23/2007	Bill Review Fee	8.50
244685	04/05/2023	San Luis Water District	08/09/2013	Bill Review Fee	8.50
244685	04/05/2023	San Luis Water District	08/09/2013	Bill Review Fee	5.12
244685	04/05/2023	Panoche Water District	02/03/2023	Bill Review Fee	8.50
244685	04/05/2023	Panoche Water District	02/03/2023	Bill Review Fee	16.56
244685	04/05/2023	Buena Vista Water Storage District	02/18/2023	Bill Review Fee	8.50
244685	04/05/2023	Buena Vista Water Storage District	02/18/2023	Bill Review Fee	0.93
244685	04/05/2023	Goleta Water District	01/11/2023	Bill Review Fee	8.50
244685	04/05/2023	Goleta Water District	01/11/2023	Bill Review Fee	0.69
244685	04/05/2023	Merced Irrigation District	01/26/2023	Bill Review Fee	8.50
244685	04/05/2023	Merced Irrigation District	01/26/2023	Bill Review Fee	21.56
244685	04/05/2023	Goleta Water District	01/11/2023	Bill Review Fee	8.50
244685	04/05/2023	Goleta Water District	01/11/2023	Bill Review Fee	0.67
244685	04/05/2023	Yuba County Water Agency	12/08/2022	Bill Review Fee	8.50
244685	04/05/2023	Yuba County Water Agency	12/08/2022	Bill Review Fee	1.75
244685	04/05/2023	Merced Irrigation District	01/24/2023	Bill Review Fee	8.50
244685	04/05/2023	Sweetwater Authority	01/04/2023	Bill Review Fee	8.50
244685	04/05/2023	Sweetwater Authority	01/04/2023	Bill Review Fee	12.27
244685	04/05/2023	Orange County Water District	10/03/2022	Bill Review Fee	8.50
244685	04/05/2023	Orange County Water District	10/03/2022	Bill Review Fee	2.64

to 04/15/2023

<u>Check</u> <u>Number</u>	<u>Check</u> <u>Date</u>	District Name	<u>Claim</u> Date	Transaction Type	<u>Amount</u>
244685	04/05/2023	Antelope Valley-East Kern Water Agency	07/07/2022	Bill Review Fee	3.82
244685	04/05/2023	Santa Fe Irrigation District	10/15/2022	Bill Review Fee	8.50
244685	04/05/2023	Santa Fe Irrigation District	10/15/2022	Bill Review Fee	11.89
244685	04/05/2023	Santa Fe Irrigation District	10/15/2022	Bill Review Fee	8.50
244685	04/05/2023	Santa Fe Irrigation District	10/15/2022	Bill Review Fee	5.05
244685	04/05/2023	Alameda County Water District	03/16/2023	Bill Review Fee	8.50
244685	04/05/2023	Alameda County Water District	03/16/2023	Bill Review Fee	3.43
244685	04/05/2023	Rancho California Water District	03/10/2023	Bill Review Fee	8.50
244685	04/05/2023	Rancho California Water District	03/10/2023	Bill Review Fee	9.90
244685	04/05/2023	Rancho California Water District	03/10/2023	Bill Review Fee	8.50
244685	04/05/2023	Rancho California Water District	03/10/2023	Bill Review Fee	2.57
244686	04/05/2023	El Dorado Irrigation District	06/07/2022	Medical, general	132.11
244687	04/05/2023	El Dorado Irrigation District	07/01/2022	Medical, general	105.77
244688	04/05/2023	El Dorado Irrigation District	02/07/2023	Medical, general	45.55
244689	04/05/2023	Las Virgenes Municipal Water District	06/03/2022	Medical, general	108.46
244690	04/05/2023	Las Virgenes Municipal Water District	10/01/2021	Medical, general	90.67
244691	04/05/2023	Orange County Water District	10/03/2022	Medical, general	127.71
244692	04/05/2023	East Contra Costa Irrigation District	03/03/2022	Physical therapy	146.02
244693	04/05/2023	Stockton-East Water District	02/28/2004	Medical, general	116.90
244694	04/05/2023	Walnut Valley Water District	12/26/2019	Medical, general	214.29
244695	04/05/2023	Alta Irrigation District	01/10/2023	Medical, general	183.96
244696	04/05/2023	Alta Irrigation District	01/10/2023	Medical, general	183.96
244697	04/05/2023	Alta Irrigation District	01/10/2023	Medical, general	183.96
244698	04/05/2023	Alta Irrigation District	01/10/2023	Medical, general	192.97
244699	04/05/2023	Vallecitos Water District	12/09/2022	Physical therapy	167.03
244700	04/05/2023	Vallecitos Water District	12/09/2022	Physical therapy	129.23
244701	04/05/2023	Vallecitos Water District	08/10/2022	Med/Legal evaluation	5,837.58
244702	04/05/2023	Fallbrook Public Utility District	03/06/2023	Physical therapy	155.37
244703	04/05/2023	Kaweah Delta Water Conservation District	03/22/2022	Medical, general	97.17
244704	04/05/2023	Mid-Peninsula Water District	03/19/2021	Medical, general	205.02
244705	04/05/2023	Yuba County Water Agency	06/10/2022	Medical, general	111.77
244706	04/05/2023	Orange County Water District	10/10/2017	Medical, general	14.08
244707	04/05/2023	South Coast Water District	01/23/2023	Medical, general	114.76
244708	04/05/2023	South Coast Water District	01/10/2022	DME Supplies	1,315.11
244709	04/05/2023	Vallecitos Water District	10/25/2022	Photocopy	233.00
244710	04/05/2023	Goleta Water District	01/11/2023	Medical, general	137.36
244711	04/05/2023	Alameda County Water District	10/07/2022	Medical, general	101.11
244712	04/05/2023	Alameda County Water District	10/07/2022	Medical, general	177.49
244713	04/05/2023	Amador Water Agency	12/09/2022	Medical, general	105.77

to 04/15/2023

<u>Check</u> Number	<u>Check</u> <u>Date</u>	<u>District</u> <u>Name</u>	<u>Claim</u> Date	Transaction Type	<u>Amount</u>
244714	04/05/2023	Water Employee Services Authority	10/26/2022	Medical, general	107.87
244715	04/05/2023	Water Employee Services Authority	03/10/2023	Medical, general	107.87
244716	04/05/2023	Water Employee Services Authority	03/10/2023	Medical, general	154.70
244717	04/05/2023	Merced Irrigation District	01/24/2023	Diagnostics	49.36
244718	04/05/2023	Merced Irrigation District	01/24/2023	Medical, general	252.24
244719	04/05/2023	Buena Vista Water Storage District	02/18/2023	Medical, general	112.79
244720	04/05/2023	Citrus Heights Water District	02/01/2023	Medical, general	56.50
244721	04/05/2023	Santa Clarita Valley Water Agency	03/01/2022	Physical therapy	148.06
244722	04/06/2023	Soquel Creek Water District	10/06/2021	Liability - Property Damage	107,630.00
244723	04/06/2023	Mid-Peninsula Water District	01/10/2023	Liability - Property Damage	1,079.69
244724	04/06/2023	Palmdale Water District	12/21/2022	Liability - Property Damage	1,036.18
244725	04/06/2023	Pinedale County Water District	03/16/2023	Property - District Property	6,880.58
244726	04/06/2023	Merced Irrigation District	01/24/2023	Physical therapy	242.84
244727	04/06/2023	Mission Springs Water District	01/24/2023	Physical therapy	145.02
244728	04/06/2023	Buena Vista Water Storage District	02/18/2023	TTD	941.12
244729	04/06/2023	Panoche Water District	02/03/2023	Medical, general	73.76
244730	04/06/2023	Goleta Water District	01/11/2023	TTD	3,238.30
244731	04/06/2023	Calleguas Municipal Water District	09/22/2021	Bill Review Fee	8.50
244731	04/06/2023	Santa Clarita Valley Water Agency	09/02/2021	Bill Review Fee	0.57
244731	04/06/2023	Valley of the Moon Water District	03/26/2020	Bill Review Fee	8.50
244732	04/06/2023	Yuba County Water Agency	05/08/2017	DME Supplies	2,692.01
244733	04/06/2023	Merced Irrigation District	04/21/2020	Med/Legal evaluation	2,720.25
244734	04/06/2023	South Coast Water District	09/26/2022	C&R/Future Medical	17,000.00
244735	04/06/2023	San Luis Water District	08/09/2013	Medical, general	220.29
244736	04/06/2023	El Toro Water District	06/22/2015	Medical, general	146.94
244737	04/06/2023	Helix Water District	07/27/2022	Photocopy	280.16
244738	04/06/2023	Helix Water District	07/27/2022	Photocopy	269.38
244739	04/06/2023	East Contra Costa Irrigation District	10/05/2020	Legal (Defense)	391.60
244740	04/06/2023	Santa Fe Irrigation District	10/15/2022	Diagnostics	269.43
244741	04/06/2023	South Coast Water District	01/27/2023	Physical therapy	156.40
244742	04/06/2023	South Coast Water District	01/27/2023	Physical therapy	164.10
244743	04/06/2023	South Coast Water District	01/27/2023	Physical therapy	158.53
244744	04/06/2023	Orange County Water District	10/03/2022	Medical, general	200.27
244745	04/06/2023	Western Municipal Water District	10/23/2007	Med/Legal evaluation	877.50
244746	04/06/2023	Solano Irrigation District	09/13/2021	Medical, general	314.45
244747	04/06/2023	Rancho California Water District	03/10/2023	Medical, general	136.47
244748	04/06/2023	Rancho California Water District	03/10/2023	Medical, general	526.20
244749	04/06/2023	Alameda County Water District	03/16/2023	Medical, general	182.10
244750	04/06/2023	Sweetwater Authority	01/04/2023	Chiropractor	278.12

to 04/15/2023

<u>Check</u> Number	Check Date	<u>District</u> <u>Name</u>	<u>Claim</u> <u>Date</u>	Transaction Type	<u>Amount</u>
244751	04/06/2023	Otay Water District	01/01/2023	Diagnostics	316.98
244752	04/06/2023	Water Employee Services Authority	03/10/2023	Diagnostics	317.58
244753	04/06/2023	Glenn-Colusa Irrigation District	11/29/2021	Physical therapy	144.47
244754	04/06/2023	Santa Fe Irrigation District	10/15/2022	Physical therapy	143.16
244755	04/06/2023	Antelope Valley-East Kern Water Agency	07/07/2022	Medical, general	171.91
244756	04/06/2023	San Luis Water District	08/09/2013	Laboratory fee	27.97
244757	04/06/2023	San Luis Water District	08/09/2013	Medical, general	157.19
244758	04/06/2023	Yuba County Water Agency	12/08/2022	Medical, general	225.61
244759	04/06/2023	Merced Irrigation District	01/26/2023	Medical, general	112.79
244760	04/06/2023	Walnut Valley Water District	12/26/2019	Mileage	10.09
244761	04/06/2023	Goleta Water District	01/11/2023	Medical, general	131.71
244762	04/06/2023	Goleta Water District	01/11/2023	Medical, general	134.27
244763	04/06/2023	Buena Vista Water Storage District	02/18/2023	Medical, general	369.11
244764	04/06/2023	Alameda County Water District	09/18/2022	Investigation/Subrosa	2,787.09
244765	04/06/2023	Alameda County Water District	03/19/2021	PPD	580.00
244766	04/06/2023	San Luis Water District	08/09/2013	Legal (Defense)	185.00
2004639	04/10/2023	South Coast Water District	03/05/2023	Defense Attorney	4,914.00
2004640	04/10/2023	South Coast Water District	03/05/2023	Expense General	2,184.39
2004641	04/10/2023	Merced Irrigation District	07/21/2022	Defense Attorney	2,700.00
2004642	04/10/2023	Santa Clarita Valley Water Agency	04/16/2020	Defense Attorney	552.00
2004643	04/10/2023	Santa Clarita Valley Water Agency	04/16/2020	Expense General	8.10
2004644	04/10/2023	Carmichael Water District	08/31/2020	Defense Attorney	67.50
2004645	04/10/2023	Carmichael Water District	08/31/2020	Expense General	104.90
2004646	04/10/2023	Rosedale-Rio Bravo Water Storage District	08/07/2019	Defense Attorney	287.00
2004647	04/10/2023	Rosedale-Rio Bravo Water Storage District	08/07/2019	Expense General	200.00
2004648	04/10/2023	Merced Irrigation District	08/16/2020	Defense Attorney	780.00
2004649	04/10/2023	Glenn-Colusa Irrigation District	03/02/2021	Defense Attorney	3,546.50
2004650	04/10/2023	Water Employee Services Authority	09/30/2021	Defense Attorney	1,630.50
2004651	04/10/2023	Water Employee Services Authority	09/30/2021	Expense General	760.40
2004652	04/10/2023	Lindsay-Strathmore Irrigation District	04/15/2021	Defense Attorney	257.00
2004653	04/10/2023	Fair Oaks Water District	10/26/2021	Defense Attorney	574.00
2004654	04/10/2023	San Juan Water District	01/05/2022	Defense Attorney	287.00
2004655	04/10/2023	San Juan Water District	01/05/2022	Expense General	12.95
2004656	04/10/2023	Byron-Bethany Irrigation District	05/21/2021	Defense Attorney	2,603.50
2004657	04/10/2023	Byron-Bethany Irrigation District	05/21/2021	Expense General	25.90
2004658	04/10/2023	Sacramento Suburban Water District	08/24/2021	Defense Attorney	3,382.50
2004659	04/10/2023	Sacramento Suburban Water District	08/24/2021	Expense General	150.00
2004660	04/10/2023	Madera Irrigation District	05/17/2022	Defense Attorney	2,644.50
2004661	04/10/2023	Tahoe City Public Utility District	07/13/2022	Defense Attorney	287.00

to 04/15/2023

10 04/13/2	2023		nopon		
<u>Check</u> Number	<u>Check</u> <u>Date</u>	<u>District</u> <u>Name</u>	<u>Claim</u> Date	Transaction Type	<u>Amount</u>
2004662	04/10/2023	Tahoe City Public Utility District	07/13/2022	Expense General	12.95
2004663	04/10/2023	Tahoe City Public Utility District	09/07/2021	Defense Attorney	1,155.00
2004664	04/10/2023	American River Flood Control District	02/02/2022	Defense Attorney	882.00
2004665	04/10/2023	Panoche Water District	11/01/2016	Defense Attorney	1,365.00
2004666	04/10/2023	Panoche Water District	11/01/2016	Expense General	72.00
2004667	04/10/2023	Vallecitos Water District	10/25/2022	Legal (Defense)	259.00
2004668	04/10/2023	Santa Clarita Valley Water Agency	09/15/2022	Legal (Defense)	943.50
2004669	04/10/2023	South Coast Water District	09/26/2022	Legal (Defense)	2,497.50
2004670	04/10/2023	Mission Springs Water District	03/17/2022	Legal (Defense)	92.50
2004671	04/10/2023	Laguna Beach County Water District	11/30/2020	Legal (Defense)	185.00
2004672	04/10/2023	Santa Clarita Valley Water Agency	03/01/2022	Legal (Defense)	370.00
2004673	04/10/2023	Crescenta Valley Water District	12/29/2021	Legal (Defense)	74.00
2004674	04/10/2023	Glenn-Colusa Irrigation District	11/29/2021	Legal (Defense)	351.50
2004675	04/10/2023	Alameda County Water District	03/19/2021	Legal (Defense)	92.50
2004676	04/10/2023	Elsinore Valley Municipal Water District	05/05/2014	Pharmacy	19.06
2004677	04/10/2023	Scotts Valley Water District	07/10/2003	Pharmacy	15.05
2004678	04/10/2023	San Luis Water District	08/09/2013	Pharmacy	41.63
2004679	04/10/2023	Kings River Conservation District	11/18/2016	Pharmacy	13.89
2004680	04/10/2023	South Coast Water District	01/10/2022	Pharmacy	13.75
2004681	04/10/2023	Buena Vista Water Storage District	02/18/2023	Pharmacy	46.42
2004682	04/10/2023	Orange County Water District	03/15/2023	Pharmacy	7.47
2004683	04/10/2023	Mid-Peninsula Water District	01/10/2023	Adjuster	1,664.40
2004684	04/10/2023	Helix Water District	07/23/2019	PPD	580.00
2004685	04/10/2023	Mesa Water District	10/31/2012	Life pension	272.22
244767	04/11/2023	Foothill Municipal Water District	04/21/2019	Expert	601.00
244768	04/11/2023	Beaumont-Cherry Valley Water District	02/01/2023	Liability - Property Damage	430.70
244769	04/11/2023	Purissima Hills Water District	08/26/2018	Liability - Property Damage	1,379.93
244770	04/11/2023	La Habra Heights County Water District	09/20/2020	Expert	1,800.00
244771	04/11/2023	Helix Water District	02/05/2023	Liability - Small Claims	973.00
244772	04/11/2023	Serrano Water District	02/15/2023	Property - District Property	1,261.50
244773	04/11/2023	Montecito Water District	01/09/2018	Expert	828.00
244774	04/11/2023	Alameda County Water District	06/22/2021	Defense Attorney	87.50
244775	04/11/2023	Castroville Community Services District	02/08/2020	Expert	646.50
244776	04/11/2023	Arvin-Edison Water Storage District	03/21/2023	Appraiser	583.00
244777	04/11/2023	South Coast Water District	01/10/2022	TTD	2,197.86
244778	04/11/2023	Diablo Water District	12/07/2021	Med/Legal evaluation	650.00
244779	04/11/2023	Merced Irrigation District	01/26/2023	Physical therapy	254.56
244780	04/11/2023	Mission Springs Water District	01/24/2023	Physical therapy	145.02
244781	04/11/2023	Sweetwater Authority	03/23/2019	Photocopy	241.46

to 04/15/2023 Claim

<u>Check</u> Number	<u>Check</u> <u>Date</u>	District Name	<u>Claim</u> <u>Date</u>	Transaction Type	<u>Amount</u>
244782	04/11/2023	Kings River Conservation District	11/18/2016	Medical, general	120.46
244783	04/11/2023	Orange County Water District	02/28/2023	Medical, general	144.56
244784	04/11/2023	Orange County Water District	03/15/2023	Physical therapy	256.13
244785	04/11/2023	Orange County Water District	02/28/2023	Physical therapy	163.45
244786	04/11/2023	Consolidated Irrigation District	09/23/2021	Medical, general	88.64
244787	04/11/2023	Consolidated Irrigation District	09/23/2021	Bill Review Fee	8.50
244787	04/11/2023	Consolidated Irrigation District	09/23/2021	Bill Review Fee	1.67
244787	04/11/2023	Glenn-Colusa Irrigation District	06/21/2021	Bill Review Fee	8.50
244787	04/11/2023	Mesa Water District	10/06/2021	Bill Review Fee	8.50
244787	04/11/2023	Mesa Water District	10/06/2021	Bill Review Fee	24.01
244787	04/11/2023	Glenn-Colusa Irrigation District	11/29/2021	Bill Review Fee	8.50
244787	04/11/2023	Glenn-Colusa Irrigation District	11/29/2021	Bill Review Fee	6.38
244787	04/11/2023	Glenn-Colusa Irrigation District	11/29/2021	Bill Review Fee	8.50
244787	04/11/2023	Glenn-Colusa Irrigation District	11/29/2021	Bill Review Fee	4.94
244787	04/11/2023	Calleguas Municipal Water District	09/22/2021	Bill Review Fee	8.50
244787	04/11/2023	South Coast Water District	01/10/2022	Bill Review Fee	8.50
244787	04/11/2023	South Coast Water District	01/10/2022	Bill Review Fee	8.50
244787	04/11/2023	Santa Clarita Valley Water Agency	03/01/2022	Bill Review Fee	8.50
244787	04/11/2023	Santa Clarita Valley Water Agency	03/01/2022	Bill Review Fee	2.22
244787	04/11/2023	Kings River Conservation District	11/18/2016	Bill Review Fee	8.50
244787	04/11/2023	Kings River Conservation District	11/18/2016	Bill Review Fee	18.52
244787	04/11/2023	Elsinore Valley Municipal Water District	05/05/2014	Bill Review Fee	8.50
244787	04/11/2023	Elsinore Valley Municipal Water District	05/05/2014	Bill Review Fee	9.24
244787	04/11/2023	Panoche Water District	08/17/2019	Bill Review Fee	8.50
244787	04/11/2023	Panoche Water District	08/17/2019	Bill Review Fee	25.00
244787	04/11/2023	East Contra Costa Irrigation District	10/05/2020	Bill Review Fee	8.50
244787	04/11/2023	East Contra Costa Irrigation District	10/05/2020	Bill Review Fee	3.52
244787	04/11/2023	Desert Water Agency	08/22/2020	Bill Review Fee	8.50
244787	04/11/2023	Orange County Water District	02/28/2023	Bill Review Fee	8.50
244787	04/11/2023	Orange County Water District	02/28/2023	Bill Review Fee	2.15
244787	04/11/2023	Orange County Water District	02/28/2023	Bill Review Fee	8.50
244787	04/11/2023	Orange County Water District	02/28/2023	Bill Review Fee	8.50
244787	04/11/2023	Orange County Water District	02/28/2023	Bill Review Fee	1.90
244787	04/11/2023	Fallbrook Public Utility District	03/06/2023	Bill Review Fee	8.50
244787	04/11/2023	Fallbrook Public Utility District	03/06/2023	Bill Review Fee	2.93
244787	04/11/2023	Fallbrook Public Utility District	03/06/2023	Bill Review Fee	8.50
244787	04/11/2023	Fallbrook Public Utility District	03/06/2023	Bill Review Fee	2.93
244787	04/11/2023	Orange County Water District	03/15/2023	Bill Review Fee	8.50
244787	04/11/2023	Orange County Water District	03/15/2023	Bill Review Fee	3.37

to 04/15/2023

<u>Check</u> Number	<u>Check</u> <u>Date</u>	District Name	<u>Claim</u> <u>Date</u>	Transaction Type	<u>Amount</u>
244787	04/11/2023	Otay Water District	03/07/2023	Bill Review Fee	8.50
244787	04/11/2023	Solano County Water Agency	11/02/2022	Bill Review Fee	8.50
244787	04/11/2023	Solano County Water Agency	11/02/2022	Bill Review Fee	21.51
244787	04/11/2023	Helix Water District	02/07/2023	Bill Review Fee	8.50
244787	04/11/2023	Alta Irrigation District	01/10/2023	Bill Review Fee	8.50
244787	04/11/2023	Alta Irrigation District	01/10/2023	Bill Review Fee	10.25
244787	04/11/2023	Merced Irrigation District	10/27/2022	Bill Review Fee	8.50
244787	04/11/2023	Merced Irrigation District	10/27/2022	Bill Review Fee	14.64
244787	04/11/2023	Cucamonga Valley Water District	10/24/2022	Bill Review Fee	8.50
244787	04/11/2023	Cucamonga Valley Water District	10/24/2022	Bill Review Fee	2.57
244787	04/11/2023	Yorba Linda Water District	10/31/2022	Bill Review Fee	8.50
244787	04/11/2023	Banta Carbona Irrigation District	12/05/2022	Bill Review Fee	8.50
244787	04/11/2023	Banta Carbona Irrigation District	12/05/2022	Bill Review Fee	14.21
244787	04/11/2023	Alameda County Water District	09/18/2022	Bill Review Fee	8.50
244787	04/11/2023	Alameda County Water District	09/18/2022	Bill Review Fee	3.17
244787	04/11/2023	Water Employee Services Authority	10/26/2022	Bill Review Fee	8.50
244787	04/11/2023	Water Employee Services Authority	10/26/2022	Bill Review Fee	9.45
244787	04/11/2023	Marina Coast Water District	10/19/2022	Bill Review Fee	8.50
244787	04/11/2023	Marina Coast Water District	10/19/2022	Bill Review Fee	4.49
244787	04/11/2023	Pajaro/Sunny Mesa Community Services Dis	03/18/2023	Bill Review Fee	8.50
244787	04/11/2023	Pajaro/Sunny Mesa Community Services Dis	03/18/2023	Bill Review Fee	7.98
244787	04/11/2023	Alameda County Water District	03/16/2023	Bill Review Fee	8.50
244787	04/11/2023	Alameda County Water District	03/16/2023	Bill Review Fee	14.06
244787	04/11/2023	Sweetwater Authority	03/19/2023	Bill Review Fee	8.50
244787	04/11/2023	Alameda County Water District	03/13/2023	Bill Review Fee	8.50
244787	04/11/2023	Alameda County Water District	03/13/2023	Bill Review Fee	5.86
244788	04/11/2023	South Tahoe Public Utility District	08/21/2020	TTD	2,598.86
244789	04/11/2023	South Tahoe Public Utility District	06/16/2021	TTD	2,712.62
244790	04/11/2023	El Dorado Irrigation District	07/14/2021	Utilization review	1,081.25
244790	04/11/2023	Consolidated Irrigation District	09/23/2021	Utilization review	150.00
244790	04/11/2023	Clear Creek Community Services District	10/19/2021	Utilization review	550.00
244790	04/11/2023	Glenn-Colusa Irrigation District	11/29/2021	Utilization review	650.00
244790	04/11/2023	Mesa Water District	10/06/2021	Utilization review	495.00
244790	04/11/2023	El Toro Water District	11/24/2021	Utilization review	684.00
244790	04/11/2023	Santa Clarita Valley Water Agency	03/01/2022	Utilization review	150.00
244790	04/11/2023	Ramona Municipal Water District	02/28/2022	Utilization review	525.00
244790	04/11/2023	South Coast Water District	01/10/2022	Utilization review	150.00
244790	04/11/2023	Mesa Water District	07/30/2020	Utilization review	1,150.00
244790	04/11/2023	South Coast Water District	02/10/2021	Utilization review	150.00

to 04/15/2023

10 04/15/2	2023	olumb i ayment beta	ii itopoit		
<u>Check</u> Number	<u>Check</u> <u>Date</u>	<u>District</u> <u>Name</u>	<u>Claim</u> Date	Transaction Type	<u>Amount</u>
244790	04/11/2023	Mid-Peninsula Water District	03/19/2021	Utilization review	150.00
244790	04/11/2023	Walnut Valley Water District	12/26/2019	Utilization review	855.00
244790	04/11/2023	Panoche Water District	08/17/2019	Utilization review	525.00
244790	04/11/2023	Sweetwater Authority	03/23/2019	Utilization review	390.00
244790	04/11/2023	Vista Irrigation District	06/07/2019	Utilization review	525.00
244790	04/11/2023	El Toro Water District	05/31/2018	Utilization review	480.00
244790	04/11/2023	Coastside County Water District	09/15/2022	Utilization review	370.00
244790	04/11/2023	Tahoe City Public Utility District	07/11/2022	Utilization review	605.00
244790	04/11/2023	Helix Water District	07/27/2022	Utilization review	535.00
244790	04/11/2023	Helix Water District	07/27/2022	Utilization review	1,120.00
244790	04/11/2023	Buena Vista Water Storage District	02/18/2023	Utilization review	1,150.00
244791	04/11/2023	Water Employee Services Authority	10/26/2022	Physical therapy	113.42
244792	04/11/2023	Calleguas Municipal Water District	09/22/2021	Medical, general	203.28
244793	04/11/2023	Alta Irrigation District	01/10/2023	Medical, general	274.42
244794	04/11/2023	Mesa Water District	07/30/2020	TTD	1,157.29
244795	04/11/2023	Santa Clarita Valley Water Agency	03/01/2022	TTD	3,079.42
244796	04/11/2023	Santa Clarita Valley Water Agency	09/02/2021	PPD	580.00
244797	04/11/2023	Helix Water District	07/27/2022	TTD	2,328.34
244798	04/11/2023	South Coast Water District	01/10/2022	Physical therapy	290.13
244799	04/11/2023	Santa Clarita Valley Water Agency	09/02/2021	Medical, general	42.83
244800	04/11/2023	Cucamonga Valley Water District	10/24/2022	Medical, general	136.47
244801	04/11/2023	Fallbrook Public Utility District	03/06/2023	Physical therapy	155.37
244802	04/11/2023	Alameda County Water District	03/16/2023	Medical, general	747.20
244803	04/11/2023	Alameda County Water District	03/13/2023	Medical, general	311.50
244804	04/11/2023	Alameda County Water District	09/18/2022	Medical, general	168.60
244805	04/11/2023	Glenn-Colusa Irrigation District	11/29/2021	Physical therapy	111.93
244806	04/11/2023	Glenn-Colusa Irrigation District	11/29/2021	Physical therapy	144.47
244807	04/11/2023	Marina Coast Water District	10/19/2022	Laboratory fee	39.19
244808	04/11/2023	Mesa Water District	10/06/2021	Medical, general	114.76
244809	04/11/2023	Otay Water District	06/15/2022	TTD	2,225.13
244810	04/11/2023	Otay Water District	03/15/2023	TTD	2,991.50
244811	04/11/2023	Merced Irrigation District	10/27/2022	Medical, general	112.79
244812	04/11/2023	Walnut Valley Water District	12/26/2019	TTD	2,137.06
244813	04/11/2023	Joshua Basin Water District	11/09/2018	Expense, general	99.00
244814	04/11/2023	Humboldt Bay Municipal Water District	04/06/2021	Expense, general	99.00
244815	04/11/2023	Merced Irrigation District	07/15/2018	Expense, general	99.00
244816	04/11/2023	Merced Irrigation District	01/24/2023	TTD	1,683.60
244817	04/11/2023	Valley of the Moon Water District	03/26/2020	Diagnostics	126.86
244818	04/11/2023	Western Municipal Water District	10/23/2007	Legal (Defense)	192.00

to 04/15/2023

	8.00 9.00
200468604/12/2023Solano Irrigation District02/13/2019Defense Attorney240	2.00 3.00 9.00
2004687 04/12/2023 Sutter Extension Water District 09/01/2019 Defense Attorney 1,632	8.00 9.00
	8.00 9.00
2004688 04/12/2023 Sacramento Suburban Water District 12/19/2019 Defense Attorney 738	
2004689 04/12/2023 Sacramento Suburban Water District 12/19/2019 Expense General 50	
2004690 04/12/2023 South Tahoe Public Utility District 05/28/2020 Defense Attorney 240	0.50
244820 04/12/2023 Calleguas Municipal Water District 09/22/2021 Bill Review Fee	8.50
244820 04/12/2023 Calleguas Municipal Water District 09/22/2021 Bill Review Fee	96.96
244820 04/12/2023 Mid-Peninsula Water District 03/19/2021 Bill Review Fee 8	8.50
244820 04/12/2023 Mid-Peninsula Water District 03/19/2021 Bill Review Fee 2	.96
244820 04/12/2023 Mid-Peninsula Water District 03/19/2021 Bill Review Fee 8	5.50
244820 04/12/2023 Mid-Peninsula Water District 03/19/2021 Bill Review Fee 2	.96
244820 04/12/2023 El Toro Water District 05/31/2018 Bill Review Fee 8	8.50
244820 04/12/2023 El Toro Water District 05/31/2018 Bill Review Fee	5.89
244820 04/12/2023 Sweetwater Authority 12/07/2022 Bill Review Fee 8	8.50
244820 04/12/2023 Sweetwater Authority 12/07/2022 Bill Review Fee	.68
244820 04/12/2023 Sweetwater Authority 01/04/2023 Bill Review Fee 8	8.50
244820 04/12/2023 Sweetwater Authority 01/04/2023 Bill Review Fee 10	.80
244820 04/12/2023 Sweetwater Authority 01/04/2023 Bill Review Fee 8	8.50
244820 04/12/2023 Sweetwater Authority 01/04/2023 Bill Review Fee 12	2.27
24482004/12/2023Santa Fe Irrigation District10/15/2022Bill Review FeeBill Review Fee	8.50
24482004/12/2023Santa Fe Irrigation District10/15/2022Bill Review FeeBill Review Fee	8.50
24482004/12/2023Santa Fe Irrigation District10/15/2022Bill Review Fee	5.05
24482004/12/2023South Tahoe Public Utility District07/14/2022Bill Review Fee	8.50
24482004/12/2023South Tahoe Public Utility District07/14/2022Bill Review Fee	.21
24482004/12/2023Tahoe City Public Utility District07/11/2022Bill Review Fee8	8.50
244820 04/12/2023 Tahoe City Public Utility District 07/11/2022 Bill Review Fee 18	3.31
24482104/12/2023South Coast Water District09/26/2022Deposition/Witness fees90	00.00
244822 04/13/2023 Laguna Irrigation District 04/01/2023 Appraiser 292	.83
24482304/13/2023Fresno Metropolitan Flood Control District01/09/2023Appraiser203	8.21
244824 04/13/2023 South Coast Water District 03/05/2023 Appraiser 275	5.03
244825 04/13/2023 Laguna Beach County Water District 12/19/2022 Liability - Property Damage 6,042	.32
244826 04/13/2023 Oakdale Irrigation District 08/07/2018 Defense Attorney 14,508	8.00
24482704/13/2023Oakdale Irrigation District08/07/2018Expense General18	8.63
244828 04/13/2023 Western Municipal Water District 08/11/2022 Liability - Small Claims 4,226	6.77
244829 04/13/2023 South Coast Water District 01/10/2022 TTD 2,193	.86
244830 04/13/2023 Santa Fe Irrigation District 10/15/2022 Medical, general 132	2.00
244831 04/13/2023 Sweetwater Authority 12/07/2022 Medical, general 192	.58
244832 04/13/2023 El Toro Water District 05/31/2018 Physical therapy 133	52

to 04/15/2023

<u>Check</u> <u>Number</u>	<u>Check</u> <u>Date</u>	<u>District</u> <u>Name</u>	<u>Claim</u> Date	Transaction Type	<u>Amount</u>
244833	04/13/2023	Helix Water District	07/23/2019	Bill Review Fee	8.50
244833	04/13/2023	Helix Water District	07/23/2019	Bill Review Fee	21.68
244833	04/13/2023	Helix Water District	02/04/2022	Bill Review Fee	8.50
244833	04/13/2023	Helix Water District	03/16/2022	Bill Review Fee	8.50
244833	04/13/2023	Helix Water District	03/16/2022	Bill Review Fee	34.01
244833	04/13/2023	East Contra Costa Irrigation District	03/03/2022	Bill Review Fee	8.50
244833	04/13/2023	East Contra Costa Irrigation District	03/03/2022	Bill Review Fee	1.54
244833	04/13/2023	Western Canal Water District	09/30/2021	Bill Review Fee	8.50
244833	04/13/2023	Western Canal Water District	09/30/2021	Bill Review Fee	25.87
244833	04/13/2023	Tahoe City Public Utility District	07/11/2022	Bill Review Fee	8.50
244833	04/13/2023	Mesa Water District	08/31/2022	Bill Review Fee	8.50
244833	04/13/2023	Mesa Water District	08/31/2022	Bill Review Fee	2.61
244833	04/13/2023	Orange County Water District	02/28/2023	Bill Review Fee	8.50
244833	04/13/2023	Orange County Water District	02/28/2023	Bill Review Fee	2.41
244833	04/13/2023	Orange County Water District	03/09/2023	Bill Review Fee	8.50
244833	04/13/2023	Orange County Water District	03/09/2023	Bill Review Fee	2.61
244833	04/13/2023	Orange County Water District	03/09/2023	Bill Review Fee	8.50
244833	04/13/2023	Orange County Water District	03/09/2023	Bill Review Fee	4.19
244833	04/13/2023	Helix Water District	01/09/2023	Bill Review Fee	8.50
244833	04/13/2023	Vallecitos Water District	03/06/2023	Bill Review Fee	8.50
244833	04/13/2023	Vallecitos Water District	03/06/2023	Bill Review Fee	3.64
244834	04/13/2023	Sweetwater Authority	03/19/2023	Hospital (Outpatient)	775.25
244835	04/13/2023	Alameda County Water District	01/25/2021	PPD	580.00
244836	04/13/2023	Alameda County Water District	09/18/2022	TTD	3,079.42
244837	04/13/2023	East Contra Costa Irrigation District	10/05/2020	Chiropractor	187.18
244838	04/13/2023	Glenn-Colusa Irrigation District	06/21/2021	Case management service	907.20
244839	04/13/2023	Tahoe City Public Utility District	05/08/2020	PPD	580.00
244840	04/13/2023	Glenn-Colusa Irrigation District	06/21/2021	TTD	129.48
244841	04/13/2023	South Tahoe Public Utility District	07/14/2022	Medical, general	153.44
244842	04/13/2023	Glenn-Colusa Irrigation District	06/21/2021	Medical, general	11.91
244843	04/13/2023	South Coast Water District	09/26/2022	C&R/Future Medical	3,000.00
244844	04/13/2023	Santa Clarita Valley Water Agency	09/15/2022	Photocopy	91.59
244845	04/13/2023	Santa Clarita Valley Water Agency	09/15/2022	Photocopy	258.60
244846	04/13/2023	Santa Clarita Valley Water Agency	03/01/2022	Photocopy	258.60
244847	04/13/2023	Merced Irrigation District	10/29/2020	TTD	2,023.02
244848	04/13/2023	Patterson Irrigation District	08/09/2012	Mileage	672.60
244849	04/13/2023	Orange County Water District	02/28/2023	Diagnostics	342.12
244850	04/13/2023	South Coast Water District	01/10/2022	Physical therapy	580.26
244851	04/13/2023	Westborough Water District	11/03/2022	DME Supplies	30.00

Sorted By	Check Date
-----------	------------

From 04/01/2023 to 04/15/2023		ACWA Joint Powers Insurance Authority Claims Payment Detail Report		Sorted By	Check Date
<u>Check</u> Number	<u>Check</u> <u>Date</u>	<u>District</u> <u>Name</u>	<u>Claim</u> Date	Transaction Type	<u>Amount</u>
244852	04/13/2023	Solano County Water Agency	11/02/2022	Medical, general	205.19
244853	04/13/2023	Fallbrook Public Utility District	03/06/2023	Physical therapy	155.37
244854	04/13/2023	Pajaro/Sunny Mesa Community Services Dis	03/18/2023	TTD	1,584.66
244855	04/13/2023	Pajaro/Sunny Mesa Community Services Dis	03/18/2023	TTD	339.57
244856	04/13/2023	Sweetwater Authority	01/04/2023	Chiropractor	244.80
244857	04/13/2023	Sweetwater Authority	01/04/2023	Chiropractor	278.12
244858	04/13/2023	Banta Carbona Irrigation District	12/05/2022	Medical, general	88.28
244859	04/13/2023	Santa Fe Irrigation District	10/15/2022	Physical therapy	143.16
244860	04/13/2023	Las Virgenes Municipal Water District	06/03/2022	PPD	1,781.43
244861	04/13/2023	Elsinore Valley Municipal Water District	05/05/2014	Hospital (Outpatient)	1,811.16
244862	04/13/2023	Helix Water District	02/07/2023	Medical, general	94.00
244863	04/13/2023	Otay Water District	03/07/2023	Medical, general	144.00
244864	04/13/2023	Glenn-Colusa Irrigation District	11/29/2021	TTD	329.14
244865	04/13/2023	Walnut Valley Water District	05/13/2021	PPD	4,681.43
244866	04/13/2023	Mid-Peninsula Water District	03/19/2021	Medical, general	224.53
244867	04/13/2023	Mid-Peninsula Water District	03/19/2021	Medical, general	224.53
244868	04/13/2023	Tahoe City Public Utility District	07/11/2022	Medical, general	80.58
244869	04/13/2023	Calleguas Municipal Water District	09/22/2021	Physical therapy	89.75
244870	04/13/2023	Mission Springs Water District	05/11/2021	PPD	580.00
244871	04/13/2023	Mission Springs Water District	05/19/2021	PPD	580.00
244872	04/13/2023	Pajaro/Sunny Mesa Community Services Dis	03/18/2023	Medical, general	287.12

to 04/30/2023

04/30/2			•		
<u>Check</u> <u>Number</u>	<u>Check</u> <u>Date</u>	<u>District</u> <u>Name</u>	<u>Claim</u> <u>Date</u>	Transaction Type	<u>Amount</u>
2004691	04/17/2023	Yuba County Water Agency	05/08/2017	PPD	580.00
2004692	04/17/2023	Alameda County Water District	06/22/2021	Adjuster	1,345.20
2004693	04/17/2023	Del Paso Manor Water District	12/26/2019	Defense Attorney	42.00
2004694	04/17/2023	Merced Irrigation District	09/15/2017	Defense Attorney	105.00
2004695	04/17/2023	Oakdale Irrigation District	05/31/2021	Defense Attorney	779.00
2004696	04/17/2023	Buena Vista Water Storage District	06/22/2020	Defense Attorney	533.00
2004697	04/17/2023	Buena Vista Water Storage District	06/22/2020	Expense General	22.02
2004698	04/17/2023	Butte Water District	10/04/2020	Defense Attorney	20.50
2004699	04/17/2023	Central Water District	10/13/2021	Defense Attorney	2,344.00
2004700	04/17/2023	Alameda CFC & WCD, Zone 7 Water Agency	04/01/2020	Defense Attorney	19,096.50
2004701	04/17/2023	Alameda CFC & WCD, Zone 7 Water Agency	04/01/2020	Expense General	77.29
2004702	04/17/2023	Castroville Community Services District	02/08/2020	Defense Attorney	5,351.00
2004703	04/17/2023	Castroville Community Services District	02/08/2020	Expense General	1,391.72
2004704	04/17/2023	Alameda County Water District	05/01/2022	Defense Attorney	1,435.00
2004705	04/17/2023	Madera Irrigation District	08/06/2020	Defense Attorney	3,423.50
2004706	04/17/2023	Merced Irrigation District	03/06/2020	Defense Attorney	82.00
2004707	04/17/2023	Oakdale Irrigation District	08/07/2018	Defense Attorney	205.00
2004708	04/17/2023	Mid-Peninsula Water District	03/21/2023	Defense Attorney	225.50
2004709	04/17/2023	Elsinore Valley Municipal Water District	05/05/2014	Pharmacy	22.85
2004710	04/17/2023	Western Canal Water District	09/30/2021	Pharmacy	14.06
2004711	04/17/2023	Buena Vista Water Storage District	02/18/2023	Pharmacy	9.93
	04/18/2023	Marina Coast Water District	05/01/2011	Defense Attorney	56,980.00
244873	04/18/2023	Alpaugh Community Services District	03/22/2023	Appraiser	345.97
244874	04/18/2023	Reclamation District #108	04/02/2023	Appraiser	340.99
244875	04/18/2023	Mission Springs Water District	12/26/2021	Liability - Property Damage	2,828.44
244876	04/18/2023	Mission Springs Water District	12/26/2021	Liability - Property Damage	2,828.43
244877	04/18/2023	Mission Springs Water District	12/26/2021	Liability - Property Damage	2,828.44
244878	04/18/2023	Mission Springs Water District	12/26/2021	Liability - Property Damage	2,828.44
244879	04/18/2023	Tuolumne Utilities District	11/01/2022	Adjuster	549.60
244880	04/18/2023	Merced Irrigation District	03/11/2023	Liability - Property Damage	2,425.27
244881	04/18/2023	Marina Coast Water District	03/27/2023	Property - District Property	7,897.38
244882	04/18/2023	Vallecitos Water District	02/28/2023	Liability - Property Damage	20,290.51
244883	04/18/2023	Alameda County Water District	06/22/2021	Liability - Property Damage	17,096.38
244884	04/18/2023	South Coast Water District	01/10/2022	Physical therapy	230.08
244885	04/18/2023	South Coast Water District	01/10/2022	Physical therapy	127.91
244886	04/18/2023	South Coast Water District	01/10/2022	Physical therapy	255.82
244887	04/18/2023	Helix Water District	08/19/2021	Physical therapy	213.58
244888	04/18/2023	Panoche Water District	02/03/2023	Medical, general	73.76
				<i>,</i> ,	

to 04/30/2023

<u>Check</u> Number	<u>Check</u> Date	District Name	<u>Claim</u> Date	Transaction Type	<u>Amount</u>
244889	04/18/2023	Panoche Water District	08/17/2019	Medical, general	366.42
244890	04/18/2023	Tahoe City Public Utility District	08/11/2020	Medical, general	236.35
244891	04/18/2023	Ramona Municipal Water District	05/05/2022	Med/Legal evaluation	9,752.50
244892	04/18/2023	Bard Water District	08/20/2012	Medical, general	98.27
244893	04/18/2023	Glenn-Colusa Irrigation District	06/21/2021	Physical therapy	84.70
244894	04/18/2023	Mesa Water District	08/31/2022	Medical, general	198.19
244895	04/18/2023	Orange County Water District	02/28/2023	Physical therapy	182.74
244896	04/18/2023	Orange County Water District	03/09/2023	Medical, general	198.19
244897	04/18/2023	Vallecitos Water District	03/06/2023	Medical, general	276.55
244898	04/18/2023	Orange County Water District	03/09/2023	Chiropractor	319.04
244899	04/18/2023	Vallecitos Water District	03/06/2023	Medical, general	144.14
244900	04/18/2023	Orange County Water District	03/15/2023	Physical therapy	119.45
244901	04/18/2023	Orange County Water District	03/15/2023	Physical therapy	119.45
244902	04/18/2023	Orange County Water District	03/15/2023	Bill Review Fee	8.50
244902	04/18/2023	Orange County Water District	03/15/2023	Bill Review Fee	1.57
244902	04/18/2023	Orange County Water District	03/15/2023	Bill Review Fee	8.50
244902	04/18/2023	Orange County Water District	03/15/2023	Bill Review Fee	1.57
244902	04/18/2023	Otay Water District	03/15/2023	Bill Review Fee	8.50
244902	04/18/2023	Vallecitos Water District	03/06/2023	Bill Review Fee	8.50
244902	04/18/2023	Vallecitos Water District	03/06/2023	Bill Review Fee	1.90
244902	04/18/2023	Sweetwater Authority	03/19/2023	Bill Review Fee	8.50
244902	04/18/2023	Sweetwater Authority	03/19/2023	Bill Review Fee	5.86
244902	04/18/2023	Alameda County Water District	03/13/2023	Bill Review Fee	8.50
244902	04/18/2023	Alameda County Water District	03/13/2023	Bill Review Fee	2.91
244902	04/18/2023	Pajaro/Sunny Mesa Community Services Dis	03/18/2023	Bill Review Fee	8.50
244902	04/18/2023	Pajaro/Sunny Mesa Community Services Dis	03/18/2023	Bill Review Fee	5.26
244902	04/18/2023	Fallbrook Public Utility District	03/06/2023	Bill Review Fee	8.50
244902	04/18/2023	Fallbrook Public Utility District	03/06/2023	Bill Review Fee	2.22
244902	04/18/2023	Buena Vista Water Storage District	02/18/2023	Bill Review Fee	8.50
244902	04/18/2023	Buena Vista Water Storage District	02/18/2023	Bill Review Fee	39.83
244902	04/18/2023	El Dorado Irrigation District	02/09/2023	Bill Review Fee	8.50
244902	04/18/2023	El Dorado Irrigation District	02/09/2023	Bill Review Fee	7.17
244902	04/18/2023	Vallecitos Water District	12/09/2022	Bill Review Fee	8.50
244902	04/18/2023	Vallecitos Water District	12/09/2022	Bill Review Fee	8.12
244902	04/18/2023	Vallecitos Water District	12/09/2022	Bill Review Fee	8.50
244902	04/18/2023	Vallecitos Water District	12/09/2022	Bill Review Fee	10.41
244902	04/18/2023	Vallecitos Water District	12/09/2022	Bill Review Fee	8.50
244902	04/18/2023	Vallecitos Water District	12/09/2022	Bill Review Fee	2.60
244902	04/18/2023	Buena Vista Water Storage District	02/18/2023	Bill Review Fee	8.50

to 04/30/2023

10 04/30/2	2023	Claims r ayment Detail	Кероп		
<u>Check</u> Number	<u>Check</u> <u>Date</u>	<u>District</u> <u>Name</u>	<u>Claim</u> Date	Transaction Type	<u>Amount</u>
244902	04/18/2023	Buena Vista Water Storage District	02/18/2023	Bill Review Fee	5.83
244902	04/18/2023	Buena Vista Water Storage District	02/18/2023	Bill Review Fee	8.50
244902	04/18/2023	Buena Vista Water Storage District	02/18/2023	Bill Review Fee	8.50
244902	04/18/2023	Buena Vista Water Storage District	02/18/2023	Bill Review Fee	14.92
244902	04/18/2023	San Luis & Delta-Mendota Water Authority	07/18/2022	Bill Review Fee	8.50
244902	04/18/2023	San Luis & Delta-Mendota Water Authority	07/18/2022	Bill Review Fee	14.21
244902	04/18/2023	Yorba Linda Water District	10/05/2021	Bill Review Fee	8.50
244902	04/18/2023	Yorba Linda Water District	10/05/2021	Bill Review Fee	30.68
244902	04/18/2023	Orange County Water District	10/03/2022	Bill Review Fee	8.50
244902	04/18/2023	Orange County Water District	10/03/2022	Bill Review Fee	2.56
244902	04/18/2023	Alameda County Water District	09/18/2022	Bill Review Fee	8.50
244902	04/18/2023	Alameda County Water District	09/18/2022	Bill Review Fee	3.82
244902	04/18/2023	Santa Fe Irrigation District	10/15/2022	Bill Review Fee	8.50
244902	04/18/2023	Santa Fe Irrigation District	10/15/2022	Bill Review Fee	5.05
244902	04/18/2023	Santa Fe Irrigation District	10/15/2022	Bill Review Fee	8.50
244902	04/18/2023	Panoche Water District	02/03/2023	Bill Review Fee	8.50
244902	04/18/2023	Panoche Water District	02/03/2023	Bill Review Fee	16.56
244902	04/18/2023	Mission Springs Water District	01/25/2023	Bill Review Fee	8.50
244902	04/18/2023	Mission Springs Water District	01/25/2023	Bill Review Fee	2.52
244902	04/18/2023	Walnut Valley Water District	01/19/2023	Bill Review Fee	8.50
244902	04/18/2023	Walnut Valley Water District	01/19/2023	Bill Review Fee	11.43
244902	04/18/2023	Walnut Valley Water District	01/19/2023	Bill Review Fee	8.50
244902	04/18/2023	Walnut Valley Water District	01/19/2023	Bill Review Fee	29.24
244902	04/18/2023	North Coast County Water District	01/19/2023	Bill Review Fee	8.50
244902	04/18/2023	Sweetwater Authority	01/04/2023	Bill Review Fee	8.50
244902	04/18/2023	Sweetwater Authority	01/04/2023	Bill Review Fee	5.94
244902	04/18/2023	Sweetwater Authority	01/04/2023	Bill Review Fee	8.50
244902	04/18/2023	Sweetwater Authority	01/04/2023	Bill Review Fee	12.29
244902	04/18/2023	Sweetwater Authority	01/19/2023	Bill Review Fee	8.50
244902	04/18/2023	Merced Irrigation District	01/24/2023	Bill Review Fee	8.50
244902	04/18/2023	Merced Irrigation District	01/24/2023	Bill Review Fee	21.56
244902	04/18/2023	Merced Irrigation District	01/24/2023	Bill Review Fee	8.50
244902	04/18/2023	Glenn-Colusa Irrigation District	06/21/2021	Bill Review Fee	8.50
244902	04/18/2023	Glenn-Colusa Irrigation District	06/21/2021	Bill Review Fee	7.06
244902	04/18/2023	Alameda County Water District	01/25/2021	Bill Review Fee	8.50
244902	04/18/2023	Alameda County Water District	01/25/2021	Bill Review Fee	9.21
244902	04/18/2023	Helix Water District	08/19/2021	Bill Review Fee	8.50
244902	04/18/2023	Helix Water District	08/19/2021	Bill Review Fee	17.80
244902	04/18/2023	Santa Clarita Valley Water Agency	09/02/2021	Bill Review Fee	8.50

to 04/30/2023

		3	•		
<u>Check</u> Number	<u>Check</u> <u>Date</u>	<u>District</u> <u>Name</u>	<u>Claim</u> Date	Transaction Type	<u>Amount</u>
244902	04/18/2023	Ramona Municipal Water District	05/05/2022	Bill Review Fee	8.50
244902	04/18/2023	East Contra Costa Irrigation District	03/03/2022	Bill Review Fee	8.50
244902	04/18/2023	East Contra Costa Irrigation District	03/03/2022	Bill Review Fee	1.54
244902	04/18/2023	East Contra Costa Irrigation District	03/03/2022	Bill Review Fee	8.50
244902	04/18/2023	East Contra Costa Irrigation District	03/03/2022	Bill Review Fee	1.98
244902	04/18/2023	East Contra Costa Irrigation District	03/03/2022	Bill Review Fee	8.50
244902	04/18/2023	East Contra Costa Irrigation District	03/03/2022	Bill Review Fee	1.54
244902	04/18/2023	East Contra Costa Irrigation District	03/03/2022	Bill Review Fee	8.50
244902	04/18/2023	East Contra Costa Irrigation District	03/03/2022	Bill Review Fee	1.98
244902	04/18/2023	Helix Water District	03/16/2022	Bill Review Fee	8.50
244902	04/18/2023	Helix Water District	03/16/2022	Bill Review Fee	54.54
244902	04/18/2023	East Contra Costa Irrigation District	03/03/2022	Bill Review Fee	8.50
244902	04/18/2023	East Contra Costa Irrigation District	03/03/2022	Bill Review Fee	2.13
244902	04/18/2023	South Coast Water District	01/10/2022	Bill Review Fee	8.50
244902	04/18/2023	South Coast Water District	01/10/2022	Bill Review Fee	11.29
244902	04/18/2023	Santa Clarita Valley Water Agency	03/01/2022	Bill Review Fee	8.50
244902	04/18/2023	Santa Clarita Valley Water Agency	03/01/2022	Bill Review Fee	1.56
244902	04/18/2023	Santa Clarita Valley Water Agency	03/01/2022	Bill Review Fee	8.50
244902	04/18/2023	Santa Clarita Valley Water Agency	03/01/2022	Bill Review Fee	1.56
244902	04/18/2023	South Coast Water District	01/10/2022	Bill Review Fee	8.50
244902	04/18/2023	South Coast Water District	01/10/2022	Bill Review Fee	5.65
244902	04/18/2023	South Coast Water District	01/10/2022	Bill Review Fee	8.50
244902	04/18/2023	South Coast Water District	01/10/2022	Bill Review Fee	10.15
244902	04/18/2023	Crescenta Valley Water District	12/29/2021	Bill Review Fee	8.50
244902	04/18/2023	Bard Water District	08/20/2012	Bill Review Fee	8.50
244902	04/18/2023	Bard Water District	08/20/2012	Bill Review Fee	26.20
244902	04/18/2023	Helix Water District	04/12/1989	Bill Review Fee	8.50
244902	04/18/2023	Helix Water District	04/12/1989	Bill Review Fee	3.45
244902	04/18/2023	Crescenta Valley Water District	09/25/2019	Bill Review Fee	8.50
244902	04/18/2023	Tahoe City Public Utility District	08/11/2020	Bill Review Fee	8.50
244902	04/18/2023	Tahoe City Public Utility District	05/08/2020	Bill Review Fee	8.50
244902	04/18/2023	Crescenta Valley Water District	09/25/2019	Bill Review Fee	8.50
244902	04/18/2023	Laguna Beach County Water District	10/29/2019	Bill Review Fee	8.50
244902	04/18/2023	Laguna Beach County Water District	10/29/2019	Bill Review Fee	5.90
244902	04/18/2023	Rancho California Water District	03/10/2023	Bill Review Fee	8.50
244903	04/18/2023	East Contra Costa Irrigation District	03/03/2022	Physical therapy	146.02
244904	04/18/2023	East Contra Costa Irrigation District	03/03/2022	Medical, general	202.62
244905	04/18/2023	East Contra Costa Irrigation District	03/03/2022	Physical therapy	187.91
244906	04/18/2023	East Contra Costa Irrigation District	03/03/2022	Physical therapy	146.02

Sorted By	Check Date
-----------	------------

From 04/16/2 to 04/30/2		ACWA Joint Powers Insurance Claims Payment Detail		Sorted By	Check Date
<u>Check</u> Number	<u>Check</u> <u>Date</u>	<u>District</u> <u>Name</u>	<u>Claim</u> Date	Transaction Type	<u>Amount</u>
244907	04/18/2023	East Contra Costa Irrigation District	03/03/2022	Physical therapy	146.02
244908	04/18/2023	East Contra Costa Irrigation District	03/03/2022	Physical therapy	187.91
244909	04/18/2023	Yolo County Flood Control & Water Conserva	11/21/1991	Life pension	84.00
244910	04/18/2023	Helix Water District	07/23/2019	Medical, general	256.16
244911	04/18/2023	Tahoe City Public Utility District	05/08/2020	Medical, general	131.33
244912	04/18/2023	East Contra Costa Irrigation District	03/03/2022	TTD	2,545.74
244913	04/18/2023	Vallecitos Water District	12/09/2022	Physical therapy	97.43
244914	04/18/2023	Vallecitos Water District	12/09/2022	Physical therapy	124.91
244915	04/18/2023	Helix Water District	07/27/2022	Mileage	9.04
244916	04/18/2023	Helix Water District	03/16/2022	Hospital (Outpatient)	6,664.79
244917	04/18/2023	Tahoe City Public Utility District	07/11/2022	Medical, general	160.00
244918	04/18/2023	Orange County Water District	10/03/2022	Medical, general	194.75
244919	04/18/2023	Alameda County Water District	03/13/2023	Medical, general	154.46
244920	04/18/2023	Alameda County Water District	09/18/2022	Medical, general	202.89
244921	04/18/2023	Fallbrook Public Utility District	03/06/2023	Medical, general	118.03
244922	04/18/2023	Glenn-Colusa Irrigation District	10/19/2021	Mileage	125.45
244923	04/18/2023	Sweetwater Authority	01/04/2023	Medical, general	134.61
244924	04/18/2023	Sweetwater Authority	01/04/2023	Medical, general	278.56
244925	04/18/2023	Walnut Valley Water District	01/19/2023	Physical therapy	514.31
244926	04/18/2023	Walnut Valley Water District	01/19/2023	Medical, general	174.52
244927	04/18/2023	San Luis & Delta-Mendota Water Authority	07/18/2022	Medical, general	88.28
244928	04/18/2023	Santa Fe Irrigation District	10/15/2022	Physical therapy	143.16
244929	04/18/2023	Merced Irrigation District	01/24/2023	Medical, general	112.79
244930	04/18/2023	Helix Water District	04/12/1989	Chiropractor	78.24
244931	04/18/2023	Helix Water District	03/16/2022	Surgery Costs	1,236.30
244932	04/18/2023	Helix Water District	02/04/2022	Medical, general	144.00
244933	04/18/2023	Helix Water District	01/09/2023	Medical, general	199.00
244934	04/18/2023	Sweetwater Authority	01/19/2023	Medical, general	144.00
244935	04/18/2023	Otay Water District	03/15/2023	Medical, general	316.00
244936	04/18/2023	Western Canal Water District	09/30/2021	Medical, general	81.04
244937	04/18/2023	Alameda County Water District	01/25/2021	Physical therapy	261.01
244938	04/18/2023	Alameda County Water District	03/19/2021	Medical, general	129.68
244939	04/18/2023	Buena Vista Water Storage District	02/18/2023	Surgery Costs	2,307.82
244940	04/18/2023	Desert Water Agency	08/22/2020	Med/Legal evaluation	432.20
244941	04/18/2023	Buena Vista Water Storage District	02/18/2023	Medical, general	188.96
244942	04/18/2023	Buena Vista Water Storage District	02/18/2023	Anesthesiologist	500.90

Santa Clarita Valley Water Agency

Santa Clarita Valley Water Agency

South Tahoe Public Utility District

244943

244944

244945

04/18/2023

04/18/2023

04/18/2023

148.06

148.06

580.00

03/01/2022 Physical therapy

03/01/2022 Physical therapy

06/25/2019 PPD

to 04/30/2023

<u>Check</u> Number	<u>Check</u> <u>Date</u>	<u>District</u> <u>Name</u>	<u>Claim</u> <u>Date</u>	Transaction Type	<u>Amount</u>
244946	04/18/2023	Pajaro/Sunny Mesa Community Services Dis	03/18/2023	Medical, general	189.34
244947	04/18/2023	Sweetwater Authority	03/19/2023	Diagnostics	36.30
2004712	04/19/2023	Moulton Niguel Water District	06/01/2020	Defense Attorney	12,540.00
2004713	04/19/2023	Moulton Niguel Water District	06/01/2020	Expense General	842.41
2004714	04/19/2023	Palo Verde Irrigation District	06/17/2021	Defense Attorney	4,820.00
2004715	04/19/2023	Palo Verde Irrigation District	06/17/2021	Expense General	2,190.95
2004716	04/19/2023	Helix Water District	04/26/2022	Defense Attorney	140.00
2004717	04/19/2023	Vallecitos Water District	08/29/2021	Defense Attorney	7,900.00
2004718	04/19/2023	Vallecitos Water District	08/29/2021	Expense General	697.29
244948	04/19/2023	Vallecitos Water District	02/28/2023	Liability- Bodily Injury	2,752.00
244949	04/19/2023	Buena Vista Water Storage District	06/22/2020	Liability- Bodily Injury	50,000.00
244950	04/19/2023	Oakdale Irrigation District	05/31/2021	Expense General	1,000.00
244951	04/19/2023	Merced Irrigation District	01/24/2023	Physical therapy	135.38
244952	04/19/2023	South Tahoe Public Utility District	08/21/2020	Physical therapy	437.87
244953	04/19/2023	El Dorado Irrigation District	02/09/2023	Medical, general	105.77
244954	04/19/2023	Vallecitos Water District	12/09/2022	Medical, general	197.64
244955	04/19/2023	South Tahoe Public Utility District	08/21/2020	Bill Review Fee	8.50
244955	04/19/2023	South Tahoe Public Utility District	08/21/2020	Bill Review Fee	1.79
244955	04/19/2023	South Coast Water District	01/10/2022	Bill Review Fee	8.50
244956	04/19/2023	Yorba Linda Water District	10/05/2021	Medical, general	695.27
244957	04/19/2023	Mission Springs Water District	01/25/2023	Medical, general	191.23
244958	04/19/2023	Laguna Beach County Water District	10/29/2019	Medical, general	157.79
244959	04/19/2023	Santa Clarita Valley Water Agency	09/02/2021	Med/Legal evaluation	1,316.25
244960	04/19/2023	Crescenta Valley Water District	12/29/2021	Med/Legal evaluation	1,316.25
244961	04/19/2023	South Coast Water District	01/10/2022	Physical therapy	580.26
244962	04/19/2023	Crescenta Valley Water District	09/25/2019	Med/Legal evaluation	650.00
244963	04/19/2023	Crescenta Valley Water District	09/25/2019	Med/Legal evaluation	2,140.42
244964	04/19/2023	Yuba County Water Agency	06/10/2022	Physical therapy	147.39
244965	04/19/2023	North Coast County Water District	01/19/2023	Diagnostics	60.67
244966	04/19/2023	Buena Vista Water Storage District	02/18/2023	Medical, general	112.79
244967	04/20/2023	Madera Irrigation District	08/06/2020	Expense General	914.37
244968	04/20/2023	Calaveras Public Utility District	09/28/2022	Medical, general	73.11
244969	04/20/2023	Woodbridge Irrigation District	01/24/2023	Medical, general	154.01
244970	04/20/2023	Buena Vista Water Storage District	02/18/2023	TTD	941.12
244971	04/20/2023	Banta Carbona Irrigation District	12/05/2022	Photocopy	241.46
244972	04/20/2023	Mission Springs Water District	08/21/2011	Med/Legal evaluation	503.75
244973	04/20/2023	Buena Vista Water Storage District	02/18/2023	Hospital (Outpatient)	5,720.17
244974	04/20/2023	Vista Irrigation District	02/04/2019	PPD	5,031.50
244975	04/20/2023	Vista Irrigation District	02/04/2019	PD penalty	503.15

to 04/30/2023

<u>Check</u> <u>Number</u>	<u>Check</u> Date	<u>District</u> <u>Name</u>	<u>Claim</u> <u>Date</u>	Transaction Type	<u>Amount</u>
244976	04/20/2023	Vista Irrigation District	06/07/2019	PD penalty	493.00
244977	04/20/2023	Vista Irrigation District	06/07/2019	PPD	4,930.00
244978	04/20/2023	Goleta Water District	01/11/2023	TTD	3,238.30
244979	04/20/2023	Carmichael Water District	09/28/2022	Medical, general	98.27
244980	04/20/2023	El Dorado Irrigation District	02/07/2023	Medical, general	142.77
244981	04/20/2023	Orange County Water District	03/15/2023	Medical, general	352.77
244982	04/20/2023	Mesa Water District	10/06/2021	Medical, general	144.56
244983	04/20/2023	Orange County Water District	02/28/2023	Physical therapy	139.20
244984	04/20/2023	Orange County Water District	03/15/2023	Physical therapy	119.45
244985	04/20/2023	Orange County Water District	02/28/2023	Medical, general	144.56
244986	04/20/2023	Orange County Water District	03/15/2023	Physical therapy	145.30
244987	04/20/2023	Thermalito Water & Sewer District	03/01/2023	Medical, general	228.87
244988	04/20/2023	Thermalito Water & Sewer District	03/01/2023	Medical, general	145.65
244989	04/20/2023	Consolidated Irrigation District	09/23/2021	Medical, general	57.63
244990	04/20/2023	Consolidated Irrigation District	09/23/2021	Bill Review Fee	8.50
244990	04/20/2023	Consolidated Irrigation District	09/23/2021	Bill Review Fee	1.08
244990	04/20/2023	El Dorado Irrigation District	07/14/2021	Bill Review Fee	8.50
244990	04/20/2023	El Dorado Irrigation District	07/14/2021	Bill Review Fee	18.88
244990	04/20/2023	Moulton Niguel Water District	08/18/2021	Bill Review Fee	8.50
244990	04/20/2023	Glenn-Colusa Irrigation District	11/29/2021	Bill Review Fee	8.50
244990	04/20/2023	Glenn-Colusa Irrigation District	11/29/2021	Bill Review Fee	6.38
244990	04/20/2023	Glenn-Colusa Irrigation District	11/29/2021	Bill Review Fee	8.50
244990	04/20/2023	Glenn-Colusa Irrigation District	11/29/2021	Bill Review Fee	25.87
244990	04/20/2023	Mesa Water District	10/06/2021	Bill Review Fee	8.50
244990	04/20/2023	Mesa Water District	10/06/2021	Bill Review Fee	1.90
244990	04/20/2023	Otay Water District	06/15/2022	Bill Review Fee	8.50
244990	04/20/2023	Otay Water District	06/15/2022	Bill Review Fee	23.82
244990	04/20/2023	Helix Water District	07/23/2019	Bill Review Fee	8.50
244990	04/20/2023	Helix Water District	07/23/2019	Bill Review Fee	11.70
244990	04/20/2023	Vallecitos Water District	01/19/2011	Bill Review Fee	8.50
244990	04/20/2023	Vallecitos Water District	01/19/2011	Bill Review Fee	0.80
244990	04/20/2023	East Contra Costa Irrigation District	10/05/2020	Bill Review Fee	8.50
244990	04/20/2023	East Contra Costa Irrigation District	10/05/2020	Bill Review Fee	3.99
244990	04/20/2023	East Contra Costa Irrigation District	10/05/2020	Bill Review Fee	8.50
244990	04/20/2023	East Contra Costa Irrigation District	10/05/2020	Bill Review Fee	2.53
244990	04/20/2023	Merced Irrigation District	04/21/2020	Bill Review Fee	8.50
244990	04/20/2023	Merced Irrigation District	04/21/2020	Bill Review Fee	2.27
244990	04/20/2023	Thermalito Water & Sewer District	03/01/2023	Bill Review Fee	8.50
244990	04/20/2023	Thermalito Water & Sewer District	03/01/2023	Bill Review Fee	6.43

to 04/30/2023

<u>Check</u> Number	<u>Check</u> Date	<u>District</u> Name	- <u>Claim</u> Date	Transaction Type	Amount
244990	04/20/2023	Fallbrook Public Utility District	03/06/2023	Bill Review Fee	8.50
244990	04/20/2023	Fallbrook Public Utility District	03/06/2023	Bill Review Fee	3.52
244990	04/20/2023	Thermalito Water & Sewer District	03/01/2023	Bill Review Fee	8.50
244990	04/20/2023	Thermalito Water & Sewer District	03/01/2023	Bill Review Fee	10.10
244990	04/20/2023	Orange County Water District	02/28/2023	Bill Review Fee	8.50
244990	04/20/2023	Orange County Water District	02/28/2023	Bill Review Fee	1.90
244990	04/20/2023	Orange County Water District	02/28/2023	Bill Review Fee	8.50
244990	04/20/2023	Orange County Water District	02/28/2023	Bill Review Fee	1.83
244990	04/20/2023	El Dorado Irrigation District	02/07/2023	Bill Review Fee	8.50
244990	04/20/2023	El Dorado Irrigation District	02/07/2023	Bill Review Fee	10.78
244990	04/20/2023	Buena Vista Water Storage District	02/18/2023	Bill Review Fee	8.50
244990	04/20/2023	Buena Vista Water Storage District	02/18/2023	Bill Review Fee	252.36
244990	04/20/2023	Woodbridge Irrigation District	01/24/2023	Bill Review Fee	8.50
244990	04/20/2023	Woodbridge Irrigation District	01/24/2023	Bill Review Fee	11.25
244990	04/20/2023	Buena Vista Water Storage District	02/18/2023	Bill Review Fee	8.50
244990	04/20/2023	Buena Vista Water Storage District	02/18/2023	Bill Review Fee	0.13
244990	04/20/2023	Orange County Water District	03/15/2023	Bill Review Fee	8.50
244990	04/20/2023	Orange County Water District	03/15/2023	Bill Review Fee	1.91
244990	04/20/2023	Orange County Water District	03/15/2023	Bill Review Fee	8.50
244990	04/20/2023	Orange County Water District	03/15/2023	Bill Review Fee	1.57
244990	04/20/2023	Orange County Water District	03/15/2023	Bill Review Fee	8.50
244990	04/20/2023	Orange County Water District	03/15/2023	Bill Review Fee	4.64
244990	04/20/2023	Otay Water District	03/15/2023	Bill Review Fee	8.50
244990	04/20/2023	Pajaro/Sunny Mesa Community Services Dis	03/18/2023	Bill Review Fee	8.50
244990	04/20/2023	Pajaro/Sunny Mesa Community Services Dis	03/18/2023	Bill Review Fee	7.01
244990	04/20/2023	Florin Resource Conservation District/Elk Gro	03/21/2023	Bill Review Fee	8.50
244990	04/20/2023	Desert Water Agency	03/20/2023	Bill Review Fee	8.50
244990	04/20/2023	Desert Water Agency	03/20/2023	Bill Review Fee	3.04
244990	04/20/2023	Alameda County Water District	03/16/2023	Bill Review Fee	8.50
244990	04/20/2023	Alameda County Water District	03/16/2023	Bill Review Fee	4.09
244990	04/20/2023	East Contra Costa Irrigation District	03/17/2023	Bill Review Fee	8.50
244990	04/20/2023	Sacramento Suburban Water District	03/08/2023	Bill Review Fee	8.50
244990	04/20/2023	Carmichael Water District	09/28/2022	Bill Review Fee	8.50
244990	04/20/2023	Carmichael Water District	09/28/2022	Bill Review Fee	15.62
244990	04/20/2023	El Toro Water District	10/26/2022	Bill Review Fee	8.50
244990	04/20/2023	Calaveras Public Utility District	09/28/2022	Bill Review Fee	8.50
244990	04/20/2023	Calaveras Public Utility District	09/28/2022	Bill Review Fee	0.19
244990	04/20/2023	Fresno Metropolitan Flood Control District	07/19/2022	Bill Review Fee	8.50
244990	04/20/2023	Cucamonga Valley Water District	08/10/2022	Bill Review Fee	8.50

Claims Payment Detail Report to 04/30/2023 Check District Claim Check Number Name Date **Transaction Type** Date Amount 244990 04/20/2023 Cucamonga Valley Water District 08/10/2022 **Bill Review Fee** 3.63 244990 04/20/2023 Ramona Municipal Water District 01/26/2023 **Bill Review Fee** 8.50 244990 04/20/2023 Ramona Municipal Water District 01/26/2023 **Bill Review Fee** 19.44 244990 04/20/2023 02/01/2023 **Bill Review Fee** Citrus Heights Water District 8.50 244990 04/20/2023 Citrus Heights Water District 02/01/2023 **Bill Review Fee** 16.35 244990 04/20/2023 North Coast County Water District 01/19/2023 **Bill Review Fee** 8.50 244990 04/20/2023 Walnut Valley Water District 01/19/2023 **Bill Review Fee** 8.50 244990 04/20/2023 Walnut Valley Water District 01/19/2023 **Bill Review Fee** 1.94 04/20/2023 01/24/2023 8.50 244990 Merced Irrigation District **Bill Review Fee** 244990 04/20/2023 Merced Irrigation District 01/24/2023 **Bill Review Fee** 25.05 04/20/2023 Florin Resource Conservation District/Elk Gr 01/09/2023 **Bill Review Fee** 8.50 244990 244990 04/20/2023 Amador Water Agency 12/09/2022 **Bill Review Fee** 8.50 244990 04/20/2023 Sweetwater Authority 01/04/2023 **Bill Review Fee** 8.50 244990 04/20/2023 01/04/2023 **Bill Review Fee** Sweetwater Authority 11.63 244990 04/20/2023 Rancho California Water District 03/10/2023 **Bill Review Fee** 8.50 8.50 244990 04/20/2023 Fallbrook Public Utility District 04/02/2023 **Bill Review Fee** 244990 04/20/2023 Fallbrook Public Utility District 04/02/2023 **Bill Review Fee** 9.58 244991 04/20/2023 06/15/2022 112.79 **Otay Water District** Medical, general 244992 04/20/2023 **Desert Water Agency** 03/20/2023 Medical, general 230.70 244993 04/20/2023 07/14/2021 163.59 El Dorado Irrigation District Medical, general 244994 04/20/2023 Merced Irrigation District 04/21/2020 Medical, general 120.80 244995 04/20/2023 East Contra Costa Irrigation District 10/05/2020 Medical, general 211.85 244996 04/20/2023 East Contra Costa Irrigation District 10/05/2020 Medical, general 134.33 04/20/2023 Case management service 244997 **Clear Creek Community Services District** 10/19/2021 1,720.46 244998 04/20/2023 Tahoe City Public Utility District 08/11/2020 516.60 Case management service 244999 04/20/2023 East Contra Costa Irrigation District 03/03/2022 Case management service 2,002.86 245000 04/20/2023 **Otay Water District** 03/15/2023 Case management service 2,591.59 245001 04/20/2023 Otay Water District 03/22/2022 Case management service 415.80 245002 04/20/2023 11/15/2022 330.00 Sweetwater Authority Physical therapy 245003 04/20/2023 Solano County Water Agency 11/02/2022 Diagnostics 360.49 245004 04/20/2023 Panoche Water District 08/17/2019 Mileage 47.75 245005 04/20/2023 **Diablo Water District** 12/07/2021 PPD 11,392.86 245006 04/20/2023 South Coast Water District 01/27/2023 150.00 Physical therapy 245007 04/20/2023 Goleta Water District 03/02/2021 Legal (Defense) 228.00 245008 04/20/2023 Rowland Water District 03/24/2021 Legal (Defense) 482.28 245009 04/20/2023 Vallecitos Water District 01/19/2011 60.82 Diagnostics 245010 04/20/2023 Alameda County Water District 03/16/2023 Physical therapy 217.11 245011 04/20/2023 Fallbrook Public Utility District 04/02/2023 Medical, general 508.90

ACWA Joint Powers Insurance Authority

From 04/16/2023

245012

04/20/2023

Fallbrook Public Utility District

03/06/2023

Medical, general

187.21

to 04/30/2023

<u>Check</u> <u>Number</u>	<u>Check</u> <u>Date</u>	<u>District</u> <u>Name</u>	Claim Date	Transaction Type	<u>Amount</u>
245013	04/20/2023	Cucamonga Valley Water District	08/10/2022	Medical, general	192.87
245014	04/20/2023	Ramona Municipal Water District	01/26/2023	Medical, general	61.68
245015	04/20/2023	Helix Water District	07/23/2019	Chiropractor	265.05
245016	04/20/2023	Sweetwater Authority	01/04/2023	Medical, general	263.58
245017	04/20/2023	Otay Water District	01/01/2023	Physical therapy	75.66
245018	04/20/2023	Glenn-Colusa Irrigation District	11/29/2021	Physical therapy	144.47
245019	04/20/2023	South Coast Water District	09/26/2022	Deposition/Witness fees	386.75
245020	04/20/2023	Merced Irrigation District	01/24/2023	Diagnostics	212.65
245021	04/20/2023	Tahoe City Public Utility District	04/06/2023	TTD	1,026.71
245022	04/20/2023	Walnut Valley Water District	01/19/2023	Medical, general	251.10
245023	04/20/2023	Vista Irrigation District	04/09/2023	Pharmacy	113.69
245024	04/20/2023	Otay Water District	03/15/2023	Medical, general	206.53
245025	04/20/2023	Glenn-Colusa Irrigation District	11/29/2021	Medical, general	81.04
245026	04/20/2023	Las Virgenes Municipal Water District	04/10/2023	TTD	1,376.00
245027	04/20/2023	El Toro Water District	10/26/2022	Medical, general	85.11
245028	04/20/2023	Amador Water Agency	12/09/2022	Diagnostics	167.31
245029	04/20/2023	Sacramento Suburban Water District	03/08/2023	Medical, general	161.23
245030	04/20/2023	Fresno Metropolitan Flood Control District	07/19/2022	Medical, general	229.47
245031	04/20/2023	Florin Resource Conservation District/Elk Gro	01/09/2023	Medical, general	143.60
245032	04/20/2023	North Coast County Water District	01/19/2023	Medical, general	151.57
245033	04/20/2023	Florin Resource Conservation District/Elk Gro	03/21/2023	Medical, general	130.60
245034	04/20/2023	East Contra Costa Irrigation District	03/17/2023	Medical, general	109.71
245035	04/20/2023	South Coast Water District	01/10/2022	Medical, general	13.99
245036	04/20/2023	Buena Vista Water Storage District	02/18/2023	Diagnostics	51.19
245037	04/20/2023	Moulton Niguel Water District	08/18/2021	Medical, general	169.95
245038	04/20/2023	Citrus Heights Water District	02/01/2023	Medical, general	56.50
245039	04/20/2023	Alameda County Water District	03/19/2021	PPD	580.00
245040	04/20/2023	Pajaro/Sunny Mesa Community Services Dis	03/18/2023	Chiropractor	252.44
2004719	04/24/2023	Helix Water District	07/23/2019	PPD	580.00
2004720	04/24/2023	Mesa Water District	10/31/2012	Life pension	272.22
2004721	04/24/2023	Alameda CFC & WCD, Zone 7 Water Agency	07/01/2019	Defense Attorney	328.00
2004722	04/24/2023	Rancho California Water District	07/04/2020	Defense Attorney	15,979.00
2004723	04/24/2023	Rancho California Water District	07/04/2020	Expense General	47.62
2004724	04/24/2023	Santa Clarita Valley Water Agency	04/28/2022	Defense Attorney	171.00
2004725	04/24/2023	Santa Clarita Valley Water Agency	06/01/2020	Defense Attorney	7,201.00
2004726	04/24/2023	Santa Clarita Valley Water Agency	06/01/2020	Expense General	11.76
2004727	04/24/2023	El Toro Water District	08/07/2018	Defense Attorney	3,344.00
2004728	04/24/2023	El Toro Water District	08/07/2018	Expense General	2.25
2004729	04/24/2023	Chino Basin Water Conservation District	01/24/2019	Defense Attorney	5,054.00

to 04/30/2023

Chask			<u>Olaim</u>		
<u>Check</u> Number	<u>Check</u> <u>Date</u>	<u>District</u> <u>Name</u>	<u>Claim</u> Date	Transaction Type	<u>Amount</u>
2004730	04/24/2023	Foothill Municipal Water District	04/21/2019	Defense Attorney	1,425.00
2004731	04/24/2023	Santa Clarita Valley Water Agency	08/13/2020	Defense Attorney	133.00
2004732	04/24/2023	Cucamonga Valley Water District	06/10/2021	Defense Attorney	570.00
2004733	04/24/2023	Cucamonga Valley Water District	06/10/2021	Expense General	270.50
2004734	04/24/2023	Otay Water District	08/04/2021	Defense Attorney	675.00
2004735	04/24/2023	Otay Water District	08/04/2021	Expense General	6.67
2004736	04/24/2023	Las Virgenes Municipal Water District	09/18/2019	Legal (Defense)	336.00
2004737	04/24/2023	Circle Oaks County Water District	02/27/2023	Adjuster	1,245.85
2004738	04/24/2023	Rancho California Water District	03/18/2008	Pharmacy	122.91
2004739	04/24/2023	Corcoran Irrigation District	01/09/2015	Pharmacy	27.24
2004740	04/24/2023	Bard Water District	08/20/2012	Pharmacy	474.11
2004741	04/24/2023	Solano Irrigation District	02/09/2012	Pharmacy	17.93
2004742	04/24/2023	Kaweah Delta Water Conservation District	10/07/2014	Pharmacy	30.68
2004743	04/24/2023	Carmichael Water District	12/12/2019	Pharmacy	203.38
2004744	04/24/2023	Otay Water District	01/01/2023	Pharmacy	17.99
2004745	04/24/2023	Sweetwater Authority	04/10/2023	Pharmacy	3.38
2004746	04/24/2023	Tahoe City Public Utility District	04/06/2023	Pharmacy	28.75
245041	04/25/2023	Sutter Extension Water District	09/01/2019	Expert	5,887.75
245042	04/25/2023	Buena Vista Water Storage District	06/22/2020	Expert	3,387.50
245043	04/25/2023	Orange County Water District	02/15/2023	Liability - Property Damage	2,889.81
245044	04/25/2023	Laguna Irrigation District	04/01/2023	Property - District Property	4,332.02
245045	04/25/2023	Tuolumne Utilities District	08/22/2022	Property - District Property	4,432.54
245046	04/25/2023	Rainbow Municipal Water District	08/09/2022	Liability - Property Damage	11,462.82
245047	04/25/2023	Rainbow Municipal Water District	08/09/2022	Liability - Property Damage	2,343.65
245048	04/25/2023	South Coast Water District	01/10/2022	Physical therapy	255.82
245049	04/25/2023	Merced Irrigation District	01/24/2023	Physical therapy	135.38
245050	04/25/2023	Merced Irrigation District	01/24/2023	Physical therapy	135.38
245051	04/25/2023	Goleta Water District	08/30/2021	Med/Legal evaluation	4,535.00
245052	04/25/2023	South Tahoe Public Utility District	06/16/2021	Physical therapy	490.53
245053	04/25/2023	Kaweah Delta Water Conservation District	03/22/2022	TTD	1,228.87
245054	04/25/2023	El Toro Water District	05/31/2018	Physical therapy	271.06
245055	04/25/2023	El Toro Water District	05/31/2018	Physical therapy	135.53
245056	04/25/2023	Otay Water District	03/15/2023	Medical, general	766.77
245057	04/25/2023	Orange County Water District	03/15/2023	Medical, general	144.56
245058	04/25/2023	Orange County Water District	03/09/2023	Medical, general	198.19
245059	04/25/2023	Western Canal Water District	03/24/2023	Medical, general	172.75
245060	04/25/2023	Western Canal Water District	03/24/2023	Bill Review Fee	8.50
245060	04/25/2023	Western Canal Water District	03/24/2023	Bill Review Fee	7.62
245060	04/25/2023	Fallbrook Public Utility District	04/02/2023	Bill Review Fee	8.50

to 04/30/2023

<u>Check</u> <u>Number</u>	<u>Check</u> <u>Date</u>	<u>District</u> <u>Name</u>	<u>Claim</u> <u>Date</u>	Transaction Type	<u>Amount</u>
245060	04/25/2023	Fallbrook Public Utility District	04/02/2023	Bill Review Fee	2.60
245060	04/25/2023	Orange County Water District	03/09/2023	Bill Review Fee	8.50
245060	04/25/2023	Orange County Water District	03/09/2023	Bill Review Fee	2.61
245060	04/25/2023	Orange County Water District	03/15/2023	Bill Review Fee	8.50
245060	04/25/2023	Orange County Water District	03/15/2023	Bill Review Fee	1.90
245060	04/25/2023	Sweetwater Authority	03/14/2023	Bill Review Fee	8.50
245060	04/25/2023	Sweetwater Authority	03/14/2023	Bill Review Fee	5.76
245060	04/25/2023	Otay Water District	03/15/2023	Bill Review Fee	8.50
245060	04/25/2023	Sacramento Suburban Water District	03/08/2023	Bill Review Fee	8.50
245060	04/25/2023	Alameda County Water District	03/16/2023	Bill Review Fee	8.50
245060	04/25/2023	Alameda County Water District	03/16/2023	Bill Review Fee	2.17
245060	04/25/2023	Sacramento Suburban Water District	03/08/2023	Bill Review Fee	8.50
245060	04/25/2023	Merced Irrigation District	01/24/2023	Bill Review Fee	8.50
245060	04/25/2023	Merced Irrigation District	01/24/2023	Bill Review Fee	8.50
245060	04/25/2023	Yuba County Water Agency	12/08/2022	Bill Review Fee	8.50
245060	04/25/2023	Yuba County Water Agency	12/08/2022	Bill Review Fee	0.83
245060	04/25/2023	Yuba County Water Agency	12/08/2022	Bill Review Fee	8.50
245060	04/25/2023	Yuba County Water Agency	12/08/2022	Bill Review Fee	6.36
245060	04/25/2023	Helix Water District	07/27/2022	Bill Review Fee	8.50
245060	04/25/2023	Helix Water District	07/27/2022	Bill Review Fee	13.06
245060	04/25/2023	South Tahoe Public Utility District	07/14/2022	Bill Review Fee	8.50
245060	04/25/2023	South Tahoe Public Utility District	07/14/2022	Bill Review Fee	8.50
245060	04/25/2023	Tahoe City Public Utility District	07/11/2022	Bill Review Fee	8.50
245060	04/25/2023	Tulare Irrigation District	09/12/2022	Bill Review Fee	8.50
245060	04/25/2023	Tulare Irrigation District	09/12/2022	Bill Review Fee	6.91
245060	04/25/2023	El Toro Water District	05/31/2018	Bill Review Fee	8.50
245060	04/25/2023	El Toro Water District	05/31/2018	Bill Review Fee	5.98
245060	04/25/2023	El Toro Water District	05/31/2018	Bill Review Fee	8.50
245060	04/25/2023	El Toro Water District	05/31/2018	Bill Review Fee	11.97
245060	04/25/2023	San Luis Water District	08/09/2013	Bill Review Fee	8.50
245060	04/25/2023	San Luis Water District	08/09/2013	Bill Review Fee	1.70
245060	04/25/2023	Sweetwater Authority	01/21/2020	Bill Review Fee	8.50
245060	04/25/2023	Sweetwater Authority	01/21/2020	Bill Review Fee	22.05
245060	04/25/2023	Laguna Beach County Water District	10/29/2019	Bill Review Fee	8.50
245060	04/25/2023	Walnut Valley Water District	12/26/2019	Bill Review Fee	8.50
245060	04/25/2023	Walnut Valley Water District	12/26/2019	Bill Review Fee	4.55
245060	04/25/2023	Crescenta Valley Water District	09/25/2019	Bill Review Fee	8.50
245060	04/25/2023	Crescenta Valley Water District	09/25/2019	Bill Review Fee	11.88
245060	04/25/2023	Tahoe City Public Utility District	08/11/2020	Bill Review Fee	8.50

to 04/30/2023

<u>Check</u> Number	<u>Check</u> <u>Date</u>	<u>District</u> <u>Name</u>	<u>Claim</u> Date	Transaction Type	<u>Amount</u>
245060	04/25/2023	Helix Water District	03/16/2022	Bill Review Fee	8.50
245060	04/25/2023	Helix Water District	03/16/2022	Bill Review Fee	23.82
245060	04/25/2023	South Coast Water District	01/10/2022	Bill Review Fee	8.50
245060	04/25/2023	South Coast Water District	01/10/2022	Bill Review Fee	11.29
245060	04/25/2023	Santa Clarita Valley Water Agency	03/01/2022	Bill Review Fee	8.50
245060	04/25/2023	Santa Clarita Valley Water Agency	03/01/2022	Bill Review Fee	1.22
245060	04/25/2023	Crescenta Valley Water District	12/29/2021	Bill Review Fee	8.50
245060	04/25/2023	Crescenta Valley Water District	12/29/2021	Bill Review Fee	37.80
245060	04/25/2023	South Tahoe Public Utility District	06/16/2021	Bill Review Fee	8.50
245060	04/25/2023	South Tahoe Public Utility District	06/16/2021	Bill Review Fee	2.00
245060	04/25/2023	Merced Irrigation District	10/29/2020	Bill Review Fee	8.50
245060	04/25/2023	Merced Irrigation District	10/29/2020	Bill Review Fee	20.82
245060	04/25/2023	Rowland Water District	03/24/2021	Bill Review Fee	8.50
245060	04/25/2023	Orange County Water District	01/28/2021	Bill Review Fee	8.50
245060	04/25/2023	Orange County Water District	01/28/2021	Bill Review Fee	10.54
245060	04/25/2023	South Coast Water District	02/10/2021	Bill Review Fee	8.50
245060	04/25/2023	South Coast Water District	02/10/2021	Bill Review Fee	26.21
245060	04/25/2023	Glenn-Colusa Irrigation District	11/29/2021	Bill Review Fee	8.50
245061	04/25/2023	South Tahoe Public Utility District	08/21/2020	TTD	1,113.80
245062	04/25/2023	South Tahoe Public Utility District	06/16/2021	TTD	2,712.62
245063	04/25/2023	San Luis Water District	08/09/2013	DME Supplies	76.43
245064	04/25/2023	Tahoe City Public Utility District	07/11/2022	Chiropractor	824.10
245065	04/25/2023	Ramona Municipal Water District	10/03/2017	PPD	8,078.57
245066	04/25/2023	Sacramento Suburban Water District	03/08/2023	Diagnostics	145.96
245067	04/25/2023	Mesa Water District	07/30/2020	TTD	2,314.58
245068	04/25/2023	Truckee Donner Public Utility District	03/31/2021	Mileage	42.44
245069	04/25/2023	Alameda County Water District	09/18/2022	Photocopy	289.52
245070	04/25/2023	Santa Clarita Valley Water Agency	03/01/2022	TTD	3,079.42
245071	04/25/2023	Crescenta Valley Water District	12/29/2021	Medical, general	209.63
245072	04/25/2023	Santa Clarita Valley Water Agency	09/02/2021	PPD	580.00
245073	04/25/2023	Helix Water District	07/27/2022	TTD	2,328.34
245074	04/25/2023	South Tahoe Public Utility District	07/14/2022	Physical therapy	159.66
245075	04/25/2023	South Tahoe Public Utility District	07/14/2022	Physical therapy	159.66
245076	04/25/2023	Santa Clarita Valley Water Agency	03/01/2022	Pharmacy	241.41
245077	04/25/2023	Laguna Beach County Water District	10/29/2019	Physical therapy	828.27
245078	04/25/2023	Helix Water District	07/23/2019	DME Supplies	865.72
245079	04/25/2023	Fallbrook Public Utility District	04/02/2023	Physical therapy	137.93
245080	04/25/2023	Alameda County Water District	03/16/2023	Physical therapy	115.39
245081	04/25/2023	Yuba County Water Agency	12/08/2022	Physical therapy	228.68

to 04/30/2023

<u>Check</u> Number	<u>Check</u> Date	<u>District</u> <u>Name</u>	<u>Claim</u> <u>Date</u>	Transaction Type	<u>Amount</u>
245082	04/25/2023	Orange County Water District	01/28/2021	Medical, general	168.65
245083	04/25/2023	Tulare Irrigation District	09/12/2022	Medical, general	73.76
245084	04/25/2023	Helix Water District	07/27/2022	Medical, general	88.28
245085	04/25/2023	Walnut Valley Water District	12/26/2019	Medical, general	54.66
245086	04/25/2023	Yuba County Water Agency	12/08/2022	Medical, general	107.68
245087	04/25/2023	Crescenta Valley Water District	09/25/2019	Diagnostics	269.28
245088	04/25/2023	Otay Water District	03/15/2023	TTD	2,991.50
245089	04/25/2023	Merced Irrigation District	10/29/2020	Medical, general	115.74
245090	04/25/2023	Walnut Valley Water District	12/26/2019	TTD	2,137.06
245091	04/25/2023	Sweetwater Authority	01/21/2020	Medical, general	158.02
245092	04/25/2023	Helix Water District	03/16/2022	Medical, general	112.27
245093	04/25/2023	Sweetwater Authority	03/14/2023	Medical, general	115.20
245094	04/25/2023	Merced Irrigation District	01/24/2023	TTD	1,563.34
245095	04/25/2023	Glenn-Colusa Irrigation District	11/29/2021	Mileage	12.58
245096	04/25/2023	Tahoe City Public Utility District	08/11/2020	Physical therapy	146.76
245097	04/25/2023	Sacramento Suburban Water District	03/08/2023	Diagnostics	11.80
245098	04/25/2023	South Coast Water District	02/10/2021	Medical, general	201.33
245099	04/25/2023	Santa Clarita Valley Water Agency	03/01/2022	Physical therapy	115.48
245100	04/26/2023	Fresno Metropolitan Flood Control District	02/25/2023	Liability - Property Damage	15,000.00
245101	04/26/2023	Ramona Municipal Water District	11/28/2022	Liability - Property Damage	4,109.06
245102	04/26/2023	El Toro Water District	05/31/2018	Physical therapy	135.53
245103	04/26/2023	Orange County Water District	02/28/2023	Medical, general	144.56
245104	04/26/2023	Orange County Water District	03/15/2023	Medical, general	144.56
245105	04/26/2023	Consolidated Irrigation District	09/23/2021	Medical, general	195.42
245106	04/26/2023	Consolidated Irrigation District	09/23/2021	Medical, general	195.42
245107	04/26/2023	Consolidated Irrigation District	09/23/2021	Bill Review Fee	8.50
245107	04/26/2023	Consolidated Irrigation District	09/23/2021	Bill Review Fee	3.68
245107	04/26/2023	Consolidated Irrigation District	09/23/2021	Bill Review Fee	8.50
245107	04/26/2023	Consolidated Irrigation District	09/23/2021	Bill Review Fee	3.68
245107	04/26/2023	Clear Creek Community Services District	10/19/2021	Bill Review Fee	8.50
245107	04/26/2023	Clear Creek Community Services District	10/19/2021	Bill Review Fee	26.36
245107	04/26/2023	El Toro Water District	05/31/2018	Bill Review Fee	8.50
245107	04/26/2023	El Toro Water District	05/31/2018	Bill Review Fee	5.98
245107	04/26/2023	Orange County Water District	03/15/2023	Bill Review Fee	8.50
245107	04/26/2023	Orange County Water District	03/15/2023	Bill Review Fee	1.90
245107	04/26/2023	Orange County Water District	02/28/2023	Bill Review Fee	8.50
245107	04/26/2023	Orange County Water District	02/28/2023	Bill Review Fee	1.90
245107	04/26/2023	Merced Irrigation District	01/24/2023	Bill Review Fee	8.50
245107	04/26/2023	Merced Irrigation District	01/24/2023	Bill Review Fee	20.82

to 04/30/2023

<u>Check</u> <u>Number</u>	<u>Check</u> <u>Date</u>	<u>District</u> <u>Name</u>	<u>Claim</u> Date	Transaction Type	<u>Amount</u>
245107	04/26/2023	Otay Water District	06/15/2022	Bill Review Fee	8.50
245107	04/26/2023	Otay Water District	06/15/2022	Bill Review Fee	10.79
245108	04/26/2023	Sweetwater Authority	11/15/2022	Medical, general	35.04
245109	04/26/2023	Otay Water District	06/15/2022	Physical therapy	129.51
245110	04/26/2023	Merced Irrigation District	01/24/2023	Medical, general	115.74
245111	04/26/2023	Clear Creek Community Services District	10/19/2021	Medical, general	184.02
245112	04/26/2023	La Habra Heights County Water District	09/07/2022	Liability - Property Damage1	41,960.60
	04/27/2023	East Contra Costa Irrigation District	03/03/2022	TTD	2,545.74
	04/27/2023	South Tahoe Public Utility District	06/25/2019	PPD	580.00
2004747	04/27/2023	South Coast Water District	10/01/2022	Liability - Property Damage	7,500.00
2004748	04/27/2023	La Habra Heights County Water District	09/07/2022	Liability - Property Damage1	41,960.60
245113	04/27/2023	Panoche Water District	11/01/2016	Expert	690.00
245114	04/27/2023	Panoche Water District	11/01/2016	Expert	517.50
245115	04/27/2023	Moulton Niguel Water District	06/01/2020	Expert	10,000.00
245116	04/27/2023	El Dorado Irrigation District	11/23/2022	Liability - Small Claims	2,490.57
245117	04/27/2023	Madera-Chowchilla Water and Power Author	03/15/2023	Property - District Property	6,122.71
245118	04/27/2023	Sacramento Suburban Water District	04/01/2023	Liability - Property Damage	4,709.76
245119	04/27/2023	South Coast Water District	01/10/2022	TTD	2,197.86
245120	04/27/2023	Mission Springs Water District	01/25/2023	Physical therapy	368.11
245121	04/27/2023	Sweetwater Authority	01/04/2023	Bill Review Fee	8.50
245121	04/27/2023	Sweetwater Authority	01/04/2023	Bill Review Fee	12.27
245121	04/27/2023	Westborough Water District	11/03/2022	Bill Review Fee	8.50
245121	04/27/2023	Water Employee Services Authority	10/26/2022	Bill Review Fee	8.50
245121	04/27/2023	Water Employee Services Authority	10/26/2022	Bill Review Fee	4.76
245121	04/27/2023	Santa Fe Irrigation District	10/15/2022	Bill Review Fee	8.50
245121	04/27/2023	Santa Fe Irrigation District	10/15/2022	Bill Review Fee	18.45
245121	04/27/2023	Alameda County Water District	06/28/2022	Bill Review Fee	8.50
245121	04/27/2023	Alameda County Water District	06/28/2022	Bill Review Fee	2.11
245121	04/27/2023	Vallecitos Water District	03/06/2023	Bill Review Fee	8.50
245121	04/27/2023	Vallecitos Water District	03/06/2023	Bill Review Fee	2.60
245121	04/27/2023	East Contra Costa Irrigation District	03/17/2023	Bill Review Fee	8.50
245121	04/27/2023	Alameda County Water District	03/16/2023	Bill Review Fee	8.50
245121	04/27/2023	Alameda County Water District	03/16/2023	Bill Review Fee	2.91
245121	04/27/2023	Sacramento Suburban Water District	03/08/2023	Bill Review Fee	8.50
245121	04/27/2023	Florin Resource Conservation District/Elk Gro		Bill Review Fee	8.50
245121	04/27/2023	South Coast Water District	01/27/2023	Bill Review Fee	8.50
245121	04/27/2023	South Coast Water District	01/27/2023	Bill Review Fee	9.94
245121	04/27/2023	Water Employee Services Authority	03/10/2023	Bill Review Fee	8.50
245121	04/27/2023	Water Employee Services Authority	03/10/2023	Bill Review Fee	4.76

to 04/30/2023

<u>Check</u> Number	<u>Check</u> Date	<u>District</u> <u>Name</u>	<u>Claim</u> Date	Transaction Type	<u>Amount</u>
245121	04/27/2023	North Coast County Water District	02/06/2023	Bill Review Fee	8.50
245121	04/27/2023	Tahoe City Public Utility District	08/11/2020	Bill Review Fee	8.50
245121	04/27/2023	San Luis Water District	09/04/2020	Bill Review Fee	8.50
245121	04/27/2023	San Luis Water District	09/04/2020	Bill Review Fee	25.00
245121	04/27/2023	Tahoe City Public Utility District	05/08/2020	Bill Review Fee	8.50
245121	04/27/2023	Tahoe City Public Utility District	05/08/2020	Bill Review Fee	1.10
245121	04/27/2023	Walnut Valley Water District	12/26/2019	Bill Review Fee	8.50
245121	04/27/2023	Walnut Valley Water District	12/26/2019	Bill Review Fee	6.74
245121	04/27/2023	Water Employee Services Authority	09/28/2017	Bill Review Fee	8.50
245121	04/27/2023	Water Employee Services Authority	09/28/2017	Bill Review Fee	15.31
245121	04/27/2023	Patterson Irrigation District	08/09/2012	Bill Review Fee	8.50
245121	04/27/2023	Patterson Irrigation District	08/09/2012	Bill Review Fee	25.00
245121	04/27/2023	Kaweah Delta Water Conservation District	10/07/2014	Bill Review Fee	8.50
245121	04/27/2023	Kaweah Delta Water Conservation District	10/07/2014	Bill Review Fee	12.20
245121	04/27/2023	Helix Water District	04/12/1989	Bill Review Fee	8.50
245121	04/27/2023	Helix Water District	04/12/1989	Bill Review Fee	5.60
245121	04/27/2023	El Toro Water District	05/31/2018	Bill Review Fee	8.50
245121	04/27/2023	El Toro Water District	05/31/2018	Bill Review Fee	5.98
245121	04/27/2023	Water Employee Services Authority	12/10/2018	Bill Review Fee	8.50
245121	04/27/2023	Water Employee Services Authority	12/10/2018	Bill Review Fee	4.77
245121	04/27/2023	Fallbrook Public Utility District	04/02/2023	Bill Review Fee	8.50
245121	04/27/2023	Fallbrook Public Utility District	04/02/2023	Bill Review Fee	3.52
245121	04/27/2023	North Coast County Water District	03/20/2023	Bill Review Fee	8.50
245121	04/27/2023	Western Canal Water District	03/24/2023	Bill Review Fee	8.50
245121	04/27/2023	Western Canal Water District	03/24/2023	Bill Review Fee	1.10
245121	04/27/2023	Western Canal Water District	03/24/2023	Bill Review Fee	8.50
245121	04/27/2023	Western Canal Water District	03/24/2023	Bill Review Fee	9.81
245122	04/27/2023	Mission Springs Water District	01/25/2023	Legal (Defense)	1,063.99
245123	04/27/2023	San Luis & Delta-Mendota Water Authority	02/10/2020	Legal (Defense)	152.44
245124	04/27/2023	Yorba Linda Water District	09/09/2019	Legal (Defense)	114.33
245125	04/27/2023	Palmdale Water District	01/27/2023	Legal (Defense)	342.99
245126	04/27/2023	Mission Springs Water District	08/21/2011	Legal (Defense)	133.39
245127	04/27/2023	South Coast Water District	02/10/2021	Legal (Defense)	266.77
245128	04/27/2023	Alameda County Water District	01/25/2021	PPD	580.00
245129	04/27/2023	Alameda County Water District	09/18/2022	TTD	3,079.42
245130	04/27/2023	Tahoe City Public Utility District	05/08/2020	PPD	580.00
245131	04/27/2023	Clearlake Oaks County Water District	12/11/2020	PPD	13,132.86
245132	04/27/2023	Mission Springs Water District	05/11/2021	Applicant attorney fee	22,500.00
245133	04/27/2023	Merced Irrigation District	10/29/2020	TTD	2,023.02

From 04/16/2023 to 04/30/2023		ACWA Joint Powers Insurance Claims Payment Detail	Sorted By Check Date		
<u>Check</u> <u>Number</u>	<u>Check</u> <u>Date</u>	District Name	<u>Claim</u> <u>Date</u>	Transaction Type	<u>Amount</u>
245134	04/27/2023	Clearlake Oaks County Water District	12/11/2020	Applicant attorney fee	12,849.38
245135	04/27/2023	El Dorado Irrigation District	02/09/2023	TTD	1,190.06
245136	04/27/2023	Pajaro/Sunny Mesa Community Services Dis	03/18/2023	TTD	452.76
245137	04/27/2023	Elsinore Valley Municipal Water District	10/06/2015	Diagnostics	315.60
245138	04/27/2023	Mission Springs Water District	01/25/2023	Deposition/Witness fees	1,020.00
245139	04/27/2023	Las Virgenes Municipal Water District	06/03/2022	PPD	580.00
245140	04/27/2023	Walnut Valley Water District	05/13/2021	PPD	580.00
245141	04/27/2023	San Luis Water District	05/01/2009	Medical, general	295.42
245142	04/27/2023	San Luis Water District	03/25/2019	Medical, general	302.82
245143	04/27/2023	San Luis Water District	01/11/2017	Medical, general	4,388.82
245144	04/27/2023	Mission Springs Water District	05/11/2021	C&R	7,297.50
245145	04/27/2023	Mission Springs Water District	05/11/2021	C&R/Future Medical	40,562.50
245146	04/27/2023	Mission Springs Water District	05/19/2021	C&R	28,306.07
245147	04/27/2023	Mission Springs Water District	05/19/2021	C&R/Future Medical	40,562.50
	04/30/2023	Mesa Water District	10/31/2012	Life pension	272.22
	04/30/2023	Ramona Municipal Water District	10/03/2017	PPD	580.00
	04/30/2023	Mesa Water District	07/30/2020	TTD	2,314.58
	04/30/2023	Otay Water District	03/15/2023	TTD	2,991.50
	04/30/2023	Las Virgenes Municipal Water District	04/10/2023	TTD	232.76